LynxInsure++ User's Guide

LynxInsure++ Release 4.0

DOC-0512-00

Product names mentioned in *LynxInsure*++ *User's Guide* are trademarks of their respective manufacturers and are used here only for identification purposes.

Copyright © 1993 - 2002 by ParaSoft Corporation. All rights reserved. Copyright © 1987 - 2002, LynuxWorks, Inc. All rights reserved.

Printed in the United States of America.

All rights reserved. No part of *LynxInsure++ User's Guide* may be reproduced, stored in a retrieval system, or transmitted, in any form or by any means, electronic, mechanical, photographic, magnetic, or otherwise, without the prior written permission of LynuxWorks, Inc.

LynuxWorks, Inc. makes no representations, express or implied, with respect to this documentation or the software it describes, including (with no limitation) any implied warranties of utility or fitness for any particular purpose; all such warranties are expressly disclaimed. Neither LynuxWorks, Inc., nor its distributors, nor its dealers shall be liable for any indirect, incidental, or consequential damages under any circumstances.

(The exclusion of implied warranties may not apply in all cases under some statutes, and thus the above exclusion may not apply. This warranty provides the purchaser with specific legal rights. There may be other purchaser rights which vary from state to state within the United States of America.)

Table of Contents

LynxInsure++ User's Guide

Introduction	••	•	••	•	.1
Conventions used in this manual, 2					
If you get stuck, 3					
Insight		•		•	.5
Memory corruption, 5					
Pointer abuse, 8					
Memory leaks, 10					
Should memory leaks be fixed?, 13					
Finding all memory leaks, 14					
Dynamic memory manipulation, 15					
Strings, 17					
Uninitialized memory, 17					
Uninitialized memory detection options, 19					
Unused variables, 19					
Data representation problems, 20					
Incompatible variable declarations, 21					
I/O statements, 21					
Mismatched arguments, 23					
C++ compile time warnings, 25					
Invalid parameters in system calls, 26					
Unexpected errors in system calls, 26					
Achieving Total Quality Software, 27					

Default behavior, 29 The report file, 30 Customizing the output format, 32 Displaying process information, 33 Displaying the time at which the error occurred, 33 Displaying repeated errors, 34 Limiting the number of errors, 35 Changing stack traces, 35 Searching for source code, 36 Suppressing error messages, 37 Suppressing error messages by context, 38 Suppressing C++ warning messages, 40 Suppressing other warning messages, 40 Enabling error messages, 40 Opaque pointers, 41 "Stretchy" arrays, 41 Report summaries, 43 The "bugs" summary, 44 The "leak" summaries, 46 Sorting "leak" summaries with LeakTool, 48 The "coverage" summary, 51

Code Insertions	
-----------------	--

Debugging the hard way, 85 An easier solution, 86 An example, 86 Using the interface, 88 Conclusions, 89

What are interfaces for?, 91 A C example, 92 A C++ example, 94 The basic principles of interfaces, 96 Interface creation strategy, 96 Trivial interfaces - function prototypes, 98 Using iiwhich to find an interface, 98 Writing simple interfaces, 100 Using interfaces, 101 Ordering of interfaces, 102 Working on multiple platforms or with multiple compilers, 103 Common interface functions, 104 Checking for errors in system calls, 105 Using *Insight* in production code, 106 Advanced interfaces: complex data types, 107 Interface esoterica, 109 Callbacks, 110 Using iic callback, 112 Using iic_body, 113 Which to use: iic callback or iic body?, 114 Conclusions, 115

LynxInsure++ Reference Guide

Configuration Files
Format, 120
Working on multiple platforms or with multiple compilers, 120
Option values, 121
Filenames, 122
Options at runtime and compile time, 124
Using -Zop and -Zoi, 125
Compiled-in options, 125
Options used by Insight, 126
Options used by Insra, 153
Memory Overflow
Overflow diagrams, 155
Error Codes
Programming Insight
Control routines, 356
Memory block description routines, 356

Interface Funct	ions	•	•	•	•	•	•	•	•	•	•	•	•	•	•	•	•	•	•	•	•	•	•	359
Manual Pages	•••	•	•	•	•	•	•	•	•	•	•	•	•	•	•	•	•	•	•	•	•	•	•	365
Index		•	•						•	•	•	•	•			•	•	•	•	•	•	•	•	405

List of Figures

Figure 1.	"Hello world" with bug 6
Figure 2.	Insight's messages from the "Hello world" program 7
Figure 3.	"Hello world" with dynamic memory allocation 9
Figure 4.	Pointer assignments before the memory leak
Figure 5.	Pointer assignments after the memory leak
Figure 6.	Sample "bugs" report summary
Figure 7.	Sample "leaks" report summary
Figure 8.	Sample "leaks" report summary before <i>LeakTool</i> 49
Figure 9.	Sample "leaks" report summary after <i>LeakTool</i> 50
Figure 1.	Initial <i>Insra</i> display
Figure 2.	Sample Insra display with messages
Figure 3.	Sample Insra display with summary report selected 61
Figure 4.	Sample <i>Insra</i> display with editor window
Figure 5.	Strategy for creating interfaces
Figure 6.	Insight interfaces for malloc and memcpy 99
Figure 7.	Sample output from a WRITE_OVERFLOW error

List of Figures

Part I

LynxInsure++ User's Guide

Introduction

LynxInsure++ is version 4 of the popular and powerful runtime debugging tool formerly known as *Insight*. There are some major changes and powerful new features which we will describe in this *LynxInsure++ User's Guide*, but the ease of use you have come to expect from *Insight* remains in version 4.

A useful new tool has been created that builds on improvements introduced in version 4 of *LynxInsure++*. *LeakTool* sorts and filters memory leak summary reports, which makes detecting and fixing memory leaks after merely relinking your program with *Insight* much easier. This processing can be done on summary reports saved from *Insra* or generated directly by *Insight*. Of course, you will still get much more comprehensive checking by compiling as much of your code as possible with *Insight*, but this new ability allows better quick checks for new leaks without a complete rebuild after new code has been added to your project. *LeakTool* can also convert report files between the text format used by *Insight* and the binary format used by *Insra*. Another change is automatic detection of "stretchy" arrays. As always, the new version is faster and detects more errors than the last. No other tool can check your code as thoroughly as *Insight*.

If you haven't already read the *Getting Started* manual, we suggest starting there. If you are interested in a specific subject, you may want to consult the index located at the end of this volume.

Introduction

Conventions used in this manual

Different typefaces and other symbols will be used in this text to denote various types of information.

Text which appears in this typeface is used to denote source code or the names of functions, subroutines or variables. It is also used to show commands that you should type at the keyboard.



Offset paragraphs which carry the "dangerous bend" sign are particularly important and should be understood before continuing further.

This symbol in the margin indicates a section specific to C++ users.

This symbol in the margin indicates a section specific to TCA users.



If you get stuck

If you have problems using *LynxInsure*++, please consult the comprehensive FAQ shipped with your distribution (FAQ.txt) first. If your problem is not discussed in this document, please follow the procedure below in contacting technical support.

- Check the manual.
- Attempt to isolate a suspected bug to a trivial example. A good method is to remove half of the code and try compiling again, repeating the process until the problem is isolated to ten or twenty lines. Often this procedure can suggest a fix or work-around.
- If the problem is not urgent, report it by e-mail or fax to LynuxWorks Technical Support.In the United States, direct e-mail to support@lnxw.com or fax to (408) 979-3945. In Europe, direct e-mail to tech_europe@lnxw.com or fax to (+33) 1 30 85 06 06.
- If the problem is urgent, call LynuxWorks Technical Support Monday–Friday (holidays excluded). In the United States, call (408) 979-3940 between 8:00 AM and 5:00 PM Pacific Time. In Europe, call (+33) 1 30 85 06 00 between 9:00 AM and 6:00 PM Central European Time.
- Before calling LynuxWorks Technical Support, know your *LynxInsure++* version. You can easily find it by typing insight with no arguments.
- If you call, please use a phone near your computer. The support technician may need you to try things while you are on the phone.
- Be prepared to recreate your problem.
- Please be patient.

Thank you for selecting *LynxInsure++*. Good luck on your journey towards Total Quality Software.

Introduction

Insight

As shown in the *Getting Started* manual, using *Insight* is essentially trivial. You simply recompile your program using the special insight command instead of your normal compiler. Running the program normally will then generate a report whenever an error is detected that usually contains enough detail to track down and correct the problem.

What does this give you?

Obviously, the most important advantage of *Insight* is the fact that it automatically detects errors that might otherwise go unnoticed in normal testing. Subtle memory corruption errors and dynamic memory problems often don't crash the program or cause it to give incorrect answers until the program is shipped to customers and they run it on *their* test cases. Then the problems start.

Even if *Insight* doesn't find any problems in your programs, running it gives you the confidence and "peace of mind" that your program doesn't contain any errors.

Of course, *Insight* can't possibly check everything that your program does. However, its checking is extensive and covers every class of programming error. The following sections discuss the types of errors that *Insight* will detect.

Memory corruption

This is one of the most unpleasant errors that can occur, especially if it is well disguised. As an example of what can happen, consider the program shown in Figure 1, which concatenates the arguments given on the command line and prints the resulting string.

If you compile and run this program with your normal compiler, you'll probably see nothing interesting, e.g.,

```
$ gcc -o hello hello.c
$ hello
You entered: hello
```

```
/*
 * File: hello.c
 * /
#include <string.h>
main(argc, argv)
    int argc;
    char *argv[];
{
    int i;
    char str[16];
    str[0] = \ \ 0';
    for(i=0; i<argc; i++) {</pre>
   strcat(str, argv[i]);
   if(i < (argc-1)) strcat(str, " ");</pre>
    }
    printf("You entered: %s\n", str);
    return (0);
}
```

Figure 1. "Hello world" with bug

\$ hello world You entered: hello world \$ hello cruel world You entered: hello cruel world

If this were the extent of your test procedures, you would probably conclude that this program works correctly, despite the fact that it has a very serious memory corruption bug.

If you compile with *Insight*, the command "hello cruel world" generates the errors shown in Figure 2, because the string that is being concatenated becomes longer than the 16 characters allocated in the declaration at line 11.

```
insight -g -o hello hello.c
hello cruel world
```

```
[hello.c:15] **WRITE_OVERFLOW**
          strcat(str, argv[i]);
>>
 Writing overflows memory: <argument 1>
         16
                                 2
         wwwwwwwwwwwwwwwwwwwwwwwwww
  Writing (w) : 0x7ffffd90 thru 0x7ffffda1
    (18 bytes)
  To block (b) : 0x7ffffd90 thru 0x7ffffd9f
   (16 bytes)
        str, declared at hello.c, 11
 Stack trace where the error occurred:
        main() hello.c, 15
**Memory corrupted. Program may crash!!**
[hello.c:18] **READ_OVERFLOW**
      printf("You entered: %s\n", str);
>>
 String is not null terminated within range: str
 Reading : 0x7ffffd90
 From block: 0x7ffffd90 thru 0x7ffffd9f (16 bytes)
            str, declared at hello.c, 11
 Stack trace where the error occurred:
          main() hello.c, 18
```

Figure 2. Insight's messages from the "Hello world" program

Insight finds all problems related to overwriting memory or reading past the legal bounds of an object, regardless of whether it is allocated statically (i.e., a global variable), locally on the stack, dynamically (with malloc), or even as a shared memory block.

It also detects the case in which a pointer crosses from one block of memory into another and starts to overwrite memory there, even if the memory blocks are adjacent.

Pointer abuse

Problems with pointers are among the most difficult encountered by C programmers. *Insight* detects pointer related problems in the following categories

- Operations on NULL pointers.
- Operations on uninitialized pointers.
- Operations on pointers that don't actually point to valid data.
- Operations which try to compare or otherwise relate pointers that don't point at the same data object.
- Function calls through function pointers that don't actually point to functions.

Figure 3 shows the code for a second attempt at the "Hello world" program that uses dynamic memory allocation.

The basic idea of this program is that we keep track of the current string size in the variable length. As each new argument is processed, we add its length to the length variable and allocate a block of memory of the new size. Notice that the code is careful to include the final NULL character when computing the string length (line 17) and also the space between strings (line 27). Both of these would be easy mistakes to make. It's an interesting exercise to see how quickly *lnsight* would find such an error.

The code in lines 22-27 either copies the argument to the buffer or appends it depending on whether or not this is the first pass round the loop. Finally in line 27 we point at the new, longer string by assigning the pointer string to the variable string_so_far.

```
1: /*
2: * File: hello2.c
3:
   */
4: #include <stdlib.h>
5: #include <string.h>
6:
7: main(argc, argv)
8:
       int argc;
9:
       char *argv[];
10: {
11:
        char *string, *string_so_far;
12:
        int i, length;
13:
14:
        length = 0; /* Include last NULL */
15:
16:
        for(i=0; i<argc; i++) {</pre>
17:
              length += strlen(argv[i])+2;
18:
              string = malloc(length);
19: /*
20:
     * Copy the string built so far.
21:
     */
22:
              if(string_so_far != (char *)0)
23:
                  strcpy(string, string_so_far);
24:
              else *string = \ 0';
25:
              strcat(string, argv[i]);
26:
27:
              if(i < argc-1) strcat(string, " ");</pre>
28:
            string_so_far = string;
29:
        }
30:
        printf("You entered: %s\n", string);
31:
        return (0);
32: }
33:
```

Figure 3. "Hello world" with dynamic memory allocation

If you compile and run this program under *Insight*, you'll see an "uninitialized pointer" error at line 22 and 23 because the first time through the argument loop the variable string_so_far hasn't been set to anything!

Memory leaks

A "memory leak" occurs when a piece of dynamically allocated memory cannot be freed because the program no longer contains any pointers that point to the block. A simple example of this behavior can be seen by running the (corrected) "Hello world" program with the arguments

```
hello3 this is a test
```

Note that the source code for the hello3.c program is located in /usr/tools/lynxinsure++/examples/c/hello3.c.

If we examine the state of the program at line 28, just before executing the call to malloc for the second time, we observe:

- The variable string_so_far points to the string "hello" which it was assigned as a result of the previous loop iteration.
- The variable string points to the extended string "hello this" which was assigned on this loop iteration.

These assignments are shown schematically in Figure 4 - both variables point to blocks of dynamically allocated memory.

The next statement

```
string_so_far = string;
```

Insight

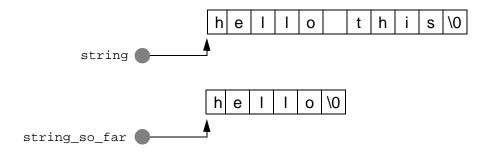


Figure 4. Pointer assignments before the memory leak

will make both variables point to the longer memory block as shown in Figure 4

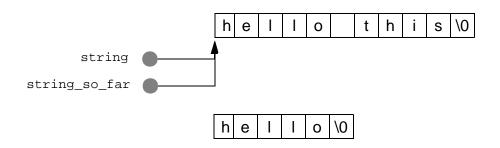


Figure 5. Pointer assignments after the memory leak

Once this has happened, however, there is no remaining pointer that points to the shorter block. Even if you wanted to, there is no way that the memory that was previously pointed to by string_so_far can be reclaimed - it is permanently allocated. This is known as a "memory leak", and is diagnosed by *lnsight* as follows.

This example is called LEAK_ASSIGN by *Insight* since it is caused when a pointer is re-assigned. Other types that *Insight* detects include:

LEAK_FREE	Occurs when you free a block of memory that contains pointers to other memory blocks. If there are no other pointers that point to these secondary blocks then they are permanently lost and will be reported by <i>Insight</i> .
LEAK_RETURN	Occurs when a function returns a pointer to an allocated block of memory, but the returned value is ignored in the calling routine.
LEAK_SCOPE	Occurs when a function contains a local variable that points to a block of memory, but the function returns without saving the pointer in a global variable or passing it back to its caller.

Notice that *Insight* indicates the exact source line on which the problem occurs, which is a key issue in finding and fixing memory leaks. This is an extremely important feature, because it's easy to introduce subtle memory leaks into your applications, but very hard to find them all. Using *Insight*, you can instantly pinpoint the line of source code which caused the leak.

Should memory leaks be fixed?

Whether or not this is a serious problem depends on your application. To get more information on the seriousness of the problem, make a file called .insight in your current directory and add to it the line¹

```
summarize leaks
```

Now when you run the program again, you will see the same output as before, followed by a summary of all the memory leaks in your code.

This shows that even this short program lost five different chunks of memory. The total of 69 bytes isn't very large and you might well ignore it in a program this size. If, however, this was a routine in a larger program, it would be a serious problem, because every time the routine is called it allocates blocks of memory and loses some. As a result the program gradually consumes more and more

^{1.} If you already have a file called .insight in your directory, simply add this line to it.

memory and will finally crash when the memory space on the host machine is exhausted.

This type of bug can be extremely hard to detect, because it might take literally days to show up. It is exactly the type of bug that survives all your in-house testing and only shows up when you ship a product to a customer who needs to use it for some enormous processing task!



You may be wondering why *Insight* only prints one error message although the summary indicates that 5 memory leaks occurred. This is because *Insight* normally shows only the first error of any given type at each particular source line. If you wish, you can change this behavior as described in "Insight Reports" on page 29.



You can obtain additional information about each individual memory leak with the .insight option "summarize detailed_leaks".

Finding all memory leaks

For an even higher level of checking, we suggest the following algorithm for removing all memory leaks from your code. This process is unique - no other tool can do this. If you complete the following steps, we guarantee there will not be any memory leaks left in your code.

- 1. Compile your program normally, but link with insight -Zuse and run the program with *lnuse* (see "Using Inuse" in the *lnuse* manual). If you see an increase in the heap size as you run the program, you are leaking memory.
- 2. Compile all source code, but not libraries, with *Insight*. Clean all leaks that are detected by *Insight*.
- 3. Compile everything that makes up your application with *Insight* source code and libraries. Clean any leaks

detected by *Insight*. If you do not have source for any of the libraries, skip this step and proceed to Step 4.

- 4. Repeat Step 1. If memory is increasing, add summarize detailed_leaks to your .insight file and run your *lnsight*ed program again. Any outstanding memory reference shown is a potential leak.
- 5. You must now examine each outstanding memory reference to determine whether or not it is a leak. If the pointer is passed into a library function, it may be saved. If this is the case, it is not a leak. Once every outstanding memory reference is understood, and those that are leaks are cleared, the program is free of memory leaks.

Dynamic memory manipulation

Using dynamically allocated memory properly is another tricky issue. In many cases programs continue running well after a programming error causes serious memory corruption - sometimes they don't crash at all.

One common mistake is to try to reuse a pointer after it has already been freed.

As an example we could modify the "Hello world" program to de-allocate memory blocks before allocating the larger ones. Consider the following piece of code which does just that:

```
22: if(string_so_far != (char *)0) {
23: free(string_so_far);
24: strcpy(string, string_so_far);
25: }
26: else *string = '\0';
```

If you run this code through *Insight*, you'll get another error message about a "dangling pointer" at line 24. The term "dangling pointer" is used to mean a pointer that doesn't point at a valid memory block anymore. In this case the block

is freed at line 23 and then used in the following line! The final example of this program (hello5.c) fixes this problem by moving the free to after the strcpy.

This is another common problem that often goes unnoticed, because many machines and compilers allow this particular behavior.

In addition to this error Insight, also detects the following

- Reading from or writing to "dangling pointers".
- Passing "dangling pointers" as arguments to functions or returning them from functions.
- Freeing the same memory block multiple Times New Roman.
- Attempting to free statically allocated memory.
- Freeing stack memory (local variables).
- Passing a pointer to free that doesn't point to the beginning of a memory block.
- Calls to free with NULL or uninitialized pointers.
- Passing non-sensical arguments or arguments of the wrong data type to malloc, calloc, realloc or free.

Another way that *lnsight* can help you track down dynamic memory problems is through the RETURN_FAILURE error code. Normally, *lnsight* will not issue an error if malloc, for example, returns a NULL pointer because it is out of memory. This behavior is the default, because it is assumed that the user program is already checking for, and handling, this case.

If your program appears to be failing due to an unchecked return code, you can enable the RETURN_FAILURE error message class (See page 300). *Insight* will then print a message whenever any system call fails.

Strings

The standard C library string handling functions are a rich source of potential errors, since they do very little checking on the bounds of the objects being manipulated.

Insight detects problems such as overwriting the end of a buffer as described in "Memory corruption" on page 5. Another common problem is caused by trying to work with strings that are not null-terminated, as in the following example.

```
1: main()
2: {
3: char b[10], *a = "This is a test";
4:
5: strncpy(b, a, sizeof(b));
6: printf("%s\n", b);
7: }
```

This program attempts to copy the string "This is a test" into a buffer which is only 10 characters long. Although it uses strncpy to avoid overwriting its buffer, the resulting copy doesn't have a NULL on the end. *Insight* detects this problem in line 6 when the call to printf tries to print the string.

Uninitialized memory

A particularly unpleasant problem to track down occurs when your program makes use of an uninitialized variable. These problems are often intermittent and can be particularly difficult to find using conventional means, since any alteration in the operation of the program may result in different behavior. It is not unusual for this type of bug to show up and then immediately disappear whenever you do something to try to trace it.

Insight performs checking for uninitialized data in two sub-categories

Normally, *Insight* doesn't complain when you assign a variable using an uninitialized value, since many applications do this

without error. In many cases the value is changed to something correct before being used, or may never be used at all.

read *Insight* generates an error report whenever you use an uninitialized variable in a context which cannot be correct, such as an expression evaluation.

To clarify the difference between these categories consider the following code

```
1:
      main()
2:
      {
3:
           int *a;
4:
           struct {
5:
                int val1, val2;
6:
           } s;
7:
8:
           a = (int *)malloc(10*sizeof(int));
           s.val1 = 123;
9:
10:
           s.val2 = a[0];
11:
           printf("Product is %d\n",
12:
                           s.val1*s.val2);
13:
      }
```

At line 10 the value of a[0] is assigned to one of the structure elements. This is an error of type READ_UNINIT_MEM(copy), because the program is actually not in error if the value of s.val2 is never used.¹ Since this category is suppressed by default, you will not get an error message at this line.

However, in lines 11-12, the value of s.val2 is used to print a value which is most definitely invalid, since its value was never assigned. *Insight* detects this error in the READ_UNINIT_MEM(read) category. This category is enabled by default, so a message will be displayed.

The detection of uninitialized memory is, therefore, a two stage process. *Insight* usually displays the "read" sub-category errors, which you can either correct by

^{1.} Of course, you might want to remove the statement altogether if it's never used!

inspection of the code or track further by enabling the "copy" sub-category and tracking back through the assignments.

Uninitialized memory detection options

Insight normally tracks only uninitialized pointers, as this is somewhat quicker than checking all uninitialized memory. If you wish to track all uninitialized memory accesses, you can set the following .insight option

checking_uninit on

When you enable full checking, *Insight* detects uninitialized memory references using a full flow-analysis of your application's source code (and can often detect problems at compile time). This is the most comprehensive form of error detection, but obviously involves some overhead during compilation.

Ignoring this option does not, however, completely disable uninitialized variable checking. No errors will be reported in the READ_UNINIT_MEM class, but *Insight* will still check for uninitialized pointer variables and report these errors in the READ_UNINIT_PTR error category.



If checking_uninit is enabled, uninitialized pointer errors will be reported in the READ_UNINIT_MEM category, not READ_UNINIT_PTR.

Unused variables

Insight can also detect variables which have no effect on the behavior of your application, either because they are never used, or because they are assigned

values which are never used. In most cases these are not serious errors, since the offending statements can simply be removed, and so they are suppressed by default.

Occasionally, however, an unused variable may be a symptom of a logical program error, so you may wish to enable this checking periodically. See "Unused variables" on page 305 for more details.

Data representation problems

A lot of programs make either explicit or implicit assumptions about the various data types on which they operate. A common assumption made on workstations is that pointers and integers have the same number of bytes. While some of these problems can be detected during compilation, some codes go to great lengths to hide operations with typecasts such as

```
char *p;
int ip;
ip = (int)p;
```

On many systems this type of operation would be valid and would cause no problems. When such code is ported to alternative architectures, however, problems can arise. The code shown above would fail, for example, when executed on a PC (16-bit integer, 32-bit pointer) or a 64-bit architecture such as the DEC Alpha (32-bit integer, 64-bit pointer).

In cases where such an operation loses information, *Insight* will report an error. On machines for which the data types have the same number of bits (or more), no error is reported.

Incompatible variable declarations

Insight detects inconsistent declarations of variables between source files.

A common problem is caused when an object is declared as an array in one file, e.g.,

```
int myblock[128];
```

but as a pointer in another

extern int *myblock;

Insight also reports differences in size, so that an array declared as one size in one file and another in a second will be detected.

I/O statements

The printf and scanf family of functions are easy places to make mistakes which show up either as bugs or portability problems.

Consider, for example, the code

```
foo()
{
     double f;
     scanf("%f", &f);
}
```

This code will not crash, but the value read into the variable f will not be correct, since its data type (double) doesn't match the format specified in the call to scanf (float). As a result, incorrect data will be transferred to the program.

In a similar way

```
foo()
{
    float f;
        scanf("%lf", &f);
}
```

corrupts memory, since too much data will be written over the supplied variable. This error can be very difficult to detect.

Insight detects both of these bugs.

A more subtle issue arises when data types used in I/O statements match "accidentally". The code

```
foo()
{
    long l = 123;
    printf("l = %d\n", l);
}
```

functions correctly on machines where types int and long have the same number of bits, but fails otherwise. *Insight* detects this error, but classifies it differently from the previous cases. You can choose to ignore this type of problem while still seeing the previous bugs. (See "BAD_FORMAT" on page 173 for details.)

In addition to checking printf and scanf arguments, *Insight* also detects errors in other I/O statements. The code

```
foo(line)
            char line[80];
{
            gets(line);
}
```

works as long as the input supplied by the user is shorter than 80 characters, but fails on longer input. *Insight* checks for this case and reports an error if necessary.



This case is somewhat tricky, since *Insight* can only check for an overflow after the data has been read. In extreme cases the act of reading the data will crash the program before *Insight* gets the chance to report it.

Mismatched arguments

Calling functions with incorrect arguments is a common problem in many programs, and can often go unnoticed.

Insight detects the error in the following program

in which the argument passed to the function foo in main is an integer rather than a floating point number.



Converting this program to ANSI style (e.g., with a function prototype for foo) makes it correct since the argument passed in main will be automatically converted to double. *Insight* doesn't report an error in this case.

Insight detects several different categories of errors, which you can enable or suppress separately depending on which types of bugs you consider important.

Sign errors	Arguments agree in type but one is signed and the other unsigned, e.g., int vs. unsigned int.				
Compatible types The arguments are different data types which happen to occupy the same amount of memory on the curren machine, e.g. int vs. long if both are thirty-two bi While this error may not cause problems on your current machine, it is a portability problem.					
Incompatible types	Similar to the example above - data types are fundamentally different or require different amounts of memory. int vs. long would appear in this category on machines where they require different numbers of bits.				
Alias errors	If you use typedef to define new names for data types, <i>Insight</i> generates an error when you use them inconsistently. Consider, for example, the following function which computes the area of a region based on its width and depth.				
typedef floa typedef floa typedef floa	at DEPTH;				
WIDTH DEPTH {	e_width(width, depth) width; depth; n (AREA)(width*depth);				

If you invoke this function and pass it arguments of type float rather than the typedef types, *Insight* will generate a special type of error. This can be useful if you wish to enforce strict coding practices on variable types.

By default, the "alias" and "signed" and "compatible" error classes are disabled and you will not see error messages relating to them. You can specifically enable them as described on "Mismatch in argument type" on page 183.

C++ compile time warnings



During compilation, *Insight*'s parser detects a number of C++-specific problems and prints warning messages. These messages are coded by the chapter, section, and paragraphs pertaining to that warning in the draft ANSI standard. Therefore, if you are uncertain what a particular warning message means or would like additional information, you can consult the standard for an explanation.

As an example, the following code,

when processed by *Insight*, will produce the following warning:

```
insight -c foo.cc
[foo.cc:5] Warning:13-2: wrong arguments passed
to function 'foo'
>> foo(iptr);
| declared at: [foo.cc:1]
| expected args: (char *)
| passed args: (void *)
```

Invalid parameters in system calls

Interfacing to library software is often tricky, because passing an incorrect argument to a routine may cause it to fail in an unpredictable manner.Debugging such problems is much harder than correcting your own code, since you typically have much less information about how the library routine should work.

Insight has built-in knowledge of a large number of system calls and checks the arguments you pass to ensure correct data type and, if appropriate, correct range.

For example, the code

would generate an error since the last argument passed to the fseek function is outside the legal range.

Unexpected errors in system calls

Checking the return codes from system calls and dealing correctly with all the error cases that can arise is a very difficult task. It is a very rare program that deals with all possible cases correctly.

An unfortunate consequence of this is that programs can fail unexpectedly after they have been shipped to customers because some system call fails in a way that had not been anticipated. The consequences of this can range from a nasty "core dump" to a system that performs erratically at the customer location.

Insight has a special error class, RETURN_FAILURE, that can be used to detect these problems. All the system calls known to *Insight* contain special error checking code that detects failures. Normally these errors are suppressed, since it

is assumed that the application is handling them itself, but they can be enabled at runtime by adding the line

unsuppress RETURN_FAILURE

to a .insight file. Any system call that returns an error code will then print a message indicating the name of the routine, the arguments supplied, and the reason for the error.

This capability detects *any* error in *any* system call. Among the potential benefits are automatic detection of errors in the following situations

- malloc runs out of memory.
- Files that don't exist.
- Incorrectly set permission flags.
- Incorrect use of I/O routines.
- Exceeding the limit on open files.
- Inter-process communication and shared memory errors.
- Unexpected "interrupted system call" errors.

and many others.

Achieving Total Quality Software

The previous sections described the various types of problems detected by *Insight*. As you can see, a very large number of problems can be detected as simply as recompiling your program and running it under *Insight*. Hopefully, this will eliminate many bugs that you might otherwise ship to your customers.

It would be naive, however, to expect that *Insight* will remove all of the bugs in your code. Some will still make it through all the testing steps. Luckily, *Insight* can still help even after you've shipped your product.

An important way that *Insight* can help you reach the Total Quality Software goal is to ship two versions of your product to your customers:

- The normal version, compiled without *Insight*
- A version built with *Insight*

This second version can be used *at the customer site* to help track down problems. This will dramatically improve the efficiency of your support staff at finding bugs in the released software.

Insight Reports

The error reports that have already been shown indicate that *Insight* provides a great deal of information about the problems encountered in your programs. It also provides many ways of customizing the presentation of this information to suit your needs.

Default behavior

By default, *Insight* adopts the following error reporting strategy:

- Error messages are "coded" by a single word shown in uppercase, such as HEAP_CORRUPT, READ_OVERFLOW, LEAK_SCOPE, etc.
- Messages about error conditions are displayed unless they have been suppressed by default or in a site specific configuration file. (See "Error Codes" on page 157 for a list.)
- Only the first occurrence of a particular (unsuppressed) error at any given source line is shown. (See "Report summaries" on page 43 for ways to change this behavior.)
- Error messages are displayed on output stream stderr (To change this, see "The report file" on page 30).
- Each error shows a stack trace of the previous routines, displayed all the way back to your main program.

The report file

Normally, error reports are displayed on the UNIX stderr I/O stream. Users interested in sending output to *Insra* should consult the *Insra* section of this manual, which begins on page 55. If you wish to capture both your program's output and the *Insight* reports to a file, you can use the normal shell redirection method. An alternative is to have *Insight* redirect only its output directly by adding an option similar to

insure++.report_file bugs.dat

to your .psrc file. This tells *lnsight* to write its reports to the file bugs.dat, while allowing your program's output to display as it normally would. Whenever this option is in effect you will see a "report banner" similar to

** Insight messages will be written to bugs.dat **

on your terminal when your program starts to remind you that error messages are being redirected. To suppress the display of this banner add the option

insure++.report_banner off

to your .psrc file.

Normally the report file is overwritten each time your program executes, but you can force messages to be appended to an existing file with the command

insure++.report_overwrite off

If you wish to keep track of the reports from multiple runs of your code, an alternative is to have *lnsight* automatically generate filenames for you based on a template that you provide. This takes the form of a string of characters with tokens such as "%d", "%p", or "%V" embedded in it. Each of these is expanded to indicate a certain property of your program as indicated in the table on page 122.

Thus, for example, the option

insure++.report_file %v-errs.%D

when executed with a program called foo at 10:30 a.m. on the 21st of March 1997, might generate a report file with the name

foo-errs.970321103032

(The last two digits are the seconds after 10:30 on which execution began.)



Note that programs which fork will automatically have a "-%n" added to their format strings unless a %n or %p token is explicitly added to the format string by the user. This ensures that output from different processes will always end up in different report files.

You can also include environment variables in these filenames so that

\$HOME/reports/%v-errs.%D

generates the same filename as the previous example, but also ensures that the output is placed in the reports sub-directory of the user's HOME.

This method is very useful for keeping track of program runs during development to see how things are progressing as time goes on.

Customizing the output format

By default, *Insight* displays a particular banner for each error report, which contains the filename and line number containing the error, and the error category found, e.g.,

[foo.c:10] **READ_UNINIT_MEM(copy)**

If you wish, you can modify this format to suit either your aesthetic tastes or for some other purpose, such as enabling the editor in your integrated environment to search for the correct file and line number for each error.

Customization of this output is achieved by setting the error_format option in your .psrc file to a string of characters containing embedded tokens which represent the various pieces of information that you might wish to see. (A complete list is shown on page 133.)

For example, the command

insure++.error_format "\"%f\", line %l: %c"

would generate errors in the format

"foo.c", line 8: READ_UNINIT_MEM(copy)

which is a form recognized by editors such as GNU emacs.



Notice how the embedded double quote characters required backslashes to prevent them being interpreted as the end of the format string.

A multi-line format can also be generated with a command such as

insure++.error_format "%f, line %l\n\t%c"

which might generate

Displaying process information

When using *Insight* with programs that run on remote machines (e.g., in client-server mode) or which fork into multiple processes, you might wish to display additional process-related information in your error reports.

For example, adding the option

```
insure++.error_format \
    "%f, line %l: \n\tprocess %p@%h: %c"
```

to your .psrc file would generate errors in the form

```
foo.c, line 8:
    process 1184@gobi: READ_UNINIT_MEM(copy)
```

which contains the name of the machine on which the process is running and its process ID.

Displaying the time at which the error occurred

Especially when using *Insight* with applications that run for a long period, it is often convenient to know exactly when various errors occurred. You can extend the error reports generated by *Insight* in this fashion by adding the '%d' and/or

'%t' characters to the error report format as specified in your .psrc file. For example, the format

```
insure++.error_format "%f:%l, %d %t <%c>"
```

generates error reports in the form

foo.c:8, 9-Jan-97 14:24:03 <READ_NULL>

Displaying repeated errors

The default configuration suppresses all but the first error of any given kind at a source line. You can display more errors by modifying the parameter report_limit in the .psrc file in either your working or HOME directory.

For example, adding the line

```
insure++.report_limit 5
```

to your .psrc file will show the first five errors of each type at each source line.

Setting the value to zero suppresses any messages except those shown in summaries. (See "Report summaries" on page 43.)

Setting the report_limit value to -1 shows all errors as they occur.

Note that not all information is lost by showing only the first (or first few) errors at any source line. If you enable the report summary (See page 44) you will see the total number of each error at each source line.

Limiting the number of errors

If your program is generating too many errors for convenient analysis, you can arrange for it to exit (with a non-zero exit code) after displaying a certain number of errors by adding the line

```
insure++.exit_on_error number
```

to your .psrc file and re-running the program. After the indicated number of errors, the program will exit. If number is less than or equal to zero, all errors are displayed.

Changing stack traces

There are two potential modifications you can make to alter the appearance of the stack tracing information presented by *Insight* to indicate the location of an error.

By default, *Insight* will read your program's symbol table at start-up time to get enough information to generate stack traces. To get file and line information, you will need to compile your programs with debugging information turned on (typically via the -g switch). If this is a problem, *Insight* can generate its own stack traces for files compiled with *Insight*. You can select this mode by adding the options

```
insure++.symbol_table off
insure++.stack_internal on
```

to your .psrc file. The stack_internal option will take effect after you recompile your program (see page 139), while the symbol_table option can be toggled at runtime (see page 150). In this case, the stack trace will display

** routines not compiled with insight **

in place of the stack trace for routines which were not compiled with *Insight*. This will also make your program run faster, particularly at start-up, since the symbol table will not be read.

If your program has routines which are deeply nested, you may see very long stack traces. You can reduce the amount of stack tracing information made available by adding an option like

```
insure++.stack_limit 4
```

to your .psrc file. If you run your program again, you will see at $most^1$ the last four levels of the stack trace with each error.

The value "0" is valid and effectively disables tracing.

The value "-1" is the default and indicates that the full stack trace should be displayed, regardless of length.

Stack traces are also presented to show the function calling sequence when blocks of dynamically allocated memory were allocated and freed. In a manner similar to the stack_limit option, the malloc_trace and free_trace options control how extensive these stack traces are.

Searching for source code

Normally, *Insight* remembers the directory in which each source file was compiled and looks there when trying to display lines of source code in error messages. Occasionally your source code will no longer exist in this directory, possibly because of some sophisticated "build" or "make" process.

^{1.} It is "at most" because some of the lower levels of the trace may be hidden internally by *Insight* and not displayed by default. These levels are still counted for the report_limit option.

You can give *Insight* an alternative list of directories to search for source code by adding a line such as

insure++.source_path .:\$HOME/src:/usr/local/src

to the .psrc file in your current working or HOME directories.

The list may contain any number of directories separated by either spaces or colons (:).



Insight's error messages normally indicate the line of source code responsible for a problem on the second line of an error report, after the ">>" mark. If this line is missing from the report, it means that the source code could not be found at runtime.

Suppressing error messages

The previous sections discussed issues which can affect the appearance of particular error messages. Another alternative is to completely suppress error messages of a given type which you either cannot, or have no wish to, correct.

The simplest way of achieving this is to add lines similar to

insure++.suppress EXPR_NULL, PARM_DANGLING

to your .psrc file and re-run the program. No suppressed error messages will be displayed, although they will still be counted and displayed in the report summary. (See page 44.)

In this context, certain wild-cards can be applied so that, for instance, you can suppress all memory leak messages with the command

```
insure++.suppress LEAK_*
```

You can suppress all errors with the command

insure++.suppress *

which has the effect of only creating an error summary. If the error code has sub-categories, you can disable them explicitly by listing the sub-category codes in parentheses after the name, e.g.,

```
insure++.suppress BAD_FORMAT(sign, compatible)
```

Alternatively,

insure++.suppress BAD_FORMAT

suppresses all sub-categories of the specified error class.

Suppressing error messages by context

The commands described in the previous section either suppress or enable errors in a given category regardless of where in your program the error occurs. This syntax can be extended to specifying particular routines which must appear in the function call stack at the time of the error for it to be enabled or suppressed.

For example, the command

insure++.suppress READ_NULL { sub* * }

suppresses messages of the given category which occur in any routine whose name begins with the characters "sub".

The interpretation of this syntax is as follows:

- The stack context is enclosed by a pair of braces.
- Routine names can either appear in full or can contain the '*' or '?' wildcard characters. The former matches any string, while the latter matches any single character.
- An entry consisting of a single '*' character matches any number of functions, with any names.
- Entries in the stack context are read from left to right with the leftmost entries appearing lowest (or most recently) in the call stack.

With these rules in mind, the previous entry is read as

- The lowest function in the stack trace (i.e., the function generating the error message) must have a name that begins with "sub" followed by any number of other characters.
- Any number of functions of any name may appear higher in the function call stack

A rather drastic, but common, action is to suppress any errors generated from within calls to the X Window System libraries. If we assume that these functions have names which begin with either "X" or "_X", we could achieve this goal with the statements

```
insure++.suppress all { * X* * }
insure++.suppress all { * _X* * }
```

which suppresses errors in any function (or its descendents) which begins with either of the two sequences.

As a final example, consider a case in which we are only interested in errors generated from the routine foobar or its descendents. In this case, we can combine suppress and unsuppress commands as follows

```
insure++.suppress all
insure++.unsuppress all { * foobar * }
```

Suppressing C++ warning messages

The warning messages that *Insight* displays during parsing of C++ code (see page 40) can easily be suppressed if the user does not wish to correct the code immediately. For example, to suppress the warning from that section, simply add



```
insure++.suppress_warning 13-2
```

to your .psrc file and recompile. The warning messages will no longer be displayed.

Suppressing other warning messages

For other compile time warning messages which do not have a number associated, there is another suppress option available. The suppress_output option takes a string as an argument and will suppress any message that includes text which matches the string. For example, the option

```
insure++.suppress_output wrong arguments passed
```

would suppress the warning from the previous section, as well as any others that included this text string.

Enabling error messages

Normally, you will be most interested in suppressing error messages about which you can or wish to do nothing. Occasionally, however, you will want to enable one of the options that is currently suppressed, either by system default (See "Error

Codes" on page 157) or in one of your own .psrc files. This is achieved by adding a line similar to the following to your .psrc file.

insure++.unsuppress RETURN_FAILURE

Opaque pointers

You can prohibit *Insight* from checking a pointer by declaring it "opaque". You can do this for a function return value by using the assert_ok .psrc option (see page 142) or, more generally, by using an iic_opaque function in an interface. When you do this, *Insight* will not check this pointer or any pointers which are derived from it. This is normally done only for a third-party function which returns a pointer to a memory block allocated in a way that will not be seen by *Insight*. This option tells *Insight* to ignore such a pointer.

"Stretchy" arrays

Another problem that comes up infrequently but causes problems is "stretchy" arrays. Many programmers build structures in which the last element is an array whose size is only determined at runtime. Consider the following code

```
1: /*
2: * File: stretch1.c
3: */
4: #include <stdlib.h>
5:
6: struct stretchy {
7:    int nvals;
8:    int data[1];
9: };
10:
11: struct stretchy *create(nvals)
```

```
12:
        int nvals;
13: {
14:
        int size;
15:
16:
        size = sizeof(struct stretchy) +
                        (nvals-1)*sizeof(int);
17:
18:
        return (struct stretchy *)malloc(size);
19: }
20:
21: main()
22: {
23:
        struct stretchy *s;
24:
        int i;
25:
26:
        s = create(10);
27:
        for(i=0; i<10; i++) s->data[i] = 0;
28:
        return (0);
29: \}
```

Because the memory allocation in line 18 takes into account the extra memory required for the ten elements in the array, the loop in line 27 is actually valid. Previous versions of *LynxInsure++* complained about this line, because *Insight* saw an array definition in line 8 that indicated that the structure element data is an array with only a single element. *Insight* automatically detects possible stretchy arrays and treats them accordingly. For details on controlling this new capability, see the auto_expand option on page 126.

If you turn auto_expand to off, *Insight* will work just as it did in earlier versions. In this situation, the simplest way to deal with the above case is to add the option

insure++.expand struct stretchy.data

to your .psrc file. This line indicates that the element data of all structures with tag stretchy should be allowed to expand at runtime to match the amount of memory allocated. This allows *Insight* to compute the actual number of elements in the "stretchy" array correctly. Multi-dimensional stretchy arrays must be handled in the above manner, because they cannot be automatically detected. An interesting exercise is to change the loop in line 27 of the above code to

```
for(i=0; i<=10; i++) s->data[i] = 0;
```

Insight catches this!

The above change is provided to you as example stretch2.c.



Elements of anonymous unions and structures (i.e. unions and structures without a tag) cannot be marked as stretchy, as there is no way to identify them to *Insight*. If you have a stretchy array in such a union or structure, you will need to edit your source code to insert a tag if you want to declare the array stretchy.

Report summaries

Normally, you will see error messages for individual errors as your program proceeds. Using the other options described so far, you can enable or disable these errors or control the exact number seen at each source line.

This technique is most often used to systematically track down each problem, one by one.

It is often useful, however, to obtain a summary of the problems remaining in a piece of code in order to track its progress.

Insight supports the following types of summary reports

- A "bug" summary which lists all outstanding bugs according to their error codes.
- A "leak" summary which lists all memory leaks i.e., places where memory is being permanently lost.
- An "outstanding" summary which lists all outstanding memory blocks i.e., places where memory is not being

freed, but is not leaked because a valid pointer to the block still exists.

• A "coverage" summary which indicates how much of the application's code has been executed.



None of these is displayed by default.

The "bugs" summary

This report summary is enabled by adding the option

```
insure++.summarize bugs
```

to your .psrc file and re-running your program.

In addition to the normal error reports, you will then also see a summary such as the one shown in Figure 6.

The first section is a header which indicates the following information about the program being executed

- The name of the program.
- Its command line arguments, if available.
- The directory from which the program was run.
- The time it was compiled.
- The time it was executed.
- The length of time to execute.

This information is provided so that test runs can be compared accurately as to the arguments and directory of test. The time and date information is supplied to correlate with bug tracking software.

The second section gives a summary of problems detected according to the error code and frequency. The first numeric column indicates the number of errors

```
: gs
  Program
             : gs
: golfer.ps
  Arguments
  Directory : /usr/home/trf/gsb
Compiled on : Jan 5, 1996 15:40:37
Run on : Jan 5, 1996 15:44:29
  Elapsed time : 00:01:06
PROBLEM SUMMARY - by type
_____
          Detected Suppressed
  Problem
  _____
                   7
  EXPR_BAD_RANGE
                            0
  READ_UNINIT_MEM
                   23
                            0
  BAD DECL
                   1
                         0
  _____
  TOTAL
                    31
                            0
  -----
PROBLEM SUMMARY - by location
_____
EXPR_BAD_RANGE: Expression exceeded range, 7 occurrences
  5 at ialloc.c, 170
  1 at ialloc.c, 176
  1 at ialloc.c, 182
READ_UNINIT_MEM: Reading uninitialized memory, 23 occurrences
  7 at gxcpath.c, 137
  7 at gxcpath.c, 241
  1 at gdevx.c, 424
  1 at gdevxini.c, 213
  2 at gdevxini.c, 221
  1 at gdevxini.c, 358
  1 at gdevxini.c, 359
  1 at gdevxini.c, 422
  1 at gdevxini.c, 454
  1 at gdevxini.c, 514
BAD_DECL: Global declarations are inconsistent, 1 occurrence
   1 at gdevx.c, 93
```

Figure 6. Sample "bugs" report summary

detected but not suppressed. This is the total number of errors, which may differ from the number reported, since, by default, only the first error of any particular type is reported at each source line. The second column indicates the number of bugs which were not displayed at all due to "suppress" commands.

The third section gives details of the information presented in the second section, broken down into source files and line numbers.

The "leak" summaries

The simplest memory leak summary is enabled by adding the line

insure++.summarize leaks outstanding

to your .psrc file and re-running your program.

The output indicates the memory (mis)use of the program, as shown in Figure 7.

The first section summarizes the "memory leaks" which were detected during program execution, while the second lists leaked blocks that were detected at program exit. These are potentially serious errors, in that they typically represent continuously increasing use of system resources. If the program is "leaking" memory, it is likely to eventually exhaust the system resources and will probably crash. The first number displayed is the total amount of memory lost at the indicated source line, and the second is the number of chunks of memory lost. Note that multiple chunks *of different sizes* may be lost at the same source line - depending on which options you are using. To customize the report, there are three .psrc options available: leak_combine, leak_sort, and leak_trace.

The leak_combine option controls how *Insight* merges information about multiple blocks. The default behavior is to combine all information about leaks which were allocated from locations with identical stack traces (leak_combine trace). It may be that you would rather combine all leaks based only on the file and line they were allocated, independent of the stack trace leading to that allocation. In that case, you would use leak_combine location. Or, you may simply want one entry for each leak (leak_combine none).

```
Program : leak
  Arguments
                :

        Directory
        : /usr/home/whicken/test

        Compiled on
        : Jan 5, 1996 15:09:05

        Run on
        : Jan 5, 1996 15:09:31

   Elapsed time : 00:00:02
MEMORY LEAK SUMMARY
_____
4 outstanding memory references for 45 bytes.
Leaks detected during execution
_____
   10 bytes 1 chunk allocated at leak.c, 6
Leaks detected at exit
_____
   10 bytes 2 chunk allocated at leak.c, 7
Outstanding allocated memory
_____
   15 bytes 1 chunk allocated at leak.c, 8
```

Figure 7. Sample "leaks" report summary

The leak_sort option controls how the leaks are sorted, after having been combined. The options are none, location, trace, size, and frequency (size is the default). Sorting by size lets you look at the biggest sources of leaks, sorting by frequency lets you look at the most often occurring source of leaks, and sorting by location provides an easy way to examine *all* your leaks.

The leak_trace option causes a full stack trace of each allocation to be printed, in addition to the actual file and line where the allocation occurred (this replaces the detailed modifier from earlier versions of *Insight*.) This option will not work if the malloc_trace option is non-zero (see page 147).

The third section shows the blocks which are allocated to the program at its termination and which have valid pointers to them. Since the pointers allow the blocks to still be freed by the program (even though they are not), these blocks are

not actually leaked. This section is only displayed if the outstanding keyword is used. Normally, these blocks do not cause problems, since the operating system will reclaim them when the program terminates. However, if your program is intended to run for extended periods, these blocks are potentially more serious.

Sorting "leak" summaries with LeakTool

The leak summary reports described in the previous section can get very large and complicated for very large, complicated programs. To help the programmer locate the particular leaks in which she is interested, *LynxInsure++* provides *LeakTool*. Let's begin our look at *LeakTool* with a sample leak summary report generated using the option

insure++.summarize leaks

as described in the previous section.

In a large program containing many leaks, it is convenient to have a sorted leak summary. With a sorted summary report, severe leaks which should be fixed immediately, e.g. the leak at red.c, line 16, are easily separated from small leaks which you might not want to fix right away, e.g. the leak at red.c, line 11. *LeakTool* is provided to generate these sorted summaries.

Figure 8 shows the leak summary report from Figure 8 after processing by *LeakTool*.

In addition to processing the leak summary as shown above, *LeakTool* also processes the individual runtime error messages generated by *Insight* as your

```
: leak
   Program
  Arguments:Directory: /usr/home/whicken/tesCompiled on: Jan 5, 1996 15:09:05
               : /usr/home/whicken/test
  Run on
                : Jan 5, 1996 15:09:31
  Elapsed time : 00:00:02
MEMORY LEAK SUMMARY
_____
12 outstanding memory references for 7,137,102 bytes (6,969K).
Leaks detected during execution
-------
    400 bytes 2 chunks allocated at blue.c, 6
     50 bytes 1 chunk allocated at blue.c, 11
    6000 bytes 1 chunk allocated at blue.c, 16
     200 bytes 2 chunks allocated at red.c, 6
      2 bytes 1 chunk allocated at red.c, 11
 5083380 bytes 1 chunk allocated at red.c, 16
     84 bytes 2 chunks allocated at white.c, 6
 2002424 bytes 1 chunk allocated at white.c, 11
   44562 bytes 1 chunk allocated at white.c, 16
```

Figure 8. Sample "leaks" report summary before LeakTool

program executes. Error messages for leaks such as LEAK_ASSIGN and LEAK_SCOPE are moved to the beginning of *LeakTool*'s output.



If you customize the format of *Insight*'s error messages using the error_format option (see page 133), *LeakTool* may not be able to process the resulting error messages.

There are several different ways in which the programmer can use *LeakTool* to process *Insight* error output.

```
Program : leak
   Arguments
                :
  Directory : /usr/home/whicken/test
Compiled on : Jan 5, 1996 15:09:05
  Run on : Jan 5, 1996 15:09:31
Elapsed time : 00:00:02
MEMORY LEAK SUMMARY
_____
12 outstanding memory references for 7,137,102 bytes (6,969K).
Leaks detected during execution
-----
 5083380 bytes 1 chunk allocated at red.c, 16
 2002424 bytes 1 chunk allocated at white.c, 11
   44562 bytes 1 chunk allocated at white.c, 16
    6000 bytes 1 chunk allocated at blue.c, 16
     400 bytes 2 chunks allocated at blue.c, 6
     200 bytes 2 chunks allocated at red.c, 6
     84 bytes 2 chunks allocated at white.c, 6
      50 bytes 1 chunk allocated at blue.c, 11
      2 bytes 1 chunk allocated at red.c, 11
```

Figure 9. Sample "leaks" report summary after LeakTool

The most direct is to pipe the program's output through *LeakTool*, e.g.

hello |& leaktool -

You can also use the report_file option (see page 139) to redirect *Insight*'s output to a file, and then use *LeakTool* to process the output after your program has completed its execution. For example, if you used the option

insure++.report_file foo-errors

in your .psrc file to write *Insight*'s output to the file foo-errors, you could process the messages with *LeakTool* with the command

leaktool foo-errors

For information on using *LeakTool* in conjunction with *Insra*, see the *Insra* section of this manual.



The "coverage" summary

The coverage summary is enabled by adding the line

insure++.summarize coverage

to your .psrc file and re-running your program.

In addition to the normal error reports, you will see a summary indicating how much of the application's source code has been tested. The exact form of the output is controlled by the .psrc file option coverage_switches, which specifies the command line switches passed to the tca command to create the output.

If this variable is not set, it defaults to

insure++.coverage_switches -dS

which displays an application level summary of the test coverage such as

Insight Reports

78% covered

For details on the formatting of this output using the coverage_switches option, consult the manual page for the tca command. (See the on-line man pages with the command "man tca")

Selective Checking

By default, *Insight* will check for bugs for the entire duration of your program. If you are only interested in a portion of your code, you can make some simple, unobtrusive changes to the original source to achieve this.

When you compile with insight, the pre-processor symbol __INSIGHT__ is automatically defined. This allows you to conditionally insert calls to enable and disable runtime checks.

Suppose, for example, that you are not interested in events occurring during the execution of a hypothetical function grind_away. To disable checking during this function, you can modify the code as shown below

```
grind_away() {
#ifdef __INSIGHT__
__Insight_set_option("runtime", "off");
#endif
_____Code ...
#ifdef __INSIGHT__
___Insight_set_option("runtime", "on");
#endif
}
```

Now when you compile and run your program, it will not check for bugs between the calls to _Insight_set_option.

Alternatively, if you do not want to modify the code for the grind_away function itself, you can add calls to _Insight_set_option around the calls to grind_away.

Selective Checking

Insra

Insra, the **INS**ure++ **R**eport **A**nalyzer, is a graphical user interface for displaying error messages generated by *LynxInsure++* and *CodeWizard*. The messages are summarized in a convenient display, which allows the developer to quickly navigate through the list of bug reports and violation messages, suppress messages, invoke an editor for immediate corrections to the source code, and delete messages as bugs are fixed.

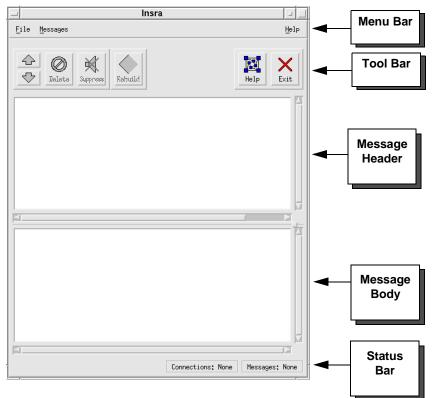


Figure 1. Initial Insra display

The Insra display

Status Bar

During compilation/run time, *LynxInsure++* or *CodeWizard* makes a connection to *Insra* each time an error is detected. The status bar will report the number of error messages currently being displayed and the number of active connections. An active connection is denoted by a yellow star to the left of the session header. A connection will remain active as long as the program is still compiling/running. *Insra* will not allow you to delete a session header as long as its connection remains active, and you may not exit *Insra* until all connections have been closed.

Tool Bar

The tool bar allows the user to scroll up and down through messages, delete selected messages as bugs are fixed, and even suppress errors detected by *LynxInsure++* and *CodeWizard*.

Message Header Area

The message header area presents information to the user in the form of message headers, which are grouped by session headers. To see an example of *Insra* displaying *LynxInsure++* and *CodeWizard* error messages, please refer to Figure 2.

Session Header

When the first error or violation is detected for a particular compilation or execution, a session header is sent to *Insra*. The session header includes the following information:

- Compilation/execution
- Source file/program
- Host on which the process is running
- Process ID

The session header will distinguish whether the client belongs to *LynxInsure++* or *CodeWizard*. This is the first item to appear in the session header.

Message Header

There are several types of message headers. Messages generated by *LynxInsure++* will consist of:

- Error category, e.g. LEAK_SCOPE
- File name
- Line number

Messages generated by CodeWizard include:

- Class (if appropriate)
- Item
- Severity level, e.g. (SV)
- File name
- Line number

Message headers will also appear for various *LynxInsure++* summary reports. These reports are generated using the summarize option. Clicking on a message header displays the body of the error message or summary report in the message body area.

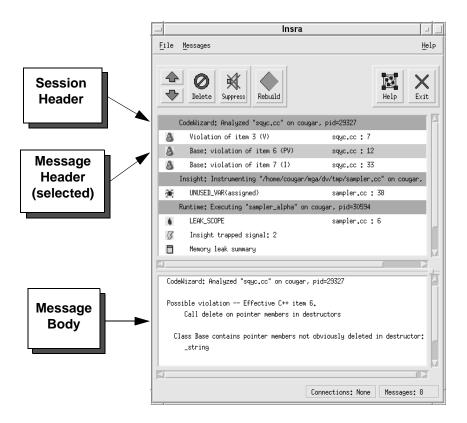


Figure 2. Sample Insra display with messages

Message Body Area

The information displayed in the message body area varies according to the type of message header currently selected.

Error Message

The message body for a selected *LynxInsure++* error message includes:

- Line of source code where the error occurred
- Explanation of the error detected
- Stack traces for quick reference to the original source code

The message body for a selected *CodeWizard* message includes:

- Severity level of item detected, e.g. Severe violation
- Item number detected
- Short description of item detected

The stack traces are "live" and can be double-clicked to launch an editor to view and correct the indicated line of code. See "Viewing source files" on page 64.

All messages sent to *Insra* are marked with a special icon. Please refer to the following table for a brief description of each icon.

Icon	Explanation
*	<i>Insight</i> error message
۵	CodeWizard violation message

Icon	Explanation
	Insight summary report
6	Memory leak
5	Trapped signal

Summary Report

For details on enabling *LynxInsure++* summary reports, please refer to "Insight Reports" on page 29. See Figure 3 for an example of the *Insra* display with a summary report selected.

Sending messages to Insra

By default, all *Insight* and *CodeWizard* output is sent to stderr. Messages that are generated by these tools can be redirected to *Insra* by simply adding the appropriate option to your .psrc file

```
insure++.report_file insra
```

or

codewizard.report_file insra

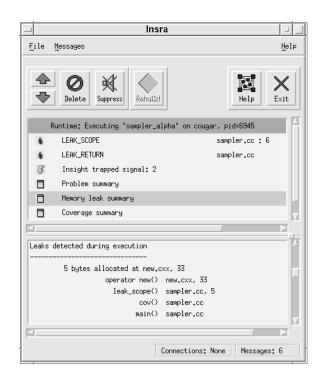


Figure 3. Sample Insra display with summary report selected

The above option will redirect all *LynxInsure++* or *CodeWizard* messages to *Insra*. The option

insure++.runtime.report_file insra

will send only *LynxInsure++* runtime messages to *Insra. LynxInsure++* compile-time messages will continue to be sent to stderr.

The option

insure++.compile.report_file insra

will send only *LynxInsure++* compile-time messages to *Insra*. *LynxInsure++* runtime messages will continue to be sent to stderr.

When you have one of the above options set in your .psrc file, each time an error is detected, *Insight* or *CodeWizard* attempts to establish a connection to *Insra*. If *Insra* is not yet running, it will be automatically started. Once the connection is established, a session header and all corresponding message headers will be reported in the order they were detected. Each new compilation or execution, with its own session header and messages, will be displayed in the order in which it connected to *Insra*.

Viewing and navigating

Individual messages sent to *Insra* are denoted by a specific icon (See "The Insra display" on page 56.) The body of the currently selected message is displayed in the message body area. The message header area and the message body area are both resizable, and scroll bars are also available to access text that is not visible.

Currently active messages become inactive when they are deleted or suppressed.

Deleting messages

Once error messages have been read and analyzed, the user may wish to clear them from the window. The Delete option of *Insra* allows you to eliminate error messages as errors are corrected. A message or an entire session may be removed by selecting the corresponding entry in the message header area and subsequently clicking the **Delete** button on the tool bar. A message can also be deleted by selecting **Messages/Delete** from the menu bar.

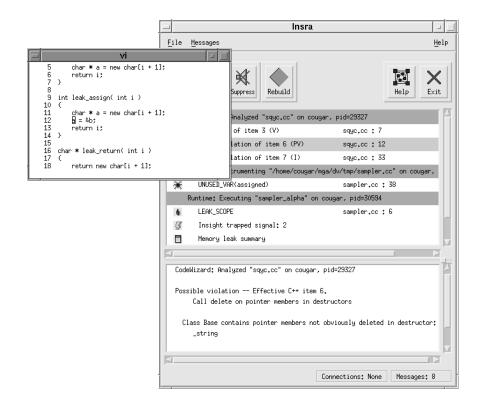


Figure 4. Sample *Insra* display with editor window

Rebuild/Kill process

This button presents different options depending upon the currently selected message header. When an active connection is selected, the **Kill** button can be used to stop the selected compilation or execution. When an inactive *CodeWizard* message or session header is selected, the **Rebuild** button allows you to re-execute the same command line that generated the selected message header. This allows the user to recheck the code immediately after correcting an error. The **Rebuild** button is not available for *LynxInsure++* messages.

Viewing source files

You can view the corresponding source file and line number for a particular error message by double clicking on the message header or any line of the stack trace in the message body area. In most cases, the file and line number associated with a given message have been transmitted to *Insra*. If *Insra* is unable to locate the source file, a dialog box will appear requesting that you indicate the correct file.

Selecting an editor

In addition to the location of the source file, *Insra* must also know the name of your editor, and the command line syntax, in order to display the correct file and line from the original source code.

Insra retrieves information about how to launch your editor from the .psrc option insra.visual (see page 154 for information on using this option). If this option is not set, *Insra* uses the vi editor by default. If the option is set, *Insra* will execute the given command to load the file into your editor.

Saving/loading messages to a file

All current messages can be saved to a file by selecting **File/Save** or **File/Save** As from the menu bar. A dialog box allows you to select the destination directory and name of the report file. Report files have the default extension rpt. After a report file name has been selected, subsequent **File/Save** selections save all current messages into the report file without prompting for a new filename. A previously saved report file can be loaded by selecting **File/Load** from the menu bar. A dialog box then allows you to select which report file to load.

Help

On-line help can be obtained by choosing **Help** from the menu bar. This will provide a list of topics on the use of *Insra*. In addition to providing help on the various functional pieces of *Insra*, the FAQ text is available for browsing.

Context-sensitive help is accessible by simply clicking the Help button on the toolbar. When selected, the mouse cursor changes to the question mark arrow combination; clicking on any visual element of *Insra* will bring up a help window with a description of that item.

Troubleshooting

Insra does not start automatically

Symptom:

While compiling or running, your program seems to hang when error output is directed to *Insra* and *Insra* is not yet running.

Solution:

Run Insra by hand. Type

insra &

at the prompt, wait for the *Insra* window to appear and then run or compile your program again. Output should now be sent to *Insra*.

Multiple users of Insra on one machine

Symptom:

When more than one user is attempting to send message reports to *Insra*, messages are lost.

Solution:

Each invocation of *Insra* requires a unique port number. By default, *Insra* uses port 3255. If collisions are experienced, e.g. multiple users are on one machine, set the .psrc option insra.port to a different port above 1024. Ports less than 1024 are officially reserved by the operating system and should not be used with *Insra*.

Source browsing is not working

Symptom:

```
***Error while attempting to spawn browser execvp failed!
```

Solution:

Insra attempted to launch your editor to view the selected source file, but could not locate either xterm or your editor on your path. Please make sure that both of these applications are in directories that are on your path or that you call them with their complete pathnames.

Insra

Interacting with Debuggers

While it is our intent that the error messages generated by *Insight* will be sufficient to identify most programming problems, it will someTimes New Roman be useful to have direct access to the information known to *Insight*. This can be useful in the following situations

- You are running your program from a debugger and would like to cause a breakpoint whenever *Insight* discovers a problem.
- You are tracing an error using the debugger and would like to monitor what *Insight* knows about your code.
- You wish to add calls to your program to periodically check the status of some data.

Available functions

Whenever *lnsight* detects an error, it prints a diagnostic message and then calls the routine _Insight_trap_error. This is a good place to insert a breakpoint if you are working with a debugger.

The following functions show the current status of memory and can be called either from your program or the debugger. Remember to add prototypes for the functions you use, particularly if you are calling these C functions from C++ code.

- int _Insight_mem_info(void *pmem);
 Displays information that is known about the block of memory
 at address pmem. (Returns zero.)
- int _Insight_ptr_info(void **pptr);
 Displays information about the pointer at the indicated address.
 (Returns zero.)

The following function lists all currently allocated memory blocks, including the line number at which they were allocated. It can be called directly from your program or from the debugger.

```
long _Insight_list_allocated_memory(void);
```

Lists all allocated memory blocks, including the source line at which they were allocated. Returns the amount of allocated memory in bytes.

Sample debugging session

The use of these functions is best illustrated by example.

Consider the following program

1:	/ *
2:	* File: bugsfunc.c
3:	* /
4:	<pre>#include <stdlib.h></stdlib.h></pre>
5:	
6:	main()
7:	{
8:	char *p, *q;
9:	
10:	p = (char *)malloc(100);
11:	
12:	q = "testing";
13:	while(*q) *p++ = *q++;
14:	
15:	<pre>free(p);</pre>
16:	return (0);
17:	}

Compile this code under *lnsight* in the normal manner (with the -g option), and start the debugger in the normal manner.



The instructions shown here assume that the debugger you are using is similar to gdb. If you are using another debugger, similar commands should be available.

```
$ gdb bugsfunc
Reading symbolic information...
Read 4650 symbols
(gdb)
```



If the debugger has trouble recognizing and reading the source file, you may need to use the rename_files on .psrc option. See page 138 for more information about this option.

It is generally useful to put a breakpoint in _Insight_trap_error so that you can get control of the program whenever an error occurs. In this case, we run the program to the error location with the following result

```
(gdb) break _Insight_trap_error
Breakpoint 1 at 0x2a7e0: file trap.c, line 129
```



The above may not work if you have linked against the shared *Insight* libraries. If you cannot set a breakpoint as shown above, it is because the shared libraries are not loaded by the debugger until the program begins to run. You can avoid this problem by linking against the static *Insight* libraries (see the static_linking on option on page 139) or by setting a breakpoint in main and starting the program before setting the breakpoint on _Insight_trap_error.

The program is attempting to free a block of memory by passing a pointer that doesn't indicate the start of an allocated block. The error message shown by *lnsight* identifies the location at which the block was allocated and also shows us that the variable p has been changed to point into the middle of the block, but it doesn't tell us where the value of p changed.

We can use the *Insight* functions from the debugger to help track this down.

Since the program is already in the debugger, we can simply add a breakpoint back in main and restart it

```
(gdb) bt
#0 _Insight_trap_error() at trap.c:129
#1 0x1f093 in _insight_notify()
#2 0x18dal in _insight_unassigna()
#3 0x18e71 in _Insight_unassigna()
#4 0x4fd in main (_Insight_argc=1,
_Insight_argv=0x7ffffff8) at bugsfunc.c:15
#5 0x3bc97 in runmainthread()
(gdb) frame 4
#4 0x4fd in main (_Insight_argc=1,
_Insight_argv=0x7ffffff8) at bugsfunc.c:15
```

```
(gdb) break 10
Breakpoint 2 at 0x2c8: file bugsfunc.c, line 10.
(gdb) run
The program being debugged has been started
already. Start it from the beginning? (y or n) y
Starting program: /tmp/bugsfunc
Kernel supports MTD ptrace requests.
Breakpoint 2, main (_Insight_argc=1,
_Insight_argv=0x7ffffff8) at bugsfunc.c:10
(gdb)
```

To see what is currently known about the pointers p and q, we can use the _Insight_ptr_info function



Note that the _Insight_ptr_info function expects to be passed the *address* of the pointer, not the pointer itself. To see the contents of the memory indicated by the pointers, use the _Insight_mem_info function.

- (gdb) print _Insight_ptr_info(&p)
 Pointer: 0x7ffffff0 (stack)
 Unknown
 \$1=0
 (gdb) print _Insight_ptr_info(&q)
- (gub) princ __insignc_pci__inio(aq) Pointer: 0x00000003 Unknown \$2=0

Both pointers are currently uninitialized, as would be expected.

To see something more interesting, we can continue to line 13 and repeat the previous steps.

```
(gdb) break 13
Breakpoint at 0x37a: file bugsfunc.c, line 13.
(gdb) continuing
Breakpoint 3, main (_Insight_argc=1,
_Insight_argv=0x7ffffff8) at bugsfunc.c:13
(gdb) print _Insight_ptr_info(&p)
Pointer : 0x0044a428 (heap)
Offset : 0 bytes
In Block : 0x0044a428 thru 0x0044a48b
(100 bytes)
allocated
$3=0
```

The variable p now points to a block of allocated memory. You can check on all allocated memory by calling _Insight_list_allocated_memory.

Finally, we check on the second pointer, q.

Everything seems O.K. at this point, so we can continue to the point at which the memory is freed and check again.

The critical information here is that the pointer now points to an offset 7 bytes from the beginning of the allocated block. Executing the next statement, free(p), will now cause the previously shown error, since the pointer doesn't point to the beginning of the allocated block anymore.

Since everything was correct at line 12 and is now broken at line 15, it is simple to find the problem in line 13 in which the pointer p is incremented while looping over q.

Interacting with Debuggers

Tracing



Tracing is a very useful enhancement of *Insight* for C++ programmers. Because C++ is such a complicated language, programmers may never know which functions are being called or in which order. Some functions are called during initialization before the main program begins execution. Tracing provides the programmer with the ability to see how functions, constructors, destructors, and more are called as the program runs.

Insight prints a message at the entry to every function which includes the function name, filename, and line number of the command that called it.

A typical line of output from tracing looks like:

function_name filename, line_number

By default, the output is indented to show the proper depth of the trace.

Turning tracing on

By default, tracing is turned off. The easiest way to turn tracing on is to use the trace on option in your .psrc file. This turns on tracing for the entire program. See page 150 for more information about this option.



To get a full trace, you must use the -g compiler switch on your insight compile line. To get file names and line numbers in the trace output, you must use the stack_internal on option when compiling your program. (see page 139)

You may not want to do this always, though, because your program will slow down while every function call prints information.

This problem can be minimized by selectively turning on tracing during the execution of your program only in those sections of the code where you need it most. This can be done using the special *Insight* command

```
void _Insight_trace_enable(int flag)
flag = 0 turns tracing off
flag = 1 turns tracing on
```

There is one more special *Insight* function that works with tracing. This function may be used to add your own messages to the trace.

indent = 0 means string is placed in column zero indent = 1 means string will be indented at proper level format should be a normal printf-style format string

Directing tracing output to a file

The default output for tracing data, like all other *Insight* output, is stderr. You can direct the output to a file using the trace_file filename option in your .psrc file. See page 150 for more information about this option.



When you use this option, *Insight* prints a message reminding you where the tracing data is being written. If you would like to eliminate these reminders, you can use the trace_banner off option in your .psrc file. See page 150 for more information.

Example

Consider the following code, which will illustrate how tracing works.

```
1:
     /*
2:
      * File: trace.C
3:
      */
4:
     int twice(int j) {
5:
          return j*2;
6:
     }
7:
     class Object {
8:
     public:
9:
          int i;
10:
          Object() {
11:
               i = 0;
12:
          }
13:
          Object(int j) {
14:
               i = j;
15:
          }
16:
          operator int() { return twice(i); }
17:
     };
18:
     int main() {
19:
          Object o;
          int i;
20:
21:
22:
          i = 0i
23:
          return i;
24:
    }
```

If you compile and link trace.C with the -g option and the stack_internal on option (see page 139), and then run the executable with the trace on option in your .psrc file, you will see the following output in stderr.

main	
Object::Object	trace.C, 19
Object::operator int	trace.C, 22
twice	trace.C, 16

Tracing

Signals

In addition to its other error checks, *Insight* also traps certain signals. It does this by installing handlers when your program starts up. These do not interfere with your program's own use of signals - any code which manipulates signals will simply override the functions installed by *Insight*.

Signal handling actions

When a signal is detected, Insight does the following

- Prints an informative error.
- Logs the signal in the *lnsight* report file, if one is being used.
- Calls the function _Insight_trap_error.
- Takes the appropriate action for the signal.

If this last step will result in the program terminating, *Insight* attempts to close any open files properly. In particular, the *Insight* report file will be closed. Note that this can only work if the program hasn't crashed the I/O system. If, for example, the program has generated a "bus" or similar error, it might not be possible to close the open files. In the worst of all possible scenarios you will simply generate another (fatal) signal when *Insight* attempts to clean up.

The third step is useful if you are working with a debugger, as described in "Interacting with Debuggers" on page 69. In this case, you can insert a breakpoint at _Insight_trap_error and have the program stop whenever it is generating one of the trapped signals.

Interrupting long-running jobs

Insight installs a handler for the keyboard interrupt command (often CTRL-C, or the delete key). If your program does not override this handler with one of its own, you can abort a long-running program and still get *Insight*'s output. If your program has its own handler for this sequence, you can achieve the same effect by adding the following lines to your handler

```
#ifdef __INSIGHT__
_Insight_cleanup();
#endif
```

Which signals are trapped?

By default, Insight traps the following signals

SIGABRT SIGBUS SIGEMT SIGFPE SIGILL SIGINT SIGIOT SIGQUIT SIGSEGV SIGSYS SIGTERM SIGTRAP

You can add to or subtract from this list, by adding lines to one of your .psrc files and re-running the program.

Signals are added to the list with options such as

insure++.signal_catch SIGSTOP SIGCLD SIGIO

and removed with

insure++.signal_ignore SIGINT SIGQUIT SIGTERM

You can omit the "SIG" prefix if you wish.

Signals

Code Insertions

Most programmers write code that makes assumptions about various things that can happen. These assumptions can vary from the very simple, such as "I'm never going to pass a NULL pointer to this routine", to more subtle, such as "a and b are going to be positive".

Whether this is done consciously or not, the problems that occur when these assumptions are violated are often the most difficult to track down. In many cases, the program will run to completion with no indication of error, except that the final answer is incorrect.

Debugging the hard way

The simple case just described, the NULL pointer, will probably be tracked down pretty easily, since *lnsight* will pinpoint the error immediately. A few minutes of work should eliminate this problem.

The second case is much harder.

One option is to add large chunks of debugging code to your application to check for the various cases that you don't expect to show up. Of course, you normally have an idea of where the problem is, so you start by putting checks there. You then run the code and sort through the mass of output, trying to see where things started to go awry. If you guessed wrong, you insert more checks in other places of the code and repeat the entire process.

If you are lucky, the code you insert to catch the problem won't add bugs of its own.

Once you've found the problem, you can either remove the debugging code (introducing the possibility of deleting the wrong things and bringing in new bugs) or comment it out for use next time (cluttering the source code).

An easier solution

A second option is to have *Insight* add the checking code to your application automatically and invisibly.

The basic idea is that you tell *Insight* what you'd like to check by providing an "*Insight* interface module". This can be kept separate from your main application and added and removed at compile time. Furthermore, *Insight* automatically inserts it in every place that you use a particular piece of code so you only have to go through this process once. Finally, errors that are detected are diagnosed in the same way as all other *Insight* errors. You get a complete report of the source file, line number, and function call stack together with any other information that you think is useful.

An example

Assume that you have a routine in your program called cruncher which takes three double precision arguments and returns one. For some reason, possibly connected with the details of your application, you expect the following rules to be true when calls are made to this routine

- The sum of the three parameters is less than 10.
- The first parameter is always greater than zero.
- The return value is never zero.

To enforce these rules with *Insight*, you create a file containing the following "code".

```
/*
1:
2:
     * crun iic.c
3:
      * /
4:
     double cruncher(a, b, c)
5:
           double a, b, c;
6:
     {
7:
           double ret;
8:
           if(a+b+c >= 10.) {
9:
```

```
10:
                iic_error(USER_ERROR,
11:
                     "Sum exceeds 10: f+f+n",
12:
                     a, b, c);
13:
           }
          if(a <= 0) {
14:
15:
                iic_error(USER_ERROR,
16:
                      "a is negative: %f\n", a);
           }
17:
18:
          ret = cruncher(a, b, c);
19:
           if(ret == 0) {
20:
                iic_error(USER_ERROR,
21:
                     "Return zero: %f,%f,%f => %f\n",
22:
                     a, b, c, ret);
23:
           }
24:
          return ret;
25:
     }
```

Note that this looks just like normal C code with the rather strange exception that the routine cruncher calls itself at line 18!

This is not normal C code - it's an *Insight* interface description, and it behaves rather like a complicated macro insertion. Wherever your original source code contains calls to the function cruncher, they will be replaced by this set of error checks, and the indicated call to the routine cruncher.

The net effect will be as though you had added all this complex error checking and printing code manually, except that *lnsight* does it automatically for you. Another advantage is the use of the *iic_error* routine rather than a conventional call to printf or fprintf. The *iic_error* routine performs the same task - printing data and strings, but also includes in its output information about the source file and line number at which the call is being made and a full stack trace.

Using the interface

Once you've written this interface description, using it is trivial. First, you compile it with the special *lnsight* interface compiler, *iic*. If you put the code in a file called crun_*iic*.c, for example, you would type the command

iic crun_iic.c

This creates a file called crun_iic.tqs, which is an "*Insight* interface module".

You can use this module in one of two ways.

If you plan to use this interface check on a regular basis during the development of your project, you should insert the line

insure++.interface_library crun_iic.tqs

in the .psrc file in either your current working or \$HOME directory. All future invocations of insight will then insert this interface check.

If you wish to use the interface check intermittently on some of your compiles, you can add the name of the interface module to the insight command line when you compile and link your source code. For example the command

insight -c myfile1.c

would become

insight crun_iic.tqs -c myfile1.c

Note that you can specify more than one interface in any interface file or include multiple interface modules on the interface_library line in your .psrc file or on the insight command line.

Conclusions

This section has shown how you can add your own error checking either to extend or replace that done automatically by *Insight* by defining "interface modules". These are actually a very powerful way of extending the capabilities of *Insight*, and are described more fully in "Interfaces" on page 91. The current discussion, however, has shown their simplest use. Code Insertions

Interfaces

The section "Code Insertions" on page 85, described a way of using *Insight* interface descriptions to add user level checking to function calls. This usage is only one of the things that interfaces can do to extend the capabilities of *Insight*. This section describes the purpose of these interfaces in more detail and also shows you how to write your own.

What are interfaces for?

Interface descriptions provide an extremely powerful facility which allows you to perform extensive checking on functions in system or third party libraries *before* problems cause them to crash.

Most problems encountered in libraries are due to their being called incorrectly from the user application. *Insight* interfaces are designed to trap and diagnose errors where your code makes calls to these functions. This provides the most useful information for correcting the error.

Essentially, an interface is a means of enforcing rules on the way that a function can be called and the side-effects it has on memory. Typically, interfaces check that all parameters are of the correct type, that pointers point to memory blocks of the appropriate size, and that parameter values are in correct ranges. Whenever a function is expected to create or delete a block of dynamic memory, they also make calls that allow *Insight*'s runtime library to update its internal records.

Writing interfaces for your libraries is a fairly simple task once the basic principles are understood. To help in relating the purpose of an interface to its implementation, the following sections describe two simple examples, one in C and one in C++.

A C example

Consider the following code, which makes a call to a hypothetical library function mymalloc. See the file mymal.c below for a definition of mymalloc.

```
1:
     /*
2:
      * File: mymaluse.c
3:
      */
4:
    main()
5:
     {
6:
          char *p, *mymalloc();
7:
8:
         p = mymalloc(10);
9:
          i0 = q^*
10:
         return (0);
11:
    }
```

In order to get the best from *Insight*, you need to summarize the expected behavior of the mymalloc function. For this example, let us assume that we want to enforce the following rules:

- The single argument is an integer which must be positive.
- The return value is a pointer to a block of memory which is allocated by the routine.
- The size of the allocated block is equal to the supplied argument.

To do so, we create a file with the following interface

```
1:
      /*
2:
       * File: mymal i.c
3:
       * /
4:
      char *mymalloc(int n)
5:
      {
6:
           char *retp;
7:
           if(n <= 0)
8:
                iic_error(USER_ERROR,
                     "Negative argument: %d\n",n);
9:
10:
           retp = mymalloc(n);
```

11: if(retp) iic_alloc(retp, n);
12: return retp;
13: }

The key features of this code are as follows

- Line 4 A standard ANSI function declaration for the function to be described, including its return type and arguments. (Old-style function declarations can also be used.)
- Line 7 A check that the argument supplied is positive, as required by the rules that we are trying to enforce. If the condition fails, we use the special iic_error function to print an *Insight*-style error message, using standard printf notation.
- Line 10 This (apparently recursive) call to the mymalloc function is where the actual call to the function will be made when this interface is expanded. It appears just as in the function declaration.
- Line 11 If the return value from the function call is not zero, we use the iic_alloc function to indicate that a block of uninitialized memory of the given size has been allocated and is pointed to by the pointer retp.
- Line 12 The interface description ends by returning the same value returned from the call to the actual function in Line 10.

If you compile and link this interface description into your program (using the techniques described in "Using interfaces" on page 101), *Insight* will automatically check for all the requirements whenever you call the function.

```
1:
     /*
2:
      * File: mymal.c
3:
      * /
4:
     #include <stdlib.h>
5:
6:
     char *mymalloc(n)
7:
          int n;
8:
     {
9:
          return (char *)malloc(n);
10:
     }
```

A C++ example



1:	/*
2:	* File: bag.h
3:	* /
4:	class Bag {
5:	struct store {
6:	void *ptr;
7 :	store *next;
8:	};
9:	store *top;
10:	public:
11:	Bag() : top(0) { }
12:	<pre>void insert(void *ptr);</pre>
13:	} ;

```
1:
  /*
2:
    * File: bag.C
    */
3:
    #include "bag.h"
4:
5:
    int main(void) {
6:
7:
        Bag bag;
8:
9:
        for (int i = 0; i < 10; i++) {
10:
             int *f = new int;
            bag.insert(f);
11:
12:
        }
13:
       return 0;
14: }
1: /*
```

```
2: * File: bagi.C
3: */
4: #include "bag.h"
5:
```

```
6: void Bag::insert(void *ptr) {
7:    store *s = new store;
8:    s->next = top;
9:    top = s;
10:    s->ptr = ptr;
11:    return;
12: }
```

Let's assume that bagi. C is a part of a class library which was not compiled with *lnsight*, e.g. a third-party library. We can simulate this situation by compiling the files with the following commands:

```
insight -g -c bag.C
g++ -c bagi.C
insight -g -o bag bag.o bagi.o
```

An interface for the insert class function might look like this:

```
1:
    /*
2:
    * File: bag i.C
3:
     * /
    #include "bag.h"
4:
5:
6:
    void Bag::insert(void *ptr) {
7:
         iic save(ptr);
8:
         insert(ptr);
9:
         return;
10: }
```

We can then compile the interface file with the iic compiler as follows:

```
iic bag_i.C
```

To get *lnsight* to use the new interface description, we need to use the following compilation commands in place of the earlier commands:

g++ -c bagi.C insight -g -o bag bag.C bagi.o bag_i.tqs

The basic principles of interfaces

As shown in the previous examples, interface descriptions have the following elements:

- The declaration of the interface description looks just like a piece of C code for the described function. It declares the arguments and return type of the function. Either ANSI or Kernighan & Ritchie style declarations may be used, but ANSI style is preferred, since K&R style declarations have implicit type promotions.
- The body of the interface description uses calls to functions whose names start with *iic_* to describe the behavior of the routine.
- The interface function appears to call itself at some point.

These concepts are common to all interface descriptions.

Interface creation strategy

There are several possible strategies for creating interfaces for your software depending on what resources you have available and how much time you wish to expend on the project.

Normally, we recommend the following steps

- Create a file containing ANSI-style prototypes for the functions for which you want to make interfaces.
- Extend these prototypes by adding additional error checks with the built-in iic_functions.

Getting to the first stage will allow you to perform strong type-checking on all the functions in your application. Going to the second stage provides full support for all of *Insight*'s error checking capabilities.

Various aids are provided to help you implement these two stages, as briefly summarized in the flowchart in Figure 5, which includes page references for the most important steps.

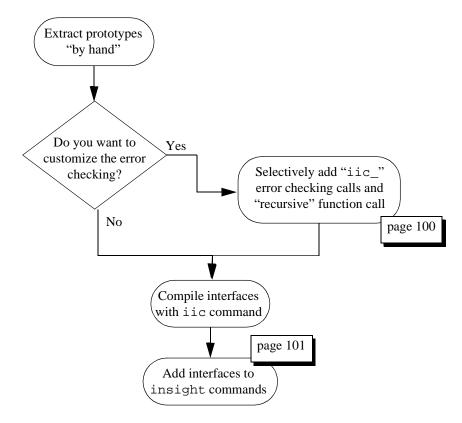


Figure 5. Strategy for creating interfaces

Trivial interfaces - function prototypes

The interfaces described so far have been "complete" in the sense that they contain error checking calls and also the "fake" recursive call typical of an interface function. There is actually one level of interface which is even simpler than this an ANSI-style function prototype.

If you make a file containing ANSI-style prototypes for all of your functions, compile it with the *iic* program, and then add it to your *insight* command (as described on page 101), you will get strong type-checking for all of your functions. You can then incrementally add to this file the extended interface descriptions with better memory checking and the "fake" recursive call.

Using iiwhich to find an interface

The simplest way to generate an interface is to copy one from a routine that does something similar. In the two examples which started this section, we used interfaces to functions that behaved roughly the same way that malloc and memcpy operate. Furthermore, these two system functions are ones that *Insight* knows about automatically, because interfaces to all system calls are shipped with *Insight*.

To see how their interfaces are defined, we use the command iiwhich as follows

iiwhich malloc memcpy

The output from this command is shown in Figure 6.



Note that on LynxOS, these may be linkable interfaces. If this is the case, you will need to find the source code to these interfaces in the src.\$ARCH/\$COMPILER directory).

```
1: malloc: Interface in /usr/local/insure/standard.tqs
2:
              [./lib.c:450]
3:
4: char *malloc(size_t size) {
5:
        char *a;
6:
7:
        a = malloc(size);
8:
        if (a)
9:
              iic_alloc(a, size);
10:
        else
11:
              iic_error(RETURN_FAILURE,
12:
                   "malloc(%u) returned null", size);
13:
        return a;
14: }
15:
16: memcpy: Interface in /usr/local/insure/standard.tqs
17:
              [./lib.c:204]
18:
19: char *memcpy(void *d, void *s, int len) {
        if (len < 0) {
20:
21:
              iic_error(USER_ERROR,
22:
              "Negative length passed to memcpy: %d",
23:
               len);
24:
        }
        else {
25:
26:
              if (((char *) s < (char *) d &&
27:
                   (char *) d < (char *) s + len) ||
28:
                   ((char *) d < (char *) s &&
29:
                   (char *) s < (char *) d + len))
30:
                   iic_error(USER_ERROR,
31:
         "Memory blocks passed to memcpy overlap.");
32:
              iic_copy(d, s, len);
33:
        }
33:
        return memcpy(d, s, len);
34: }
```

Figure 6. Insight interfaces for malloc and memcpy

The first block of "code" is the interface which defines the behavior of the malloc function, and the second describes memcpy. Note that they both follow the principles described above: they look more or less like C code with one strange exception - each function appears to call itself!

This is not recursive behavior, because this is not real C code. What really happens is that calls to the functions shown are *replaced* by the interface code. Nonetheless, it can be thought of as C code when you write your own interfaces.

A second slightly tricky feature concerns the behavior of function calls made within an interface definition. These are of two types:

- Calls to *Insight* interface functions, whose names begin with *iic_*, are detected by the *iic* command and turned into sequences of error checking calls. They are not real function calls in themselves.
- Calls to other functions are made exactly as requested, *with no additional error checking*. This can be a problem if you end up passing a bad pointer to an unchecked library call, which may cause the program to fail before *lnsight* can print an error message.

Note that the iiwhich command is also useful if you want to see what properties of a function are being checked by *Insight*, or if *Insight* knows anything about it. The command

iiwhich foo

shows you the interface for the function foo, if it exists. If no interface exists, no checking will be done on calls to this function unless you write an interface yourself.

Writing simple interfaces

Using iiwhich can save you a lot of time. Before starting to write your own interface files, particularly for system functions, you should check that one hasn't

already been defined. Then, if you can think of a common function that operates in a similar way to the function you're trying to interface, start by copying its definition and modifying it. In either case, you must understand the way that the interfaces work, and to do this, you must first understand their goal.

The malloc function returns blocks of memory, and we need to tell *Insight* about the size and location of such blocks. This is the reason for the call to iic_alloc at line 9 in Figure 6. This is the interface function that tells *Insight* to record the fact that a block of uninitialized memory of the given size has been allocated. From then on, references to this block of memory will be understood properly by *Insight*.

Similarly, the purpose of memcpy is to take a number of bytes from one particular location and copy them to another. This activity is indicated by the call to the interface function *iic_copy* at line 32 of Figure 6. *Insight* uses this call to understand that two memory regions of the indicated size will be read and written, respectively.

The other code shown in the interface descriptions is used to check that parameters lie in legal ranges and is used to provide additional error checking.

Using interfaces

To use an interface, we first compile it with the *Insight* interface compiler, iic. If, for example, we put the interface for the lib_gimme function, shown on page 92, in a file called gimme_i.c, we would use the command

```
iic gimme_i.c
```

This results in the file gimme_i.tqs, which can be passed to *Insight* on the command line as follows:

insight -c gimme_i.tqs wilduse.c
insight -o wild wilduse.o mylib.a

in which we assume that the library containing the actual code for the lib_gimme routine is called mylib.a.

An additional example of how to use an interface can be found earlier in this section on page 95.

The basics for using an interface, therefore, are to:

- Compile the interface with iic.
- Recompile your program.

Note that you don't have to limit yourself to a single interface per source file. If you are preparing an interface module for an entire library, or a source file with multiple functions, you can put them all into the same interface description file.

Similarly, you don't have to pass all the names of your compiled interface modules on the insight command line every time. You can add lines to your .psrc files that list interface modules as follows

```
insure++.interface_library /usr/trf/mylib.tqs
insure++.interface_library /usr/local/ourlib.tqs
```

Ordering of interfaces

Files containing compiled interface definitions can be placed in any directory. *Insight* can be told to use such files in various ways, and processes them according to the following rules:

- If a standard library interface exists it is processed first.
- Interfaces specified in interface_library statements in configuration (.psrc) files are processed next, potentially overriding standard library definitions.
- Interface modules (i.e., files with the suffix .tqs or .tqi) specified on the insight command line override any other definitions.

Later definitions supercede earlier ones, so you can make a local definition of a library function and it will override the standard one in the library.

To see which interface files will be processed, and in which order, you can execute the command

iiwhich -l

which lists all the standard library files for your system, and then any indicated by interface_library commands in configuration files.

To find a function in an interface library, you can use the iiwhich command as already described. To list the contents of a particular TQS file, use the iiinfo command.

Working on multiple platforms or with multiple compilers

Many projects involve porting applications to several different platforms or the use of more than one compiler. *Insight* deals with this by using two built-in variables, which denote the machine architecture on which you are running and the name of the compiler you are using. You can use these values to switch between various combinations, each specific to a particular machine or compiler.

For example, environment variables, '~'s (for HOME directories) and the '%' notation described on page 122, are expanded when processing filenames, so the command

```
interface_library $HOME/insight/%a/%c/foo.tqs
```

loads an interface file with a name such as

```
/usr/me/insight/lynx_x86/gcc/foo.tqs
```

in which the environment variable HOME has been replaced by its value and the '%a' and '%c' macros have been expanded to indicate the architecture and compiler name in use. This allows you to load the appropriate TQS files for the architecture and compiler that you are using.



One problem to watch out for occurs when you switch to a compiler for which *Insight* supplies no interface modules. In this case, you will see an error message during compilation. Several work-arounds are possible as described in the FAQ (FAQ.txt).

Common interface functions

Most definitions need only a handful of interface functions of which we've already introduced the most common:

void i	<pre>ic_alloc(void *ptr,unsigned long size); Declares a block of dynamically allocated, uninitialized, memory.</pre>
void i	ic_source(void *ptr, unsigned long size); Declares that a block of memory is read.
void i	<pre>ic_sourcei(void *ptr, unsigned long size); Declares that a block of memory is read and also checks that it is completely initialized.</pre>
void i	<pre>ic_dest(void *ptr, unsigned long size); Declares that a block of memory is modified.</pre>

- void iic_error(int code, char *format, ...);
 Causes an error to be generated with the indicated error code.

Subsequent arguments are treated as though they were part of the printf statement.

Other commonly occurring functions are listed below together with examples of system calls that use them. You can use the *iiwhich* command on the listed functions to see examples of their use.

```
int iic_string(char *ptr, unsigned long size);
    Declares that the argument should be a NULL terminated
    character string. This is used in most of the string handling
    routines such as strcpy, strcat, etc. The second argument
    is optional, and can be used to limit the check to at most size
    characters.
```

- void iic_alloci(void *ptr, unsigned long size); Declares a block of dynamically allocated, initialized memory such as might be returned by calloc.
- void iic_allocs(void *ptr, unsigned long size); Declares a pointer to a block of statically allocated memory. Used by functions that return pointers into static strings.ctime and getenv are examples of system calls that do this.
- void iic_unalloc(void *ptr); Declares that the indicated pointer is de-allocated with the system call free.

A complete list of available functions is given in "Interface Functions" on page 359.

Checking for errors in system calls

We can make interfaces even more user-friendly by adding checks for common problems, similar to the user level checks that were discussed in "Code Insertions" on page 85.

For example, malloc can fail. This is the reason for the second branch of the code in line 11 of Figure 6. If the actual call to malloc fails, instead of telling *Insight* about a block of allocated memory with *iic_alloc*, we cause an

Interfaces

Insight error with code RETURN_FAILURE and the error message shown. This, in turn, will cause a message to be printed (at runtime) whenever malloc fails and the RETURN_FAILURE error code has been unsuppressed. (See "Enabling error messages" on page 40.)

Similarly, memcpy can cause undefined behavior when given perfectly valid buffers that happen to overlap. We check for this case in the code at line 20, and again, cause an *Insight* error if a problem is detected.

This method provides a very powerful debugging technique, which is used extensively in the interface files supplied with *Insight*. Since the RETURN_FAILURE error code is suppressed by default, you will normally not be bothered by messages when system calls fail. The assumption is that the user application is going to deal with the problem. In fact, it may require certain system calls to fail in order to work properly. However, when particularly nasty bugs appear, it is often useful to enable the RETURN_FAILURE error category to look for cases where system calls fail "unexpectedly" and are not being handled correctly by the application. Errors such as missing files (causing fopen to fail) or insufficient memory (malloc fails) can then be diagnosed trivially.

Using Insight in production code

A particularly powerful application of the technique described in the previous section is to make two different versions of your application.

- One with full error checking.
- One without *Insight* at all.

The first of these is used during application development to find the most serious bugs. The second is the one that will be used in production and shipped to customers.

When you or your customer support team is faced with a problem, they can run this code with the RETURN_FAILURE error class enabled and look for "unexpected" failures such as missing files, incorrectly set permissions, insufficient memory, etc.

Advanced interfaces: complex data types

The interfaces that have been considered so far are simple in the sense that their behavior is determined by their arguments in a straightforward manner.

To show a more complex example, consider the following data structure

```
struct mybuf {
    int len;
    char *data;
};
```

This data type could be used to handle variable length buffers. The first element shows the buffer length and the second points to a dynamically allocated buffer.

The code which allocates such an object might look as follows:

Similarly, we might define operations on a struct mybuf that work in quite complex ways on its data.

To build an interface description of the mybuf_create function which detailed all its behavior would require the following code

```
struct mybuf *mybuf_creat(n)
    int n;
{
    struct mybuf *b;
    b = mybuf_creat(n);
    if(b) {
        iic_alloci(b, sizeof(*b));
        if(b->data)
            iic_alloc(b->data, b->len);
    }
    return b;
}
```

Note how the structure of the interface description follows that of the original source.

This matching would be seen in the interface descriptions of all the other functions that operate on the struct mybuf data type, too. In fact, the interface description would probably end up looking quite a lot like the source code!

There are basically three approaches to dealing with this problem:

- Forget the interface entirely and actually process the real source code with insight and link it in the normal manner.
- "Go deep" and define an interface that mimics all of the details of the interface, including all the operations on the internal structure elements.
- "Go opaque" and build an interface that defines some levels of the functions without necessarily going into details of their action.

Each of these is a good approach in a different situation.

The first approach, process the actual source code, is the best in terms of accuracy and reliability. Given the original source code, *Insight* will have complete knowledge of the workings of the code and will be able to check every detail itself.

The second approach is best when the source code is unavailable but you still want to check every detail of your program's interaction with the affected routines. It can be implemented only if you have intimate knowledge of how the routines work, since you will have to use the interface functions to mimic the actions of the functions on the individual elements of the struct mybuf.

The third approach is appropriate when you are sure that the functions themselves work correctly. Perhaps, for example, you've been running *lnsight* on their source code at some earlier date and you know that they are internally consistent and robust. In this case, you may want to increase the performance of the rest of your program by checking the high level interface to the routines, but not their internal details.

Another reason for adopting this last approach might be that you actually don't know the details of the functions involved and might not be able to duplicate their exact behavior. A good example would be building an interface to a third party library. You have clear definitions of the upper level behavior of the routines, but may not know how they work internally.

The first and second approaches have already been discussed. The third approach is easily achieved by doing nothing - *Insight* will recognize that the data type has not been declared in detail and should therefore not be checked in detail. You can choose for yourself which fields to declare in detail and which to ignore.

Interface esoterica

Since it is possible to express a wide range of actions in C, interface files must have correspondingly sophisticated capabilities in order to define their actions and check their validity.

One of these features was seen in the previous section: the iic_startup function. This function can be defined in any interface file and contains calls to interface functions that will be made before calling *any* of the other functions

defined in the interface file. Typically, you will place definitions and initializations of known global or external variables in this function.

Note that each interface file may have its own iic_startup.

Variable argument lists are dealt with by using the pre-defined variable

___dots___. For example, the interface specification for the standard system call printf is

```
int printf(char *format, ...)
{
    iic_string(format);
    iic_output_format(format);
    return(printf(format, __dots__));
}
```

Checking of printf and scanf style format strings is done with the iic_output_format and iic_input_format routines. These check that arguments match their corresponding format characters. iic_strlenf returns the length of a string after its format characters have been expanded and can be used to check that buffers are large enough to hold formatted strings.

A complete list of interface functions can be found in "Interface Functions" on page 359.

Callbacks

In many programming styles, such as programming in the X Window System or when using signal handlers, functions are registered and are then "called-back" by the system. Often the user program contains no explicit calls to these functions.

If the callback functions use *only* variables that are defined in the user program, nothing unusual will happen, since *lnsight* will understand where all this data came from and will keep track of it properly. In many cases, however, the library

function making the callback will pass additional data to the called function that was allocated internally, which *Insight* never saw.

For example:

- UNIX functions such as qsort and scandir take function pointer arguments which are called-back from within the system function.
- Signal handling functions often pass to their handlers a data structure containing hardware registers and status information.
- The X Window System library often passes information about the display, screen, and/or event type to its callback functions.

In these cases, *lnsight* will attempt to lookup information about these data structures without finding any, which limits its ability to perform strong error checking.



This is not a serious limitation - it merely means that the unknown variables will not be checked as thoroughly as those whose allocation was processed by *Insight*.

If you wish to improve the checking performed by *Insight* in these cases, you can use the interface technology in two different ways:

- You can make interfaces to the functions which install or register the callbacks (with iic_callback) indicating how to process their arguments when the callbacks are invoked.
- You can make interface definitions for your callback functions themselves, adding the keyword iic_body to their definition.

These two options are discussed in the next sections.

Using iic_callback

The first of these approaches is more general, since it allows you to define, in a single interface specification, the behavior of *any* callback which is installed by the function specified. To see how this works, consider the standard utility sorting function, qsort. One of the arguments to this routine is a function pointer that is used to compare pairs of elements during sorting.

The following interface to this function checks that the qsort function does no more than N^2 comparisons, where N is the number of elements (this may or may not be a sensible check, but serves the purpose of explaining callback interfaces):

```
1:
      #include <sys/stdtypes.h>
2:
      #include <math.h>
3:
4:
      static int _gsort_num_comparisons;
5:
6:
      static int _qsort_cb(void *e1, void *e2)
7:
      {
8:
           _gsort_num_comparisons += 1;
9:
           return _qsort_cb(e1, e2);
      }
10:
11:
12:
      void qsort(void *base, size_t nelem,
13:
           size_t width,
14:
           int (*func)(void *, void *))
15:
      {
16:
           iic dest(base, nelem*width);
17:
           iic func(func);
18:
           iic_callback(func, _qsort_cb);
19:
           _gsort_num_comparisons = 0;
20:
           gsort(base, nelem, width, func);
21:
           if (_gsort_num_comparisons >
                               nelem * nelem)
22:
23:
                iic_error(USER_ERROR,
24:
                     "Qsort took %d compares.",
25:
                    _gsort_num_comparisons);
26:
      }
```

The main body of the interface is in lines 16-25.

Line 16 checks that the pointer supplied by the user indicates a large enough region to hold all the data to be sorted, while line 17 checks that the function pointer actually points to a valid function. Line 20 contains the call to the normal qsort function.

The interesting part of the interface is the call to iic_callback in line 18. The two arguments connect a function pointer and a "template", which in interface terms is the name of a previously declared static function; in this case _qsort_cb, declared in lines 6-10. The template tells *lnsight* what to do whenever the system invokes the called-back, user-supplied function. In this particular case, the interface merely increments a counter so we can see how many Times New Roman the callback gets called (note that we set the counter to 0 on line 19 of the qsort interface). In general, you can make any other interesting checks here before or after invoking the callback function.

Notice that once this interface is in use, it automatically processes *any* function that gets passed to the qsort function.

Using iic_body

The second callback option is to define interfaces for each individual function that will be used as a callback.

Consider, for example, the X Window System function XtAddCallback, which specifies a function to be called in response to a particular user interaction with a user interface object. It is quite common for code to contain many calls to this function, for example

> XtAddCallback(widget, ..., myfunc1, ...); XtAddCallback(widget, ..., myfunc2, ...); XtAddCallback(widget, ..., myfunc3, ...).

One solution for this routine would be to provide an *iic_callback* style interface for the XtAddCallback function as described in the previous section.

The second method is to specify interfaces to the called-back functions themselves, with the additional *iic_body* keyword. An interface for the routine myfunc1 might be written as follows:

This interface checks that myfuncl is never passed NULL client_data.

Note that in this scenario you would have to specify three separate interfaces; one each for myfunc1, myfunc2 and myfunc3. (And, indeed, any other functions used as callbacks.)

Which to use: iic_callback or iic_body?

From the previous discussion it might seem that iic_callback should always be preferred over iic_body, since it is more general and less code must be written. Unfortunately, the general iic_callback method has a severe limitation: the code generated by *Insight* when you use iic_callback is good for "immediate use only".

To understand what this means, consider the difference between the two cases already discussed.

- In the qsort example, the iic_callback function made the association between function pointer and template, which was then immediately used by the qsort function. By the time the interface code returns to its caller, the connection between function and template is no longer required.
- In the X Window System example, the callbacks registered by the XtAddCallback function are expected to survive for the remainder of the application (or until cancelled by another X Window System call). Similarly, the connection between function pointer and template is expected to survive as long.

As a consequence, the iic_callback method is only applicable to a small number of circumstances, and in general you must either:

- Use the iic_body method
- Do nothing, and allow *Insight* to skip checks on unknown arguments to callback functions.

Conclusions

Interfaces play an important, but optional, role in the workings of Insight.

If you wish, you can always eliminate error messages about library calls by adding suppress options to your .psrc files and running your program again. This approach has the advantage of being very quick and easy to implement, but discards a lot of information about your program that could potentially help you find errors.

To capture all the problems in your program, you need to use interfaces. *Insight* is supplied with interfaces for all the common functions and quite a few uncommon ones. These are provided in source code form in the directory

 $\tt src.\$ARCH/\$COMPILER$ so that you can look at them and modify them for your particular needs.

The iiwhich command can help you find existing definitions which can then be used as building blocks in making your own interfaces.

If you build an interface to a library that you'd like to share with other users of *Insight*, please send it to us (support@lnxw.com) and we'll make it available.

Part II

LynxInsure++ Reference Guide

Configuration Files

LynxInsure++ programs read options from files called .psrc, which may exist at various locations in the file system. These options control the behavior of Insight and programs compiled with Insight. The files are processed in the order specified below.

Earlier versions of *LynxInsure++* used configuration files called .insight. These files are still supported by this version, but will not be in the next. Any of the options on the following pages can also be used in .insight files, but without the "insure++." prefix. However, we recommend that users move to the newer .psrc files as soon as they can.

• The file .psrc in the appropriate lib and compiler subdirectories of the main *LynxInsure++* installation directory, e.g.

```
/usr/tools/lynxinsure++/lib.lynx_x86/gcc/.psrc
```

or

/usr/tools/lynxinsure++/lib.lynx_ppc/gcc/.psrc

- The file .psrc in the main installation directory.
- A file .psrc in your \$HOME directory, if it exists.
- A file .psrc in the current working directory, if it exists.
- Files specified with the -Zop switch and individual options specified with the -Zoi switch to the insight command in the order present on the command line.

In each case, options found in later files override those seen earlier. All files mentioned above will be processed and the options set before any source files are

processed. You can also override these options at runtime by using the _Insight_set_option function.

Typically, compiler-dependent options are stored in the first location, site-dependent options are stored in the second location, user-dependent options are stored in the third location, and project-dependent options are stored in the fourth location. -Zop is commonly used for file-dependent options, and -Zoi is commonly used for temporary options.

Format

LynxInsure++ configuration files are simple ASCII files created and modified with a normal text editor.

Entries which begin with the character '#' are treated as comments and ignored, as are blank lines.

All keywords can be specified in either upper or lower case, and embedded underbar characters ('_') are ignored. Arguments can normally be entered in either case, except where this has specific meaning, such as in directory or file names.

If a line is too long, or would look better on multiple lines, you can use the ' $\$ ' character as a continuation line.

Working on multiple platforms or with multiple compilers

Many projects involve porting applications to several different platforms or the use of more than one compiler. *Lynxlnsure++* deals with this by using two built-in variables, which denote the machine architecture on which you are running and the name of the compiler you are using. Anywhere that you would normally specify a pathname or filename, you can then use these values to switch between various options, each specific to a particular machine or compiler.

Configuration Files

For example, environment variables, '~'s (for HOME directories) and the '%' notation described on page 122 are expanded when processing filenames, so the command

interface_library \$HOME/insure/%a/%c/foo.tqs

loads an interface file with a name such as

/usr/me/insure/lynx_x86/gcc/foo.tqs

in which the environment variable HOME has been replaced by its value and the '%a' and '%c' macros have been expanded to indicate the architecture and compiler name in use.

There is one additional comment that must be made here. In the compiler-default .psrc files, there are several interface_library options of the form

Insure++.InterfaceLibrary
\$PARASOFT/lib.%a/%c/builtin.tqi \
\$PARASOFT/lib.%a/libtqsiic%c.a

Despite appearances, the PARASOFT used above is not a true environment variable. If the PARASOFT environment variable is not set by the user, it will be expanded automatically by *Insight* itself.

Option values

The following sections describe the interpretation of the various parameters. They are divided into two classes: compile time and runtime. Modifying one of the former options requires that files be recompiled before it can take effect. The latter class merely requires that the program be executed again.

Some options have default values, which are printed in the following section in **boldface**.

Filenames

A number of the *LynxInsure*++ options can specify filenames for various configuration and/or output files. You may either enter a simple filename or give a template which takes the form of a string of characters with tokens such as "%d", "%p", or "%V" embedded in it. Each of these is expanded to indicate a certain property of your program as indicated in the following tables. The first table lists the options that can be used at both compile and runtime.

Key	Meaning		
%a	Machine architecture on which you are running, e.g., lynx_x86, lynx_ppc etc.		
%C	Abbreviated name of the compiler you are using, e.g. gcc.		
%r	<i>LynxInsure</i> ++ version number, e.g. 4.0		
۶R	<i>LynxInsure++</i> version number without '.' characters, e.g., version 4.0 becomes 40		
%t	.tqs file format version number, e.g., 3.2.0		
8T	Similar to '%t' but with '.' characters removed		

Key	Meaning
%d	Time of program compilation in format: YYMMDDHHMMSS
%D	Time of program execution in format: YYMMDDHHMMSS
%n	Integer sufficient to make filename unique, starting at 0
%p	Process I.D.
%v	Name of executable
%V	Directory containing executable

This second table lists the tokens available only at runtime.

Thus, the name template

insure++.report_file %v-errs.%D

when executed with a program called foo at 10:30 a.m. on the 21st of March 1993, might generate a report file with the name

foo-errs.930321103032

(The last two digits are the seconds after 10:30 on which execution began.)

You can also include environment variables in these filenames so that

\$HOME/reports/%v-errs.%D

generates the same filename as the previous example, but also ensures that the output is placed in the reports sub-directory of the user's HOME.

Options at runtime and compile time

Several of the *LynxInsure++* options have effects during both compilation and program execution. When the option is active is controlled by an extra qualifier keyword as shown in the examples below.

```
insure++.runtime.suppress READ_NULL
```

suppresses errors in the READ_NULL class during program execution. An error in this class detected during compilation would still be reported.

Similarly,

insure++.compile.unsuppress BAD_PARM(sign)

enables the display of this error category during compilation, but not during program execution. Compile time options also apply at link time.

If you wish to apply the same option to both compilation and execution, simply omit the qualifier.

```
insure++.suppress EXPR_NULL
```

Using -Zop and -Zoi

On the command line, the -Zop and -Zoi options are processed from left to right, *after* all other .psrc files, and *before* processing any source code. Therefore, the following command line would tell *Insight* to compile all the files with the cc compiler.

```
insight -Zoi "compiler gcc" -o foo foo.c
    -Zop foo.def foo2.c -Zoi "compiler g++"
    foo3.c -Zoi "compiler cc"
foo.def:
compiler CC
```

Compiled-in options

Insight now encodes certain options at compile-time into the actual binary that is built. Basically, *Insight* uses the information available at compile time, e.g. compiler name or executable name, and encodes a .psrc option into the binary itself. This option can be overridden in a .psrc file using the ! character. For example, if you build your executable with one name and run it in another directory or with a different name, you could use an option like

```
!exename /home/user/tmp/bar
```

to override the option inside the binary.

Options used by Insight

Compiling/linking

insure++.auto_expand [all|off|on]

Specifies how *Insight* should treat suspected "stretchy" arrays. See ""Stretchy" arrays" on page 41 for a discussion of stretchy arrays, and the table below for explanations of the allowed keywords for this option. Multi-dimensional arrays are never automatically expanded. To tell *Insight* that a specific array is stretchy, use the expand option (see page 134).

Keyword	Meaning
all	All arrays at the end of structs, classes, and unions are treated as stretchy, regardless of size
off	No automatic detection of stretchy arrays
on	If the last field of a struct, class, or union is an array and has no size, size 0, or size 1, it is treated as stretchy. Note that only some compilers allow 0 or empty sizes, but size 1 is very common for stretchy arrays

insure++.c_as_cpp [on|off]

Specifies whether files with the .c extension should be treated as C++ source code. With this option off, *lnsight* will treat files with the .c extension as C code only. If you use C++ code in .c files, you should turn this option on.



- insure++.checking_uninit [on | off]
 Specifies that the code to perform flow-analysis and checking
 for uninitialized variables should not be inserted. Runtime
 uninitialized variable checking is then limited to uninitialized
 pointer variables (See page 19). See page 142 for the runtime
 effects of this option.
- insure++.compiler compiler_name

Specifies the name of an alternative compiler, such as gcc. If your new compiler is not recognized by *Insight*, you may have to set the compiler_acronym option. This option overrides all other compiler_* options: compiler_acronym, compiler_c, compiler_cpp, and

compiler_default. The indicated compiler will be called every time insight is called.

insure++.compiler_acronym abbreviation

Specifies the colloquial name of an alternative compiler, such as gcc. This name is used to locate the appropriate .psrc files and TQS library modules. It does not indicate which compiler will actually be called to compile source files (see the other compiler_* options). This option overrides the compiler_c, compiler_cpp, and compiler_default options. In addition, this option must be placed *after* the active compiler option. The order must be

compiler c89 compiler_acronym cc

and not vice versa.

insure++.compiler_c C_compiler_name Specifies the name of the default C compiler, such as gcc. This compiler will be called for any .c files. The default is cc. This option is overridden by the compiler and

compiler_acronym options.

<pre>insure++.compiler_cpp C++_compiler_name Specifies the name of the default C++ compiler, such as g++. This compiler will be called for any .cc, .cpp, .cxx, and .C files. The default is platform dependent: g++ for LynxOS. This option is overridden by the compiler and compiler_acronym options.</pre>	
<pre>insure++.compiler_default [c cpp] Specifies whether the default C or C++ compiler should be called to link when there are no source files on the link line. This option is overridden by the compiler and compiler_acronym options.</pre>	CH)
<pre>insure++.compiler_deficient [all address cast enum member_pointer scope_resolution static_temps struct_offset types no_address no_cast no_enum no_member_pointer no_scope_resolution no_static_temps no_struct_offset no_types none]</pre>	C++

Specifies which features are not supported by your compiler. The default is compiler-dependent.

Keyword	Meaning	
all	Includes all positive keywords	
address/no_address		
cast/no_cast		
enum/no_enum		
member_pointer/no_member_pointer		
<pre>scope_resolution/no_scope_resolution</pre>		
static_temps/no_static_temps		

Keyword	Meaning	
struct_offset/no_struct_offset		
types/no_types		
none	Compiler handles all cases	

Different compilers require different levels of this option as indicated in the compiler-specific README files and in (\$INSIGHT)/lib.(\$ARCH)/\$compiler.

```
insure++.compiler_fault_recovery [off|on]
```

This option controls how *Insight* recovers from errors during compilation and linking. With fault recovery on, if there is an error during compilation, *Insight* will simply compile with the compiler only and will not process that file. If there is an error during linking, *Insight* will attempt to take corrective action by using the -Zsl and -Zlh options. If this option is turned off, *Insight* will make only one attempt at each compile and link.

- insure++.compiler_fault_recovery_banner [off|on]
 With this option on, Insight will print a banner when the fault
 recovery system is invoked while processing a source file (see
 compiler_fault_recovery).

insure++.compiler_keyword

[* | const | inline | signed | volatile] keyword Specifies a new compiler keyword (by using the *) or a different name for a standard keyword. For example, if your compiler uses ____const as a keyword, use the option

compiler_keyword const __const

insure++.compiler_options keyword value Specifies various capabilities of the compiler in use, as described in the following table.

Keyword	Value	Meaning
ansi	None	Assumes compiler supports ANSI C (default)
bfunc <type></type>	Function name	Specifies that the given function is a "built-in" that is treated specially by the compiler. The optional type keyword specifies that the built-in has a return type other than int. Currently, only long, double, char *, and void * types are supported.
btype	Type name	Specifies that the given type is a "built-in" that is treated specially by the compiler
bvar <type></type>	Variable name	Specifies that the given variable is a "built-in" that is treated specially by the compiler. The optional type keyword specifies that the built-in has a return type other than int. Currently, only long, double, char *, and void * types are supported.

Keyword	Value	Meaning
	Integer	Specifies how the compiler treats the '\x' escape sequence. Possible values are
		0 treat '\x' as the single character 'x' (Kernighan & Ritchie style)
esc_x		-1 treat as a hex constant. Consume as many hex digits as possible
		>0 treat as a hex constant. Consume at most the given number of hex digits
	for_scope nested notneste d optional	Specifies how for(int i;;) is scoped. Possible values are
		nested New ANSI standard, always treat as nested.
for_scope		notnested Old standard, never treat as nested.
		optional New standard by default, but old-style code is detected and treated properly (and silently)
knr	None	Assumes compiler uses Kernighan and Ritchie (old-style) C
loose	None	Enables non-ANSI extensions (default)
namespaces	None	Specifies that namespace is a keyword (default)

Keyword	Value	Meaning
nonamespaces	None	Specifies that namespace is not a keyword
promote_long	None	Specifies that integral data types are promoted to long in expressions, rather than int
sizet	d, ld, u, lu	Specifies the data type returned by the sizeof operator, as follows: d=int, ld=long, u=unsigned int, lu=unsigned long.
strict	None	Disables non-ANSI extensions (compiler dependent)
xfunctype	Function name	Indicates that the named function takes an argument which is a data type rather than a variable (e.g., alignof)

insure++.compiler_skipflags flags

Normally, *Insight* adds its checks to your code and then invokes the normal compiler to compile the modified code. If any of the flags on this list is seen on the insight command line, the first step is skipped and the file is passed directly to the compiler without modification.

insure++.directive_ignore string

Some preprocessors print "#ident" directives which they are then unable to process themselves. If this is the case, this option can be used to tell *Insight* to strip out the directive before passing the file back to the compiler. Currently, the only supported string is indent (note that the # character is not given as part of the argument to directive_ignore).

insure++.dynamic_linking [on|off]

By default, *Insight* links its libraries dynamically or statically according to the current link options. Setting this option to off tells *Insight* not to allow its libraries to be linked dynamically, even though user and/or system libraries may still be linked dynamically. Some (Linux, SCO, SGI, Solaris 2.X) platforms require that the <install_dir>/lib.\$ARCH directory be added to their LD_LIBRARY_PATH environment variable for dynamic linking to be used. A warning that static linking will be used will be printed at link time if this is not done. This option is the opposite of static_linking. (See page 139)

insure++.error_format string

Specifies the format for error message banners generated by *Insight*. The string argument will be displayed as entered with the macro substitutions taking place as shown in the following table. The string may also contain standard C formatting characters, such as '\n'. (For examples, see page 32)

Key	Expands to	
%C	Error category (and sub-category if required)	
%d	Date on which the error occurs (DD-MON-YY)	
%f	Filename containing the error	
۶F	Full pathname of the file containing the error	
%h	Name of the host on which the application is running	
%1	Line number containing the error	
۶p	Process ID of the process incurring the error	
۶t	Time at which the error occurred (HH:MM:SS)	

insure++.expand subtypename

Specifies that the named structure element is "stretchy". See ""Stretchy" arrays" on page 41 for a discussion of stretchy arrays. See also the auto_expand option on page 126 for details on automatic detection and handling of stretchy arrays.

insure++.file_ignore string

Specifies that any file which matches the string will not be processed by *Insight*, but will be passed straight through to the compiler. The string should be a glob-style regular expression. This option allows you to avoid processing files that you know are correct. This can significantly speed up execution and shrink your code.

insure++.function_ignore file::function_name This option tells *Insight* not to instrument the given function (the file qualifier is optional). This is equivalent to turning off the checking for that routine. If the function in question is a bottle-neck, this may dramatically increase the runtime performance of the code processed with *Insight*. function_name can now (version 3.1 and higher) accept the * wildcard. For example, the option

insure++.function_ignore foo*

turns off instrumentation for the functions foo, foobar, etc.

insure++.header_ignore string

Specifies that any function in the filename specified by the string will not be instrumented by *Insight*. The string should be a glob-style regular expression and should include the full path. This option allows you to avoid doing runtime checking in header files that you know are correct. This can significantly speed up execution and shrink your code. Please note, however, that the file must still be parsed by *Insight*, so this option will not eliminate compile-time warnings and errors, only runtime checking.

```
insure++.init_extension [c|cc|C|cpp|cxx|c++]
This option tells Insight to use the given extension and
language for the Insight initialization code source file. The
extension can be any one of the Insight-supported extensions:
c (for C code) or cc, C, cpp, cxx, or c++ (for C++ code). This
option need only be used to override the default, which is the
extension used by any source files on the insight command
line. If there are no source files on the command line, e.g. a
separate link command, Insight will use a c extension by
default.
```

```
C++
```

Specifies for which functions to use standard interfaces. The standard interfaces assume that new and delete behave like the global new and delete in allocating a block of memory. If your functions adhere to those guidelines, you can specify use of the standard interfaces with this option.

Keyword	Meaning
all/*	Includes alloc and ::alloc
alloc	Includes new and delete
new	Assume all member news are "standard"
delete	Assume all member deletes are "standard"
::alloc	Includes ::new and ::delete
::new	Assume global new is "standard"
::delete	Assume global delete is "standard"
off/none	Assume nothing about new and delete

```
insure++.interface_disable key
```

This option tells *lnsight* not to use the interfaces specified by the key. The interfaces will then not be inserted during instrumentation at compile-time. The key can be obtained by looking in the compiler default .psrc file (see page 119) for the interface_library option specifying the interfaces you wish to disable and removing the lib prefix and the .tqi file extension. For example, to turn off the C library interfaces, use the option

interface_disable c

insure++.interface_enable key

This option tells *Insight* to use the interfaces specified by the key. The interfaces will then be inserted during instrumentation at compile-time. The key can be obtained by looking in the compiler default .psrc file (see page 119) for the interface_library option specifying the interfaces you wish to enable and removing the lib prefix and the .tqi file extension. For example, to turn on the C library interfaces, use the option

interface_enable c

- insure++.interface_ignore function_name
 This option tells Insight not to use its interface for
 function_name.
- insure++.interface_library file1, file2, file3, ... Specifies Insight interface modules to be used on each compile. Equivalent to specifying the list on the insight command line. Filenames may include environment variables and Insight macros to help cross-platform development as described on page 120.

insure++.interface_reset

Turns off all interfaces up to this point in the .psrc file. Additional interface_library options can be used after this line to add back certain interfaces. insure++.interface_statics [**on**|off]

This option controls interface checking on static functions. If you want to have static functions with the same names as functions for which there are interfaces (e.g. write), you can turn off interface checking for these static functions by setting this option to off.

- insure++.linker linker_name Specifies the name of an alternative linker. This only applies if you are using the ins_ld command.
- insure++.linker_dynlib_flag flag This option is for internal use only.
- insure++.linker_source source_code
 This option tells *lnsight* to add the given code to its
 initialization file. This can help eliminate unresolved symbols
 caused by linker bugs.
- insure++.linker_stub symbol_name This option tells *Insight* to create and link in a dummy function for the given symbol_name. This can help eliminate unresolved symbols caused by linker bugs.
- insure++.malloc_replace [**on**|off]

If on, *Insight* links its own version of the dynamic memory allocation libraries. This gives *Insight* additional error detection abilities, but may have different properties than the native library (for example, it will probably use more memory per block allocated). Setting this option to off links the standard library and removes the "high water mark" entry from the report summary.

- insure++.object_ignore string Any object whose name matches the string will not be processed by *Insight*. The string should be a glob-style regular expression.
- insure++.password arg1 arg2 arg3 Used for internal maintenance. This option should not be added or modified by hand. Licenses should be managed with pslic.

Configuration Files

insure++.post_compile_command command_string This option is for internal use only.
insure++.pragma_ignore string Any pragma which matches the string will be deleted by <i>Insight</i> . The string should be a glob-style regular expression.
insure++.pre_compile_command command_string This option is for internal use only.
insure++.preprocessor command_string This option is for internal use only.
<pre>insure++.preprocessor_flag flag Specifies a flag or flags that can safely be passed to the preprocessor. Any flags on insight command lines that are not listed in a preprocessor_flag statement will be stripped from the command before invoking the preprocessor. The list of pre-processor flags is usually maintained in the file</pre>
<install_dir>/lib.\$ARCH/\$COMPILER/.psrc</install_dir>
Flags specified by this option will be passed to the preprocessor <i>only</i> , unless they are also specified in a preprocessor_propagate_flag option.
<pre>insure++.preprocessor_propagate_flag flag Specifies a flag or flags that should be passed to both the preprocessor and the compiler. If the flag is not listed in a preprocessor_flag option, this option will be ignored.</pre>
registertool Insure++ version Used for internal maintenance. This option should not be modified.
<pre>insure++.rename_files [on off] Normally, Insight creates an intermediate file which is passed to the compiler. In some cases, this may confuse debuggers. If this is the case, you can set this option Insight will then rename the files during compilation so that they are the same. In this case, an original source file called foo.c would be renamed</pre>

foo.c.ins_orig for the duration of the call to *Insight*.

insure++.report_banner [on | off] Controls whether or not a message is displayed on your terminal, reminding you that error messages have been redirected to a file. (See page 30)

insure++.report_file [filename|insra|stderr]
Specifies the name of the report file. Environment variables and
various pattern generation keys may appear in filename.
(See page 123) Use of the special filename insra tells Insight
to send its output to Insra.

insure++.sizeof type value

This option allows you specify data type sizes which differ from the host machine, which is often necessary for cross compilation. value should be the number sizeof(type) would return on the target machine. Allowed type arguments are char, double, float, int, long, long double, long long, short, and void *.

- insure++.split_compile_link [on|off]
 This option is for internal use only.
- insure++.stack_internal [on|off]

If you are using the symbol_table off runtime option (see page 150), you can set this option to on and recompile your program to get filenames and line numbers in stack traces without using the symbol table reader.

insure++.static_linking [on|**off**]

By default, *Insight* links its libraries dynamically or statically according to the current link options. Setting this option to on forces *Insight*'s libraries to be linked statically, even though user and/or system libraries may still be linked dynamically. This option is the opposite of dynamic_linking. (See page 133)

insure++.stdlib_replace [on|off]

Links with an extra *Insight* library that checks common function calls without requiring recompilation. This is useful for finding bugs in third-party libraries or for quickly checking your program without fully recompiling with *Insight*.

```
insure++.suppress code
Suppresses compile time messages matching the indicated error
code. Context sensitive suppression does not apply at compile
time (see page 37, et seq).
insure++.suppress_output string
Suppresses compile time messages including the indicated error
string (see page 40). For example, to suppress the warning:
        [foo.c:5] Warning: bad conversion in
        assignment: char * = int *
        >> ptr = iptr;
```

add the following line to your .psrc file.

suppress_output bad conversion in assignment

```
insure++.suppress_warning code
```

Suppresses C++-specific compile time messages matching the indicated warning code (see page 40). code should match the numerical code *Insight* prints along with the warning message you would like to suppress. The codes correspond to the chapter, section, and paragraph(s) of the draft ANSI standard on which the warning is based. For example, to suppress the warning:

Warning:12.3.2-5: return type may not be specified for conversion functions

add the following line to your .psrc file.

```
suppress_warning 12.3.2-5
```

insure++.temp_directory path

Specifies the directory where *Insight* will write its temporary files, e.g. /tmp. The default is the current directory. Setting path to a directory local to your machine can dramatically improve compile-time performance if you are compiling on a remotely mounted file system.

insure++.threaded_runtime [on|off]
Specifies which Insight runtime library will be used at link
time. This option should be turned on before linking threaded
programs with Insight.

insure++.uninit_flow [1|2|3|...|100|...|1000] When Insight is checking for uninitialized memory, a lot of the checks can be deduced as either correct or incorrect at compile time. This value specifies how hard Insight should try to analyze this at compile time. A high number will make Insight run slower at compile time, but will produce a faster executable. Values over 1000 are not significant except for very complicated functions.

insure++.unsuppress code Enables compile time messages matching the indicated error code. Context sensitive suppression is not supported at compile time (see page 40, *et seq*).

insure++.unused_global_inline [keep|check|delete]
This option tells Insight what to do with unused global in-line
functions.

Keyword	Meaning
check	keep function and check
delete	delete function from code
keep	keep function, don't check



insure++.unused_member_inline [keep|check|delete]
This option tells Insight what to do with unused member in-line
functions. See above table for explanations of the options.

```
insure++.virtual_checking [on | off]
Specifies whether VIRTUAL_BAD error messages will be
generated. See page 310 for more information about this error
message.
```



Running

```
insure++.assert_ok filename::function
   Specifies that the return value of the given function (the file
   qualifier is optional) should be treated as an opaque object and
   not checked for errors (see page 41). This is primarily useful for
   eliminating errors reported in third-party libraries.
```

```
insure++.checking_uninit [on | off]
```

If set to off, this option specifies that the code to perform flow-analysis and checking for uninitialized variables should not be executed, if present. See page 127 for the compile time effects of this option. Runtime uninitialized variable checking is then limited to uninitialized pointer variables (see page 19).

insure++.checking_uninit_min_size [1|2|3|...]
Specifies the minimum size in bytes of data types on which
Insight should perform full uninitialized memory checking.
The default is 2, which means that chars will not be checked
by default. Setting this option to 1 will check chars, but may
result in false errors being reported. These can be eliminated by
using the checking_uninit_pattern option to change
the pattern used (see below).

- insure++.checking_uninit_pattern pattern Specifies the pattern to be used by the uninitialized memory checking algorithm. The default is deadbeef.pattern must be a valid, 8-digit hexadecimal value.
- insure++.checking_uninit_stack_scribble [on|off]
 Specifies extra uninitialized memory checking on the stack.
 This checking is not compatible with all compilers. If you get
 unusual core dumps after turning this option on, it is not
 compatible with your compiler and should be turned off.



insure++.demangle [off|on|types|full_types]
 Specifies the level of function name demangling in reports
 generated by Insight. If you have a function

void func(const int)

you will get the following results:

Keyword	Result
off	funcFCi
on	func
types	func(int)
full_types	<pre>func(const int)</pre>

!insure++.demangle_method [filter <filtname>|CC|gcc] Specifies compiler-specific algorithm for demangling function names. Currently supported compiler algorithms are CC and gcc. If you are using a different compiler, *Insight* understands most other demangling formats as well. The filter <filtname> option allows the use of the external demangler filtname. The default is compiler-dependent. See the compiler level .psrc file, which is in the directory lib.\$ARCH/\$COMPILER. This aprilor is a compiled in action as you will need to propord

This option is a compiled-in option, so you will need to prepend a ! to the option in a .psrc file to change the setting at runtime. See page 125 for more details.

insure++.error_format string

Specifies the format for error message banners generated by *lnsight*. The string argument will be displayed as entered with the macro substitutions taking place as shown in the table on page 133. The string may also contain standard C formatting characters, such as '\n'. (For examples, see page 32.)

!insure++.exename [<short_name>] filename Specifies the name of the executable, possibly with the path. This may be necessary to read the symbol table if *lnsight* cannot find the executable. You will need to use the ! character with this option to override the compiled-in exename option built into the binary at compile-time. (see page 125) There are two ways to use this option. The simplest is to omit the short_name argument and just specify the executable name with the path of the executable. For example, if you have compiled a file called foo.c into an executable named foo in the /usr/local directory, the correct exename option would look like:

!insure++.exename /usr/local/foo

Using the second option, you can specify the location of more than one executable. The short_name must be the name of executable *when it was linked*. The filename must be the full path and current name of the executable. For example, if you have built foo as above and also a program called bar (which was moved to your home directory and changed to foobar), you might use exename options like:

```
!insure++.exename foo /usr/local/foo
!insure++.exename bar ~/foobar
```

```
insure++.exit_hook [on off]
```

Normally, *Insight* uses the appropriate atexit, onexit, or on_exit function call to perform special handling at exit. If for some reason, this is a problem on your system, you can disable this functionality via the exit_hook option.

```
insure++.exit_on_error [0|1|2|3|...]
```

Causes the user program to quit (with non-zero exit status) after reporting the given number of errors. The default is 0, which means that all errors will be reported and the program will terminate normally.

insure++.exit_on_error_banner [on | off]

Normally, when *Insight* causes your program to quit due to the exit_on_error option, it will print a brief message like the following:

** User selected maximum error count reached: 10. Program exiting. **

Setting this option to off will disable this message.

insure++.free_delay [0|1|2|3|...|119|...]
This option controls how long the LynxInsure++ runtime holds
onto "free'd" blocks before allowing them to be reused. This
is not necessary for error detection, but can be useful in
modifying the behavior of your program for stress-testing. The
number represents how many free'd blocks are held back at a
time - large numbers limit memory reuse, and 0 maximizes
memory reuse. Please note that this option is only active if

malloc replace was on during linking.

insure++.free_pattern pattern

Specifies a pattern that will be written on top of memory whenever it is freed. This pattern will be repeated for each byte in the freed region (this option is available only if malloc_replace was on at compile time). The default is 0, which means no pattern will be written.



On some systems whose libraries assume freed memory is still valid, this may cause your program to crash.

insure++.free_trace [-1|0|1|2|3|...|10|...]

Specifies the maximum number of levels to track the stack whenever a block of dynamic memory is freed. Setting this option to a non-zero value tells *lnsight* to include a description of the function call stack to at most the given depth whenever an error associated with the block is reported. Setting the value to 0 suppresses deallocation stack tracing, while the value -1 traces the stack back to the main routine.

insure++.ignore_wild [on|off]
 Specifies whether Insight will do checking for wild pointers.
 Turning this option on turns off wild pointer checking.

insure++.leak_combine [none|trace|location]
Specifies how to combine leaks for the memory leak summary
report. Combining by trace means all blocks allocated with
identical stack traces will be combined into a single entry.
Combining by location means all allocations from the same
file and line (independent of the rest of the stack trace) will be
combined. none means each allocation will be listed
separately.

- insure++.leak_ignore arguments
 This option is for internal use only.
- insure++.leak_search [on | off]
 Specifies additional leak checking at runtime before a leak is
 reported. Requires that the symbol table reader be turned on.
- insure++.leak_sort [none | frequency | location | size]
 Specifies by what criterion the memory leak summary report is
 sorted. Setting this to none may provide better performance at
 exit if you have many leaks.

insure++.leak_sweep [on | off]

Specifies additional leak checking at the termination of the program. Requires that the symbol table reader be turned on. Leaks detected will be reported using the summarize (detailed) leaks option (see page 149).

insure++.leak_trace [on|off]

This option determines whether or not full stack traces will be shown in the memory leak summary report.

insure++.malloc_pattern pattern

Specifies a pattern that will be written on top of memory whenever it is allocated. This pattern will be repeated for each byte in the allocated region (this option is available only if malloc_replace was selected at compile time). The default is 0, which means that no pattern will be written.

```
insure++.malloc_trace [-1|0|1|2|3|...|10|...]
Specifies the maximum number of levels to track the stack
whenever a block of dynamic memory is allocated. Setting this
option to a non-zero value tells lnsight to include a description
of the function call stack to at most the given depth whenever
an error associated with the block is reported. Setting the value
to 0 suppresses allocation stack tracing, while the value -1
traces the stack back to the main routine.
```

insure++.new_overhead [0|2|4|6|8|...]
Specifies the number of bytes allocated as overhead each time
new[] is called. The default is compiler-dependent, but is
typically 0, 4, or 8.

insure++.pointer_slack [0|1|2]

This controls a heuristic in *Insight*. When a pointer does not point to a valid block, but does point to an area 1 byte past the end of a valid block, does the pointer really point to that block? The value of this argument controls *Insight*'s answer. The

Value	Meaning
0	Never assume the pointer points to the previous block
1	Assume the pointer points to the previous block if that block was dynamically allocated
2	Always assume the pointer points to the previ- ous block. This tends to be incorrect for stack and global variables, since they are usually adjacent in memory

default should be changed only if *Insight* is not working correctly on your program.

```
insure++.realloc_stress [on off]
```

If enabled, all calls to realloc will cause the block in question to move. This can be useful in triggering certain kinds of bugs where the possibility of realloc changing addresses was not considered.

insure++.report_banner [on off]

Controls whether or not a message is displayed on your terminal, reminding you that error messages have been redirected to a file. (See page 30)

insure++.report_file [filename|insra|stderr] Specifies the name of the report file. Environment variables and various pattern generation keys may appear in filename. (See page 123) Use of the special filename insra tells Insight to send its output to Insra.

insure++.report_limit [-1|0|1|2|3|...]

Displays only the first given number of errors of each type at any particular source line. Setting this option to -1 will show all errors. Setting it to 0 will only show errors in summary reports, and not at runtime. (See page 34)

insure++.report_overwrite [on off]

If set to off, error messages are appended to the report file rather than overwriting it on each run.

insure++.runtime [on|off]

If set to off, no runtime checking or profiling is performed. The program then runs much faster. This can be used to check to see if a particular fix has cured a problem, without recompiling the application without *Insight*.

insure++.signal_catch [all|sig1 sig2 ...]

Specifies a list of UNIX signals which *Insight* will trap. When these signals are detected, *Insight* displays a function call stack. Signals may be specified by number or by their symbolic names, with or without the SIG prefix. See page 81 for more details.

```
insure++.signal_ignore [all|sig1 sig2 ...]
Specifies a list of UNIX signals which Insight will ignore.
Insight makes no attempt to trap these signals. Signals may be
specified by number or by their symbolic names, with or
without the SIG prefix. (See page 81)
```

You will want to use this if your program is expecting any of the signals that *Insight* catches by default.

```
insure++.source_path dir1 dir2 dir3
This option takes a list of directories in which to search for
source files. (See page 36) This will only be necessary if your
source code has moved since it was compiled, as Insight
remembers where all your source files are located.
```

```
insure++.stack_limit [-1|0|1|2|3|...]
Truncates runtime stack traces after displaying at most the
given number of levels. Setting the option to -1 displays all
levels. Setting the option to 0 disables stack tracing.
```

(See page 35)

insure++.summarize [bugs] [coverage]

[leaks] [outstanding]

Generates a summary report of errors (see page 44), memory leaks (see page 46), outstanding allocated memory blocks, or coverage analysis (see page 51). In the latter case, the coverage_switches option (see the *TCA* manual) is consulted to decide how to present coverage data. The leaks and outstanding reports are affected by the leak_combine, leak_sort, and leak_trace options. With no arguments, this option will summarize the bugs and leaks summaries. This option has changed slightly in versions 3.1 and higher. The old leak defaults are equivalent to leak_combine location, leak_sort location, leak_trace off. The old detailed option is replaced by leak_trace on.

```
insure++.summarize_on_error [0|1|2|3|...]
```

Specifies how many errors must be generated before a summary (if requested) is printed. The default is 0, which means that summaries are always printed on demand. If the number is 1 or higher, summaries are only printed if *at least* the given number of bugs (or leaks) occurred. Suppressed errors do not count towards this number. If no argument is given with this option, a value of 1 is assumed.

insure++.suppress code [{context}] Suppress error messages matching the given error code and occurring in the (optionally) specified context. (See page 37, et seq.)

insure++.symbol_banner [on | off]

If set, *Insight* displays a message indicating that the program's symbol table is being processed whenever an application starts.

insure++.symbol_table [on off]

If set to on, *Insight* will read the executable symbol table at startup. This enables *Insight* to generate full stack traces for third party libraries as well as for code compiled with *Insight*. If this option is turned off, the stack traces will show only functions compiled with *Insight*, but the application will use less dynamic memory and be faster on startup. To get filenames and line numbers in stack traces with this option off, you must compile your program with the stack_internal on option. (See page 139)

insure++.trace [on | off]

Turns program tracing on and off. In order to get file names and line numbers in the trace output, you must have the stack_internal on option set when compiling the program. See the Tracing section on page 77 of this manual for more information about program tracing.

insure++.trace_banner [**on**|off]

Specifies whether to print message at runtime showing file to which the trace output will be written.

insure++.trace_file [filename|stderr]

Specifies filename to which the trace output will be written. filename may use the same special tokens shown on page 122.

insure++.uninit_globals [0|1|2]

After calling a function not compiled with *lnsight*, take the indicated action with respect to global variables.

Value	Meaning	
0	Do nothing	
1	Initialize all variables which were uninitialized dur- ing the course of the function call	
2	Initialize all global variables	

```
insure++.uninit_heap [0|1|2]
```

After calling a function not compiled with *Insight*, take the indicated action with respect to dynamically allocated variables (i.e. variables on the heap).

Value	Meaning	
0	Do nothing	
1	Initialize all variables which were uninitialized dur- ing the course of the function call	
2	Initialize all heap variables	

seq.)

```
insure++.uninit_reference [on | off]
    If this option is turned on, blocks which are passed by reference
    to functions not compiled with Insight are assumed to have
    been initialized by that function call.
insure++.uninit_stack_frame [-1|0|1|2|3|...]
    After calling a function not compiled with Insight, all variables
    local to the last given number of functions are assumed to be
    initialized. By default, this is 0, meaning that nothing is
    assumed. -1 indicates that all variables on the stack should be
    presumed initialized.
insure++.unsuppress code [{context}]
    Enables error messages matching the given error codes and
```

occurring in the (optionally) specified context. (See page 40, et

.psrc files

Options used by Insra

Running insra

insra.body_background_color [White|color]
 Specifies the color Insra will use for the message body area
 background.

insra.body_font [Fixed | font]
 Specifies the font Insra will use for the message body text. On
 some systems, e.g. SGI, the Fixed font is much too large. This
 option can be used to select a smaller font.

- insra.body_height [0|1|2|...|8|...]
 Specifies the starting height of the Insra message body area in
 number of rows of visible text. This may be modified while
 Insra is running using the standard Motif controls.
- insra.body_text_color [Black|color]
 Specifies the color Insra will use for the message body text.

insra.body_width [0|1|2|...|80|...]

Specifies the starting width of the *Insra* message body area in number of columns of visible text. This may be modified while *Insra* is running using the standard Motif controls. If this option is set to a different value than header_width, the larger value will be used.

- insra.header_background_color [White|color]
 Specifies the color Insra will use for the message header area
 background.
- insra.header_font [Fixed | font]
 Specifies the font Insra will use for the message header text. On
 some systems, e.g. SGI, the Fixed font is much too large. This
 option can be used to select a smaller font.
- insra.header_height [0|1|2|...|8|...]Specifies the starting height of the *Insra* message header area in number of rows of visible text. This may be modified while *Insra* is running using the standard Motif controls.

```
insra.header_highlight_color
```

[LightSteelBlue2 | color] Specifies the color *Insra* will use to indicate the currently selected message or session header in the message header area.

insra.header_highlight_text_color [Black | color]
 Specifies the color Insra will use for the text of the currently
 selected message or session header in the message header area.

insra.header_session_color [**Gray80**|color] Specifies the color *Insra* will use to indicate a session header.

insra.header_session_text_color [Black|color]
 Specifies the color Insra will use for session header text.

insra.header_text_color [Black|color]
 Specifies the color Insra will use for message header text.

insra.header_width [0|1|2|...|80|...]

Specifies the starting width of the *Insra* message header area in number of columns of visible text. This may be modified while *Insra* is running using the standard Motif controls. If this option is set to a different value than body_width, the larger value will be used.

```
insra.port [3255|port_number]
```

Specifies which port *Insra* should use to communicate with *Insight* and *Insight*-compiled programs.

insra.toolbar [on|off]

Specifies whether *Insra*'s toolbar is displayed. All toolbar commands can also be chosen from the menu bar.

```
insra.visual [xterm -e vi +%l %f|emacs +%l %f|
```

other_editor_command]

Specifies how *Insra* should call an editor to display the line of source code causing the error. *Insra* will expand the %l token to the line number and the %f token to the file name before executing the given command. It is important to include the full path of any binary that lives in a location not on your path. Setting this option with no command string disables source browsing from *Insra*.

Memory Overflow

One of the common errors that *Insight* detects occurs when a program reads or writes beyond the bounds of a valid memory area. This type of problem normally generates a READ_OVERFLOW or WRITE_OVERFLOW error which describes the memory regions being accessed with their addresses and sizes as shown below.

Figure 7. Sample output from a WRITE_OVERFLOW error

Overflow diagrams

The textual information in Figure 7 describes the memory blocks involved in the overflow operation using their memory addresses and sizes.

To gain a more intuitive understanding of the nature of the problem, a text-based "overflow diagram" is also shown. This pattern attempts to demonstrate the nature and extent of the problem by representing the memory blocks involved pictorially.

In this case, the row of b characters represents the available memory block, while the row of w's shows the range of memory addresses being written. The block being written is longer than the actual memory block, which causes the error.

The numbers shown indicate the size, in bytes, of the various regions and match those of the textual error message.

The relative length and alignment of the rows of characters is intended to indicate the size and relative positioning of the memory blocks which cause the error. The above case shows both blocks beginning at the same position with the written block extending beyond the end of the memory region. If the region being written extended both before and after the available block, a diagram such as the following would have been displayed.

Completely disjoint memory blocks are indicated by a diagram of the form

				bbbbbbbbbbbbbbbbbbbbbbbbbbbbbbbbbbbbbbb	obbbb
	4		40	16	
ww	www	ww			

Similar diagrams appear for both READ_OVERFLOW and WRITE_OVERFLOW errors. In the former case, the block being read is represented by a row of rcharacters instead of w's. Similarly, the memory regions involved in parameter size mismatch errors are indicated using a row of p characters for the parameter block. (See PARM_BAD_RANGE)

Error Codes

This section is intended to provide a reference for the various error messages generated by *Insight*.

This appendix consists of two parts.

The first lists each error code alphabetically together with its interpretation and an indication of whether or not it is suppressed by default.

The second gives a detailed description of each error including:

- A brief explanation of what problem has been detected.
- An example program that generates a similar error.
- Output that would be generated by running the example, with annotations indicating what the various pieces of the diagnostic mean and how they should be interpreted in identifying your own problems.

Note that the exact appearance of the error message may depend heavily on how *Insight* is currently configured.

• A brief description of ways in which the problem might be eliminated.

Note that someTimes New Roman you will see values identified as "<argument #>" or "<return>" instead of names from your program. In this case, <argument n> refers to the nth argument passed to the current function (i.e. the one where the error was detected), and <return> refers to a value returned from the function indicated.



Code	Meaning	Enabled?
ALLOC_CONFLICT	Mixing malloc/free with new/delete	
(badfree)	Free called on block allocated with new	1
(baddelete)	Delete called on block allocated with malloc	1
BAD_CAST	Cast of pointer loses precision	\checkmark
BAD_DECL	Incompatible global declarations	✓
BAD_FORMAT	Mismatch in format specification	
(sign)	int vs. unsigned int	
(compatible)	int vs. long, both same size	
(incompatible)	int vs. double	\checkmark
(other)	Wrong number of arguments	\checkmark
BAD_INTERFACE	Declaration of function in interface conflicts with declaration in program	1
BAD_PARM	Mismatch in argument type	
(alias)	Different type tags, same type	
(sign)	int vs. unsigned int	
(compatible)	int vs. long, both same size	
(incompatible)	int vs. double	\checkmark
(pointer)	All pointers are equivalent	1

Code	Meaning	Enabled?
(union)	Require exact match on unions	1
(other)	Wrong number of arguments	1
COPY_BAD_RANGE	Attempt to copy out-of-range pointer	
COPY_DANGLING	Attempt to copy dangling pointer	
COPY_UNINIT_PTR	Attempt to copy uninitialized pointer	
COPY_WILD	Attempt to copy wild pointer	
DEAD_CODE		
(emptyloopbody)	Loop body is empty	
(emptystmt)	Statement is empty	
(noeffect)	Code has no effect	
(notevaluated)	Code is not evaluated	
DELETE_MISMATCH	Mismatch between new/new[] and delete/delete[]	
(bracket)	new, delete[]	1
(nobracket)	new[], delete	1
EXPR_BAD_RANGE	Expression exceeded range	
EXPR_DANGLING	Expression uses dangling pointer	
EXPR_NULL	Expression uses NULL pointer	1



Code	Meaning	Enabled?
EXPR_UNINIT_PTR	Expression uses uninitialized pointer	1
EXPR_UNRELATED_PTRCMP	Expression compares unrelated pointers	1
EXPR_UNRELATED_PTRDIFF	Expression subtracts unrelated pointers	1
EXPR_WILD	Expression uses wild pointer	
FREE_BODY	Freeing memory block from body	✓
FREE_DANGLING	Freeing dangling pointer	✓
FREE_GLOBAL	Freeing global memory	✓
FREE_LOCAL	Freeing local memory	✓
FREE_NULL	Freeing NULL pointer	✓
FREE_UNINIT_PTR	Freeing uninitialized pointer	✓
FREE_WILD	Freeing wild pointer	✓
FUNC_BAD	Function pointer is not a function	✓
FUNC_NULL	Function pointer is NULL	✓
FUNC_UNINIT_PTR	Function pointer is uninitialized	✓
FUNC_WILD	Function pointer is wild	\checkmark
HEAP_CORRUPT	The heap is corrupt (this is only active if malloc_replace is on)	1
INSIGHT_ERROR	Internal error	\checkmark
INSIGHT_WARNING	Output from iic_warning	

Code	Meaning	Enabled?
LEAK_ASSIGN	Memory leaked due to pointer reassignment	1
LEAK_FREE	Memory leaked freeing block	✓
LEAK_RETURN	Memory leaked by ignoring return value	1
LEAK_SCOPE	Memory leaked leaving scope	✓
PARM_BAD_RANGE	Array parameter exceeded range	✓
PARM_DANGLING	Array parameter is dangling pointer	1
PARM_NULL	Array parameter is NULL	✓
PARM_UNINIT_PTR	Array parameter is uninitialized pointer	1
PARM_WILD	Array parameter is wild	✓
READ_BAD_INDEX	Reading array out of range	>
READ_DANGLING	Reading from a dangling pointer	>
READ_NULL	Reading NULL pointer	~
READ_OVERFLOW		
(normal)	Reading overflows memory	1
(nonull)	String is not NULL-terminated within range	1
(string)	Alleged string does not begin within legal range	1
(struct)	Structure reference out of range	✓

Code	Meaning	Enabled?
(maybe)	Dereferencing structure of improper size (may be o.k.)	
READ_UNINIT_MEM	Reading uninitialized memory	
(сору)	Copy from uninitialized region	
(read)	Use of uninitialized value	1
READ_UNINIT_PTR	Reading from uninitialized pointer	\checkmark
READ_WILD	Reading wild pointer	✓
RETURN_DANGLING	Returning pointer to local variable	✓
RETURN_FAILURE	Function call returned an error	
RETURN_INCONSISTENT	Function returns inconsistent value	
(level 1)	No declaration, returns nothing	
(level 2)	Declared int returns nothing	\checkmark
(level 3)	Declared non-int, returns nothing	\checkmark
(level 4)	Returns different types at different statements	\checkmark
UNUSED_VAR	Unused variables	
(assigned)	Assigned but never used	
(unused)	Never used	
USER_ERROR	User generated error message	\checkmark

Code	Meaning	Enabled?
VIRTUAL_BAD	Error in runtime initialization of virtual functions	1
WRITE_BAD_INDEX	Writing array out of range	✓
WRITE_DANGLING	Writing to a dangling pointer	1
WRITE_NULL	Writing to a NULL pointer	✓
WRITE_OVERFLOW		
(normal)	Writing overflows memory	1
(struct)	Structure reference out of range	✓
(maybe)	Dereferencing structure of improper size (may be o.k.)	
WRITE_UNINIT_PTR	Writing to an uninitialized pointer	✓
WRITE_WILD	Writing to a wild pointer	✓



Error Codes


ALLOC_CONFLICT Memory allocation conflict

Porting code between differing machine architectures can be difficult for many reasons. A particularly tricky problem occurs when the sizes of data objects, particularly pointers, differ from that for which the software was created. This error occurs when a pointer is cast to a type with fewer bits, causing information to be lost, and is designed to help in porting codes to architectures where, for example, pointers and integers are of different lengths.

Note that compilers will often catch this problem unless the user has "carefully" added the appropriate typecast to make the conversion "safe".

Problem

The following code shows a pointer being copied to a variable too small to hold all its bits.



Diagnosis (during compilation)

[badcast.c:9] **BAD_CAST**

```
Cast of pointer loses precision: (char) p
q = (char) p;
```

- Source line at which the problem was detected.
- Description of the problem and the expression that is in error.

Repair

>>

This error normally indicates a significant portability problem that should be corrected by using a different type to save the pointer expression. In ANSI C the type void * will always be large enough to hold a pointer value.

BAD_CAST

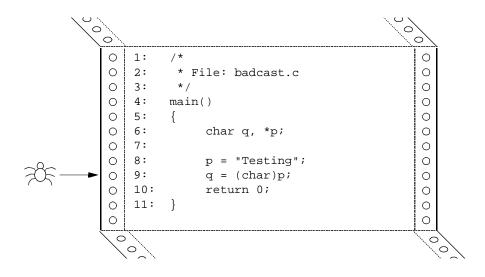
Cast of pointer loses precision

Porting code between differing machine architectures can be difficult for many reasons. A particularly tricky problem occurs when the sizes of data objects, particularly pointers, differ from that for which the software was created. This error occurs when a pointer is cast to a type with fewer bits, causing information to be lost, and is designed to help in porting codes to architectures where, for example, pointers and integers are of different lengths.

Note that compilers will often catch this problem unless the user has "carefully" added the appropriate typecast to make the conversion "safe".

Problem

The following code shows a pointer being copied to a variable too small to hold all its bits.



Diagnosis (during compilation)

[badcast.c:9] **BAD_CAST**

```
Cast of pointer loses precision: (char) p
q = (char) p;
```

- Source line at which the problem was detected.
- Description of the problem and the expression that is in error.

Repair

>>

This error normally indicates a significant portability problem that should be corrected by using a different type to save the pointer expression. In ANSI C the type void * will always be large enough to hold a pointer value.

BAD_DECL

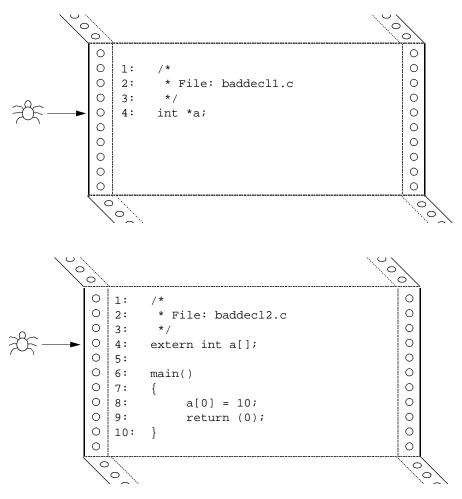
Global declarations are inconsistent

This error is generated whenever *Insight* detects that a variable has been declared as two different types in distinct source files. This can happen when there are two conflicting definitions of an object or when an extern reference to an object uses a different type than its definition.


In any case, *Insight* proceeds as though the variable *definition* is correct, overriding the extern reference.

Problem

In the following example, the file baddecl1.c declares the variable a to be a pointer, while the file baddecl2.c declares it to be an array type.



Diagnosis (at runtime)



Repair

The lines on which the conflicting declarations are made are both shown in the diagnostic report. They should be examined and the conflict resolved.

In the case shown here, for example, a suitable correction would be to change the declaration file to declare an array with a fixed size, e.g.,

```
baddecl1.c, 4: int a[10];
```

An alternative correction would be to change the definition in baddecl2.c to indicate a pointer variable, e.g.,

```
baddecl2.c, 4: extern int *a;
```

Note that this change on its own will not fix the problem. In fact, if you ran the program modified this way, you would get another error, EXPR_NULL, because the pointer, a, doesn't actually point to anything and is NULL by virtue of being a global variable, initialized to zero.

To make this version of the code correct, you would need to include something to allocate memory and store the pointer in a, e.g.,

```
1:
      /*
2:
       * File: baddecl2.c (modified)
3:
       */
4:
      #include <stdlib.h>
5:
      extern int *a;
6:
7:
      main()
8:
      {
9:
           a = (char *)malloc(10*sizeof(int));
10:
           a[0] = 10;
11:
      }
```

Some applications may genuinely need to declare objects with different sizes, in which case you can suppress error messages by inserting the line

insure++.suppress BAD_DECL

into your .psrc file.

BAD_FORMAT

Mismatch in format specification

This error is generated when a call to one of the printf or scanf routines contains a mismatch between a parameter type and the corresponding format specifier or the format string is nonsensical.

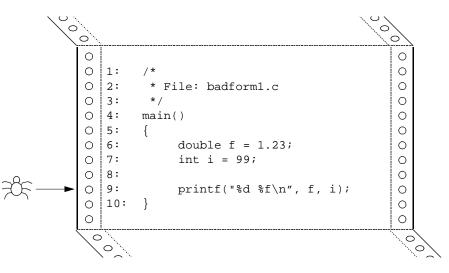
Insight distinguishes several types of mismatch which have different levels of severity as follows:

sign	Types differ only by sign, e.g., int vs. unsigned int.
compatible	Fundamental types are different but they happen to have the same representation on the particular hardware in use, e.g., int vs. long on machines where both are 32-bits, or int * vs. long where both are 32-bits.
incompatible	Fundamental types are different, e.g. int vs. double.
other	A problem other than an argument type mismatch is detected, such as passing the wrong number of arguments.

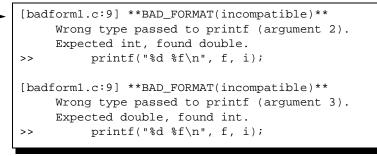
Error messages are classified according to this scheme and can be selectively enabled or disabled as described in the "Repair" section on page 179.

Problem #1

An example of format type mismatch occurs when the format specifiers passed to one of the printf routines do not correspond to the data, as shown below.



This type of mismatch is detected during compilation.



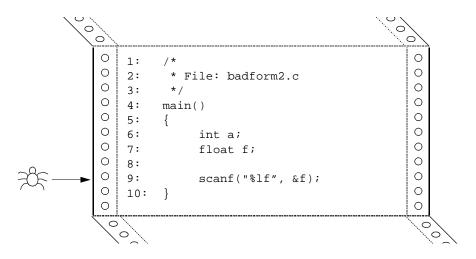
Source lines at which problems were detected.

• Description of the problem and the arguments that are incorrect.

Problem #2

A more dangerous problem occurs when the types passed as arguments to one of the scanf functions are incorrect. In the following code, for example, the call to

scanf tries to read a double precision value, indicated by the "%lf" format, into a single precision value. This will overwrite memory.



This problem is again diagnosed at compile time (along with the WRITE_OVERFLOW, which is not shown below).

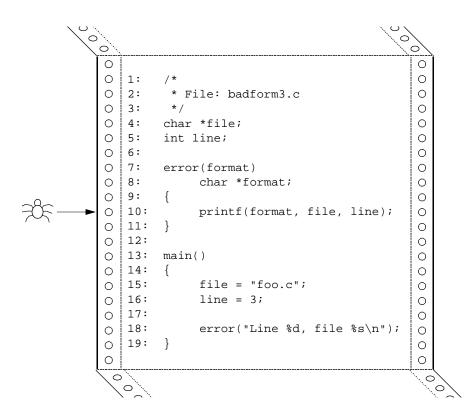
Diagnosis (during compilation)

```
[badform2.c:9] **BAD_FORMAT(incompatible)**
Wrong type passed to scanf (argument 2).
Expected double *, found float *.
>> scanf("%lf\n", &f);
```

- Source lines at which problems were detected.
- Description of the problem and the arguments that are incorrect.

Problem #3

A third type of problem is caused when the format string being used is a variable rather than an explicit string. The following code contains an error handler that attempts to print out a message containing a filename and line number. In line 18



of the calling routine, however, the arguments are reversed.

Diagnosis (at runtime)

```
[badform3.c:10] **BAD_FORMAT(incompatible)**
>> printf(format, file, line);

Format string is inconsistent:
    Wrong type passed to printf (argument 3).
Expected pointer, found int.
Format string: "Line %d, file %s\n"
Stack trace where the error occurred:
    error() badform3.c, 10
    main() badform3.c, 18
```

- Source line at which the problem was detected.
- Description of the problem and the argument that is in error.
- Explanation of the error and the format string that caused it.
- Stack trace showing the function call sequence leading to the error.

The error diagnosed in this message is in the "incompatible" category, because any attempt to print a string by passing an integer variable will result in garbage. Note that with some compilers, this program may cause a core dump because of this error, while others will merely produce incorrect output.

There is, however, a second potential error in this code in the same line.

Because the arguments are in the wrong order in line 7, an attempt will be made to print a pointer variable as an integer. This error is in the "compatible" class, since a pointer and an integer are both the same size in memory. Since "compatible" BAD_FORMAT errors are suppressed by default, you will not see it. (These errors are suppressed because they will cause unexpected rather than incorrect behavior.) If you enabled these errors, you would see a second problem report from this code.



If you run *Insight* on an architecture where pointers and integers are not the same length, then this second error would also be in the "incompatible" class and would be displayed by default.

Repair

Most of these problems are simple to correct based on the information given. Normally, the correction is one or more of the following

- Change the format specifier used in the format string.
- Change the type of the variable involved.
- Add a suitable typecast.

For example, problem #1 can be corrected by simply changing the incorrect line of code as follows

badform1.c, line 9:printf("%d %f\n", i, f);

The other problems can be similarly corrected.

If your application generates error messages that you wish to ignore, you can add the option

insure++.suppress BAD_FORMAT

to your .psrc file.

This directive suppresses all BAD_FORMAT messages. If you wish to be more selective and suppress only a certain type of error, you can use the syntax

insure++.suppress BAD_FORMAT(class1, class2, ...)

where the arguments are one or more of the identifiers for the various categories of error described on page 173.

Similarly, you can enable suppressed types with an unsuppress command. The problem with the pointer and integer that was not shown in the current example could be displayed by adding the option

```
insure++.unsuppress BAD_FORMAT(compatible)
```

to your .psrc file. For an example of this option, as well as the remaining subcategories of BAD_FORMAT, see the example badform4.c.

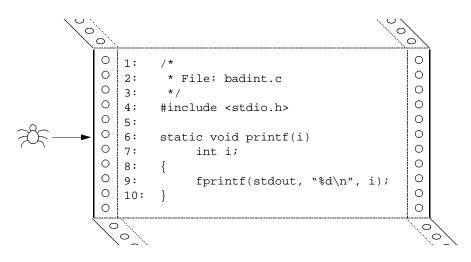
BAD_INTERFACE

Actual declaration of xxx conflicts with interface, or Ignoring interface for xxx: conflicts with static or in-line declaration

This error will be generated any time there is a significant discrepancy between the source code being processed and an interface to one of the functions in the code. Common sources of this problem are redeclarations of standard system functions in your code.

Problem

The following code shows a redeclaration of the function printf which will conflict with the version of the function expected by the interface.



```
[badint.c:6] **BAD_INTERFACE**
    Ignoring interface for printf: conflicts with static
        or inline declaration.
>> static void printf(i)
```

- Source line at which the problem was detected.
- Description of the problem and the expression that is in error.

Repair

There are several ways to approach solving this problem. The correct solution for your situation depends upon why the function was redefined in your code. If this is a version of the function that is used with all of your code, a permanent solution would be to write a new interface corresponding to your version of the function. (See the *LynxInsure++ User's Guide* for more information on writing interfaces.) A quicker, more temporary solution, appropriate if you only use this version of the function occasionally, would be to temporarily disable the checking of this interface using the interface_ignore option in your .psrc file. This option can be turned on and off on a per file basis as you work with different code which uses different versions of the function in question.

BAD_PARM

Mismatch in argument type

This error is generated when an argument to a function or subroutine does not match the type specified in an earlier declaration or an interface file.

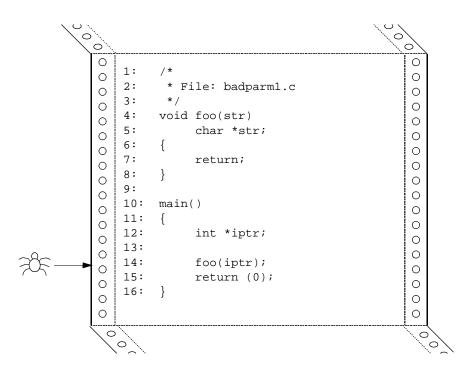
Insight distinguishes several types of mismatch which have different levels of severity as follows:

alias	Types have different names by virtue of a typedef construct but still refer to the same basic type.
sign	Types differ only by sign, e.g., int vs. unsigned int.
compatible	Fundamental types are different but they happen to have the same representation on the particular hardware in use, e.g., int vs. long on machines where both are 32-bits.
incompatible	Fundamental types are different, e.g. int vs. float.
union	Forces a declared union argument to match only a similar union as an actual argument. If this is suppressed, you may pass any of the individual union elements to the routine, rather than the union type, or pass a union to a routine which expects one of the union-elements as an argument.
other	An error was detected that is not simply a mismatched argument type, such as passing the wrong number of arguments to a function.
pointer	This is not an error class, but a keyword used to suppress messages about mismatched pointer types, such as int * vs. char *. See page 192.

Error messages are classified according to this scheme and can be selectively enabled or disabled as described in the "Repair" section on page 192.

Problem #1

The following shows an error in which an incorrect argument is passed to the function foo.



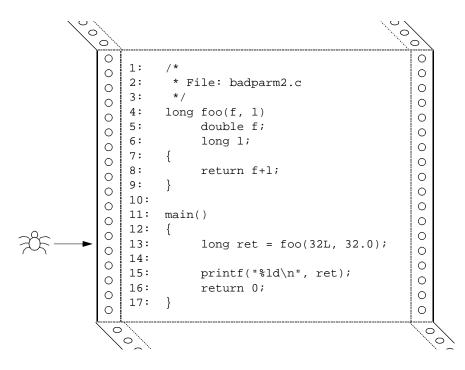
This type of mismatch is detected during compilation.

```
[badparm1.c:14] **BAD_PARM(incompatible)**
    Wrong type passed to foo (argument 1: str)
    Expected char *, found int *.
>> foo(iptr)
```

- Source lines at which problems were detected.
- Description of the problem and the arguments that are incorrect.

Problem #2

Another simple problem occurs when arguments are passed to functions in the wrong order, as in the following example.



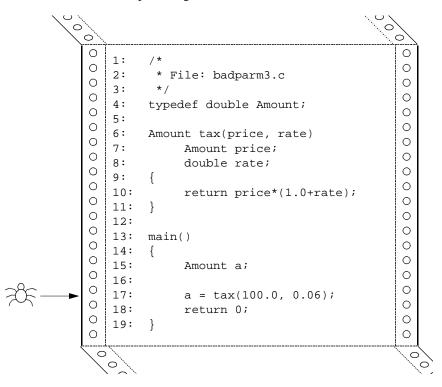
```
[badparm2.c:13] **BAD_PARM(incompatible)**
Wrong type passed to foo (argument 1: f) 
Expected double, found long.
>> long ret = foo(32L, 32.0);
[badparm2.c:13] **BAD_PARM(incompatible)**
Wrong type passed to foo (argument 2: 1).
Expected long, found double.
>> long ret = foo(32L, 32.0);
```

- Source lines at which problems were detected.
- Description of the problem and the arguments that are incorrect.

Problem #3

A slightly less harmful case that you might be interested in detecting involves the use of the typedef construct, which allows you to create new data types. In some cases, you may wish to enforce certain rules in your software, such as only allowing parameters of a certain type to be passed to routines. The following

example defines a type called amount and a routine tax that computes a modified value based on a percentage tax rate.



By default, this type of error checking is suppressed, but if you add the option

insure++.unsuppress BAD_PARM(alias)


to your .psrc file, you will see the following message during compilation.

- Source lines at which problems were detected.
- Description of the problem and the arguments that are incorrect.

Problem #4

The following example illustrates the BAD_PARM(union) error category. The functions func1 and func2 expect to be passed a union and a pointer to an integer, respectively. The code in the main routine then invokes the two functions both properly and by passing the incorrect types.

Note that this code will probably work on most systems due to the internal alignment of the various data types. Relying on this behavior is, however, non-portable.



Error Codes

```
[badparm4.c:27] **BAD_PARM(union)**
   Wrong type passed to func1 (argument 1: ptr)
   Expected union data *, found int *.
>> func1(&t); /* BAD_PARM */
[badparm4.c:28] **BAD_PARM(union)**
   Wrong type passed to func2 (argument 1: p)
   Expected int *, found union data *.
>> func2(&u); /* BAD_PARM */
```

- Source lines at which problems were detected.
- Description of the problem and the arguments that are incorrect.

Repair

Most of these problems are simple to correct based on the information given.

For example, problem #1 can be corrected by simply changing the incorrect line of code as follows

```
badparm1.c, line 6:if(strchr("testing", 's'))
```

The other problems can be similarly corrected.

If your application generates error messages that you wish to ignore, you can add the option

insure++.suppress BAD_PARM

to your .psrc file.

This directive suppresses all BAD_PARM messages. If you wish to be more selective and suppress only a certain type of error, you can use the syntax

```
insure++.suppress BAD_PARM(class1, class2, ...)
```

where the arguments are one or more of the identifiers for the various categories of error described on page 183. Similarly, you can enable suppressed error messages with the unsuppress option.

Thus, you could enable warnings about conflicts between types int and long (on systems where they are the same number of bytes) using the option

insure++.unsuppress BAD_PARM(compatible)

(see badparm5.c for an example) and the type of error discussed in connection with problem #3 with the option

insure++.unsuppress BAD_PARM(alias)

In addition to the keywords described on page 183, you can also use the type pointer to suppress all messages about different pointer types.

For example, many programs declare functions with the argument type char *, which are then called with pointers to various other data types. The ANSI standard recommends that you use type void * in such circumstances, since this is allowed to match any pointer type. If, for some reason, you cannot do this, you can suppress messages from *Insight* about incompatible pointer types with the option

```
insure++.suppress BAD_PARM(pointer)
```

COPY_WILD Copying wild pointer

This problem occurs when an attempt is made to copy a pointer whose value is invalid or which *Insight* did not see allocated.

This can come about in several ways:


- Errors in user code that result in pointers that don't point at any known memory block.
- Compiling only *some* of the files that make up an application. This can result in *lnsight* not knowing enough about memory usage to distinguish correct and erroneous behavior.



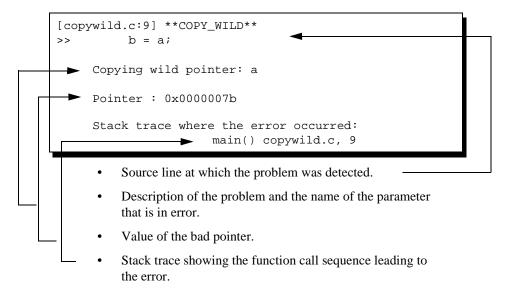
This discussion centers on the first type of problem described here. A detailed discussion of the second topic, including samples of its generation and repair can be found in "Interfaces" on page 91.

Problem

The following code attempts to use the address of a variable but contains an error at line 9 - the address operator (&) has been omitted.



Diagnosis (at runtime)



Note that most compilers will generate warning messages for this error since the assignment uses incompatible types.

DEAD_CODE

Memory allocation conflict

DC_NOTEVALUATED, DC_NOEFFECT, DC_UNREACHABLE

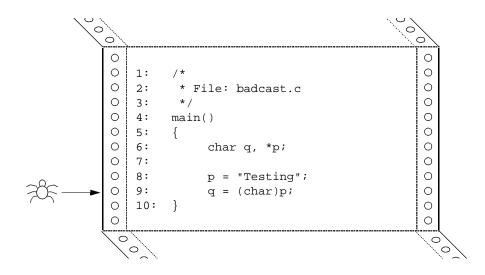
Code is not evaluated, Code has no effect, (unreachable seems not to be generated?).

Porting code between differing machine architectures can be difficult for many reasons. A particularly tricky problem occurs when the sizes of data objects, particularly pointers, differ from that for which the software was created. This error occurs when a pointer is cast to a type with fewer bits, causing information to be lost, and is designed to help in porting codes to architectures where, for example, pointers and integers are of different lengths.

Note that compilers will often catch this problem unless the user has "carefully" added the appropriate typecast to make the conversion "safe".

Problem

The following code shows a pointer being copied to a variable too small to hold all its bits.



[badcast.c:9] **BAD_CAST**

```
Cast of pointer loses precision: (char) p
q = (char) p;
```

- Source line at which the problem was detected.
- Description of the problem and the expression that is in error.

Repair

>>

This error normally indicates a significant portability problem that should be corrected by using a different type to save the pointer expression. In ANSI C the type void * will always be large enough to hold a pointer value.

DELETE_MISMATCH

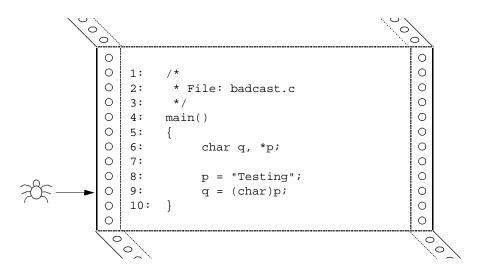
Inconsistent usage of delete operator

Porting code between differing machine architectures can be difficult for many reasons. A particularly tricky problem occurs when the sizes of data objects, particularly pointers, differ from that for which the software was created. This error occurs when a pointer is cast to a type with fewer bits, causing information to be lost, and is designed to help in porting codes to architectures where, for example, pointers and integers are of different lengths.

Note that compilers will often catch this problem unless the user has "carefully" added the appropriate typecast to make the conversion "safe".

Problem

The following code shows a pointer being copied to a variable too small to hold all its bits.



[badcast.c:9] **BAD_CAST**

```
Cast of pointer loses precision: (char) p
q = (char) p;
```

- Source line at which the problem was detected.
- Description of the problem and the expression that is in error.

Repair

>>

This error normally indicates a significant portability problem that should be corrected by using a different type to save the pointer expression. In ANSI C the type void * will always be large enough to hold a pointer value.

EXPR_BAD_RANGE

Expression exceeded range

This error is generated whenever an expression uses a pointer that is outside its legal range. In many circumstances, these pointers are then turned into legal values before use (e.g., code generated by automated programming tools such as lex and yacc), so this error category is suppressed by default. If used with their illegal values, other *Insight* errors will be displayed which can be tracked to their source by re-enabling this error class.

Problem

In this code, the pointer a initially points to a character string. It is subsequently incremented beyond the end of the string. When the resulting pointer is used to make an array reference, a range error is generated.

```
0
0
                                                    0
   1:
          /*
0
                                                    Ο
    2:
           * File: exprange.c
0
                                                    Ο
    3:
           */
0
                                                    Ο
    4:
         main()
0
                                                    Ο
    5:
          {
0
                                                    0
    6:
                char *a = "test";
0
                                                    0
    7:
               char *b;
0
                                                    Ο
    8:
0
                                                    Ο
    9:
               a += 6;
0
                                                    0
    10:
               b = \&a[1];
0
                                                    0
    11:
               return (0);
0
                                                    0
    12:
          }
0
                                                    Ο
 0
                                                      C
   0
                                                       0
```

Diagnosis (at runtime)

```
[exprange.c:10] **EXPR_BAD_RANGE*
           b = \&a[1];
>>
     Expression exceeded range: a[1]
     Index used: 1
     Pointer : 0x0000e226
      In block : 0x0000e220 thru 0x0000e224 (5 bytes)
                    a, declared at exprange.c, 6
     Stack trace where the error occurred:
                         main() exprange.c, 10
          Source line at which the problem was detected.
      •
          Description of the problem and the expression that is in
          error.
          Description of the memory block to which the out of range
          pointer used to point, including the location at which it is
          declared.
          Stack trace showing the function call sequence leading to
          the error.
```

Repair

In most cases, this error is caused by incorrect logic in the code immediately prior to that at which the message is generated. Probably the simplest method of solution is to run the program under a debugger with a breakpoint at the indicated location.

If you cannot find the error by examining the values of other variables at this location, the program should be run again, stopped somewhere shortly before the indicated line, and single-stepped until the problem occurs.

EXPR_DANGLING

Expression uses dangling pointer

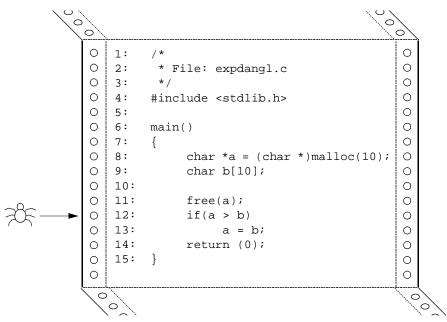
This error is generated whenever an expression operates on a dangling pointer - i.e., one which points to either

- A block of dynamically allocated memory that has already been freed.
- A block of memory which was allocated on the stack in some routine that has subsequently returned.

Problem

The following code fragment shows a block of memory being allocated and then freed. After the memory is de-allocated, the pointer to it is used again, even though

it no longer points to valid memory.



```
[expdangl.c:12] **EXPR_DANGLING**
           if(a > b)
>>
     Expression uses dangling pointer: a > b
     Pointer
                 : 0x00013868
     In block : 0x00013868 thru 0x00013871 (10 bytes)
                     block allocated at:
                       malloc() (interface)
                         main() expdangl.c, 8
            stack trace where memory was freed:
                         main() expdangl.c, 11
     Stack trace where the error occurred:
                         main() expdangl.c, 12
         Source line at which the problem was detected.
         Description of the problem and the expression that is in
         error.
         Description of the memory block to which the pointer used
          to point, including the location at which it was allocated
          and subsequently freed.
          Stack trace showing the function call sequence leading to
          the error.
```

Repair

A good first check is to see if the pointer used in the expression at the indicated line is actually the one intended.

If it appears to be the correct pointer, check the line of code where the block was freed (as shown in the error message) to see if it was freed incorrectly.

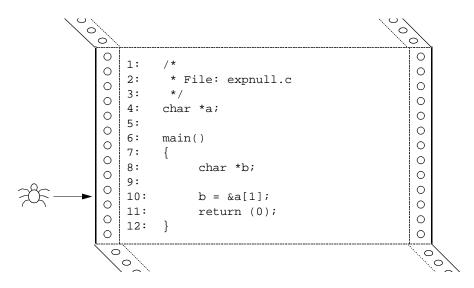
EXPR_NULL

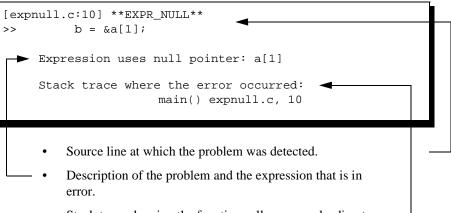
Expression uses NULL pointer

This error is generated whenever an expression operates on the NULL pointer.

Problem

The following code fragment declares a pointer, a, which is initialized to zero by virtue of being a global variable. It then manipulates this pointer, generating the EXPR_NULL error.





• Stack trace showing the function call sequence leading to the error.

Repair

One potential cause of this error is shown in this example. The pointer a is a global variable that will be initialized to zero by the compiler. Since this variable is never modified to point to anything else, it is still NULL when first used.

One way the given code can be corrected is by adding an assignment as follows

It could also be corrected by allocating a block of memory.

A second possibility is that the pointer was set to zero by the program at some point before its subsequent use and not re-initialized. This is common in programs which make heavy use of dynamically allocated memory and which mark freed blocks by resetting their pointers to NULL.

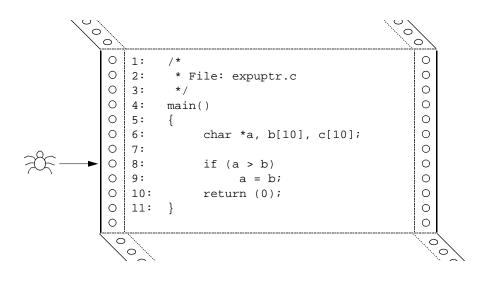
A final common problem is caused when one of the dynamic memory allocation routines, malloc, calloc, or realloc, fails and returns a NULL pointer. This can happen either because your program passes bad arguments or simply because it asks for too much memory. A simple way of finding this problem with *Insight* is to enable the RETURN_FAILURE error code (see page 300) via your .psrc file and run the program again. It will then issue diagnostic messages every time a system call fails, including the memory allocation routines.

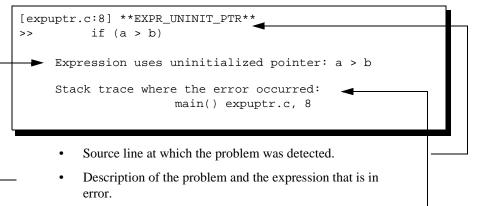
EXPR_UNINIT_PTR Expression uses uninitialized pointer

This error is generated whenever an expression operates on an uninitialized pointer.

Problem

The following code uses an uninitialized pointer.





• Stack trace showing the function call sequence leading to the error.

Repair

This error is normally caused by omitting an assignment statement for the uninitialized variable. The example code can be corrected as follows:

```
1:
       /*
2:
        * File: expuptr.c (modified)
3:
       */
4:
      main()
5:
       {
6:
            char *a, b[10], c[10];
7:
8:
            a = c;
9:
            if (a > b)
10:
                 a = b;
11:
           return (0);
12:
       }
```

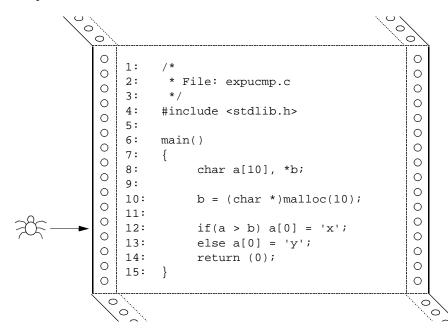
EXPR_UNRELATED_PTRCMP Expression compares unrelated pointers

This error is generated whenever an expression tries to compare pointers that do not point into the same memory block. This only applies to the operators >, >=, <, and <=. The operators == and != are exempt from this case.

The ANSI C-language specification declares this construct undefined except in the special case where a pointer points to an object one past the end of a block.

Problem

The following code illustrates the problem by comparing pointers to two data objects.



Note that the error in this code is not that the two objects a and b are of different data types (array vs. dynamic memory block), but that the comparison in line 12 attempts to compare pointers which do not point into the same memory block. According to the ANSI specification, this is an undefined operation.

```
[expucmp.c:12] **EXPR_UNRELATED_PTRCMP**
           if(a > b) a[0] = 'x';
>>
     Expression compares unrelated pointers: a > b
     Left hand side : 0xf7fffb8c
     In block : 0xf7fffb8c thru 0xf7fffb95 (10 bytes)
                      a, declared at expucmp.c, 8
     Right hand side: 0x00013870
                      : 0x00013870 thru 0x00013879 (10 bytes)
     In block
                      block allocated at:
                      malloc() (interface)
                        main() expucmp.c, 10
     Stack trace where the error occurred:
                        main() expucmp.c, 12
         Source line at which the problem was detected.
         Description of the problem and the expression that is in
         error.
         Description of the two pointers involved in the comparison.
         For each pointer, the associated block of memory is shown
          together with its size and the line number at which it was
          declared or allocated.
```

• Stack trace showing the function call sequence leading to the error.

Repair

While this construct is technically undefined according to the ANSI C specification, it is supported on many machines and its use is fairly common

practice. If your application genuinely needs to use this construct, you can suppress error messages by adding the option

insure++.suppress EXPR_UNRELATED_PTRCMP

to your .psrc file.

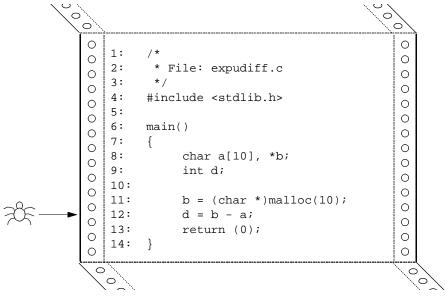
EXPR_UNRELATED_PTRDIFF Expression subtracts unrelated pointers

This error is generated whenever an expression tries to compute the difference between pointers that do not point into the same memory block.

The ANSI C language specification declares this construct undefined except in the special case where a pointer points to an object one past the end of a block.

Problem

The following code illustrates the problem by subtracting two pointers to different data objects.



```
[expudiff.c:12] **EXPR_UNRELATED_PTRDIFF**
           d = b - a;
>>
     Expression subtracts unrelated pointers: b - a
     Left hand side : 0x00013878
     In block : 0x00013878 thru 0x00013881 (10 bytes)
                      b, allocated at:
                      malloc() (interface)
                        main() expudiff.c, 11
     Right hand side: 0xf7fffb8c
     In block
                      : 0xf7fffb8c thru 0xf7fffb95 (10 bytes)
                      a, declared at expudiff.c, 8
     Stack trace where the error occurred:
                        main() expudiff.c, 12
         Source line at which the problem was detected.
         Description of the problem and the expression that is in
         error.
         Description of the two pointers involved in the expression.
         For each pointer the associated block of memory is shown
         together with its size and the line number at which it was
         declared or allocated.
```

 Stack trace showing the function call sequence leading to – the error.

Repair

While this construct is undefined according to the ANSI C language specification, it is supported on many machines and its use is fairly common practice. If your

application genuinely needs to use this construct, you can suppress error messages by adding the option

insure++.suppress EXPR_UNRELATED_PTRDIFF

to your .psrc file.


FREE_BODY


Freeing memory block from body

This error is generated when an attempt is made to de-allocate memory by using a pointer which currently points into the middle of a block, rather than to its beginning.

Problem

The following code attempts to free a memory region using an invalid pointer.





Repair

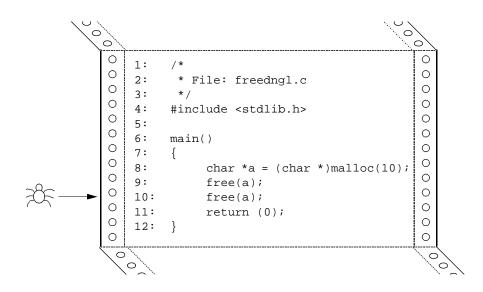
This is normally a serious error. In most cases, the line number indicated in the diagnostics will have a simple error that can be corrected.

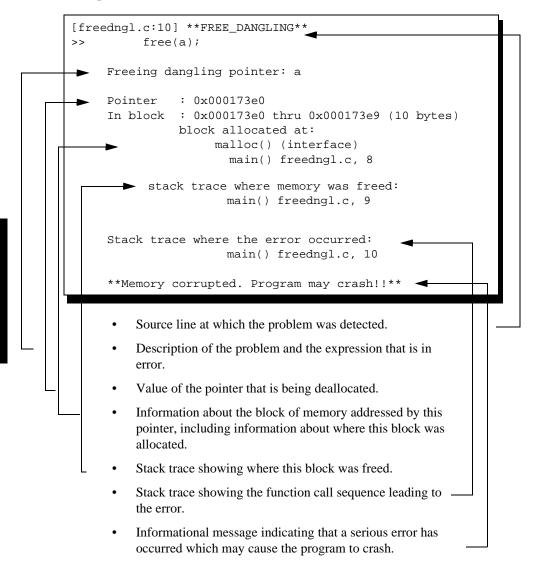
FREE_DANGLING Freeing dangling pointer

This error is generated when a memory block is freed multiple Times New Roman.

Problem

The following code frees the same pointer twice.





Repair

Some systems allow memory blocks to be freed multiple Times New Roman. However, this is not portable and is not a recommended practice.

The information supplied in the diagnostics will allow you to see the line of code which previously de-allocated this block of memory. You should attempt to remove one of the two calls.

If your application is unable to prevent multiple calls to deallocate the same block, you can suppress error messages by adding the option

insure++.suppress FREE_DANGLING

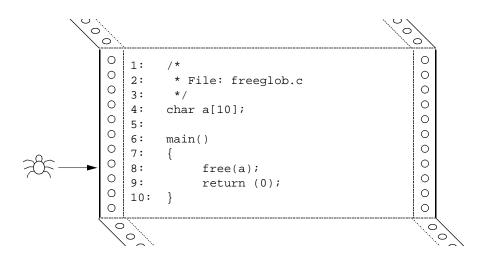
to your .psrc file.

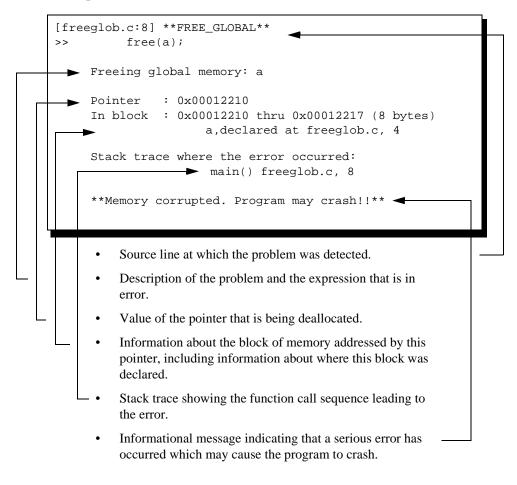
FREE_GLOBAL Freeing global memory

This error is generated if the address of a global variable is passed to a routine that de-allocates memory.

Problem

The following code attempts to deallocate a global variable that was not dynamically allocated.





Repair

Some systems allow this operation, since they keep track of which blocks of memory are actually dynamically allocated, but this is not portable programming practice and is not recommended.

In some cases, this error will result from a simple coding mistake at the indicated source line which can be quickly corrected.

A more complex problem may arise when a program uses both statically and dynamically allocated blocks in the same way. A common example is a linked list in which the head of the list is static, while the other entries are allocated dynamically. In this case, you must take care not to free the static list head when removing entries.

If your application is unable to distinguish between global and dynamically allocated memory blocks, you can suppress error messages by adding the option

insure++.suppress FREE_GLOBAL

to your .psrc file.


FREE_LOCAL


Freeing local memory

This error is generated if the address of a local variable is passed to free.

Problem

The following code attempts to free a local variable that was not dynamically allocated.





Repair

Some systems allow this operation since they keep track of which blocks of memory are actually dynamically allocated, but this is not portable programming practice and is not recommended.

In most cases, this error will result from a simple coding mistake at the indicated source line which can be quickly corrected.

If your application is unable to distinguish between local variables and dynamically allocated memory blocks, you can suppress error messages by adding the option

insure++.suppress FREE_LOCAL

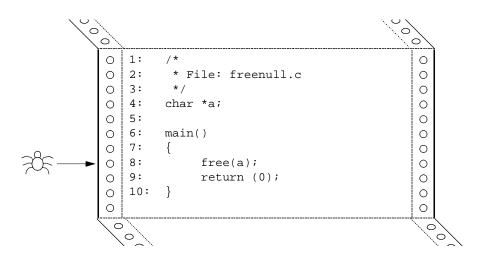
to your .psrc file.

FREE_NULL Freeing NULL pointer

This error is generated whenever an attempt is made to de-allocate memory using the NULL pointer.

Problem

This code attempts to free the pointer a, which has never been assigned. Since this is a global variable, it is initialized to zero by default. This results in the code attempting to free a NULL pointer.



occurred which may cause the program to crash.

Repair

Some systems allow this operation, but this is not portable programming practice and is not recommended.

A potential cause of this error is the one shown in the example - a pointer that never got explicitly initialized before being used. The given example can be corrected by adding an allocation as follows

```
/*
 * File: freenull.c (modified)
 */
#include <stdlib.h>
char *a;
```

A second fairly common possibility is that a block of dynamically allocated memory associated with the pointer has already been freed, and its pointer reset to NULL. In this case, the error could mean that a second attempt is being made to free the same memory block.

A final common problem is caused when one of the dynamic memory allocation routines, malloc, calloc, or realloc, fails and returns a NULL pointer. This can happen either because your program passes bad arguments, or simply because it asks for too much memory. A simple way of finding this problem with *lnsight* is to enable the RETURN_FAILURE error code (see page 300) via your .insight file and run the program again. It will then issue diagnostic messages every time a system call fails, including the memory allocation routines.

If your application needs to free NULL pointers, you can suppress these error messages by adding the option

```
insure++.suppress FREE_NULL
```

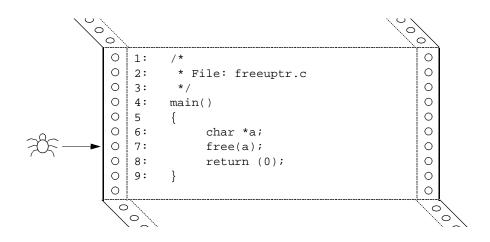
to your .psrc file.


FREE_UNINIT_PTR Freeing uninitialized pointer

This error is generated whenever an attempt is made to de-allocate memory by means of an uninitialized pointer.

Problem

This code attempts to free a pointer which has not been initialized.





Repair

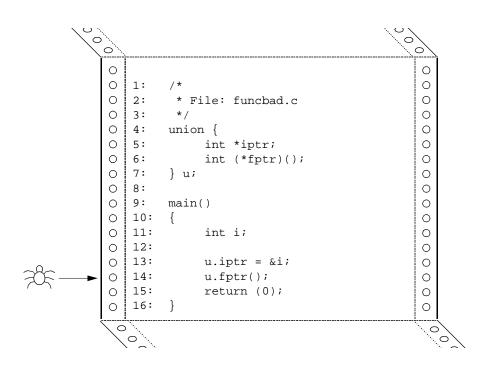
Some systems appear to allow this operation, since they will refuse to free memory that was not dynamically allocated. Relying on this behavior is very dangerous, however, since an uninitialized pointer may "accidentally" point to a block of memory that *was* dynamically allocated, but should not be freed.

FUNC_BAD Function pointer is not a function

This error is generated when an attempt is made to call a function through an invalid function pointer.

Problem

One simple way to generate this error is through the use of the union data type. If the union contains a function pointer which is invoked after initializing some other union member, this error can occur.



[funcbad.c:14] **FUNC_BAD**
>> u.fptr();
Function pointer is not a function: u.fptr
Pointer : 0xf7fff8cc In block : 0xf7fff8cc thru 0xf7fff8cf (4 bytes,1 element) i, declared at funcbad.c, 11
Stack trace where the error occurred:
Memory corrupted. Program may crash!!
• Source line at which the problem was detected.
• Description of the problem and the expression that is in error.
The value of the pointer through which the call is being attempted.
Description of the memory block to which this pointer actually points, including its size and the source line of its declaration.
• Stack trace showing the function call sequence leading to the error.
• Informational message indicating that a serious error has

Repair

The description of the memory block to which the pointer points should enable you to identify the statement which was used to assign the function pointer incorrectly.

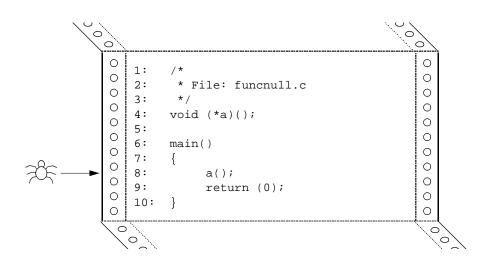
Error Codes

FUNC_NULL Function pointer is NULL

This error is generated when a function call is made via a NULL function pointer.

Problem

This code attempts to call a function through a pointer that has never been explicitly initialized. Since the pointer is a global variable, it is initialized to zero by default, resulting in the attempt to call a NULL pointer.



Repair

The most common way to generate this problem is the one shown here, in which the pointer never got explicitly initialized and is set to zero. This case normally requires the addition of an assignment statement prior to the call as shown below

```
/*
 * File: funcnull.c (modified)
 */
void (*a)();
extern void myfunc();
main()
```

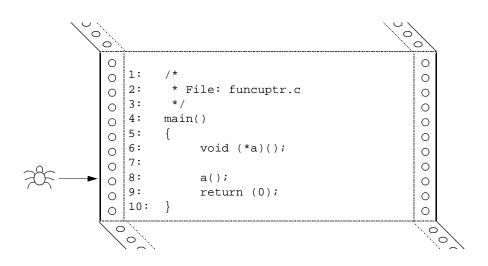
A second fairly common programming practice is to terminate arrays of function pointers with NULL entries. Code that scans a list looking for a particular function may end up calling the NULL pointer if its search criterion fails. This normally indicates that protective programming logic should be added to prevent against this case.

FUNC_UNINIT_PTR Function pointer is uninitialized

This error is generated when a call is made through an uninitialized function pointer.

Problem

This code attempts to call a function through a pointer that has not been set.



Repair

This problem normally occurs because some assignment statement has been omitted from the code. The current example can be fixed as follows

occurred which may cause the program to crash.

HEAP_CORRUPT The heap is corrupt

This error is generated when Insight detects that the heap has been corrupted. These messages can only be generated if the malloc_replace option is on.

Typically, *Insight* will identify a serious problem before it corrupts the heap. If the corruption occurs in code which was not compiled with *Insight*, however, it may not be found for a while. Hopefully, you will discover that the problem is in a file for which you have source code. If this is the case, you can recompile that file with *Insight* and continue debugging.

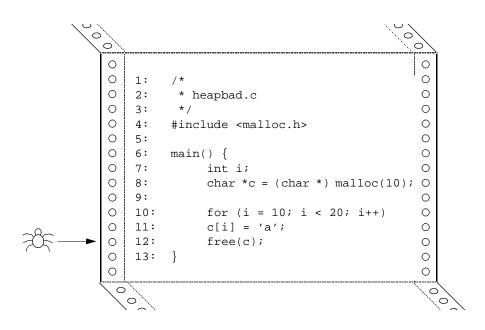
Problem


One simple way to generate this error is to corrupt memory in a routine not compiled with *Insight*.

Compile the program with your normal compiler and link it with Insight, e.g.

```
gcc -g -c heapbad.c
insight -g -o heapbad heapbad.o
```

./heapbad





Repair

Since the above message seemed to occur in the file heapbad.c, which was not

processed with *Insight*, the simplest thing to do is process this file with *Insight*.

insight -g -o heapbad heapbad.c

In this case, the bug is quickly identified as a WRITE_BAD_INDEX, and can be repaired accordingly.

INSIGHT_ERROR Internal errors (various)

This error code is reserved for fatal errors that *Insight* is unable to deal with adequately such as running out of memory, or failing to open a required file.

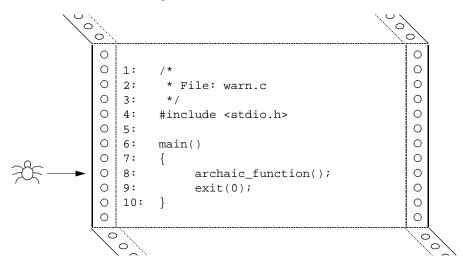
Unrecognized options in .psrc files can also generate this error.

INSIGHT_WARNING Errors from iic_warning calls

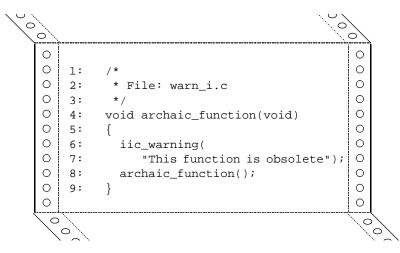
This error code is generated when *lnsight* encounters a call to the *iic_warning* interface function.

Example

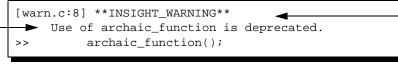
The following code contains a call to a function called archaic_function whose use is to be discouraged.



In order to use the *iic_warning* capability, we can make an interface to the archaic_function as follows.



Diagnosis (during compilation)



- Source line at which the problem was detected.
- Description of the problem and the expression that is in error.

Repair

This error category is suppressed by default, so you must add the option

```
insure++.unsuppress INSIGHT_WARNING
```

to your .psrc file before compiling code which uses it.

There are many uses for iic_warning and the INSIGHT_WARNING error, so no specific suggestions for error correction are appropriate. Hopefully, the messages displayed by the system will provide sufficient assistance.

LEAK_ASSIGN


Memory leaked due to pointer reassignment

This error is generated whenever a pointer assignment occurs which will prevent a block of dynamically allocated memory from ever being freed. Normally this happens because the pointer being changed is the only one that still points to the dynamically allocated block.

Problem

This code allocates a block of memory, but then reassigns the pointer to the block to a static memory block. As a result, the dynamically allocated block can no longer be freed.

0 C C 0 0 1: /* 0 Ο 2: * File: leakasgn.c Ο Ο 3: */ 0 Ο 4: #include <stdlib.h> 0 Ο 5: 0 Ο 6: main() 0 Ο 7: { 0 Ο 8: char *b, a[10]; 0 Ο 9: 0 Ο 10: b = (char *)malloc(10);0 Ο 11: b = a;0 0 12: return (0); 0 Ο 13: } 0 Ο 0 0 0 0



Repair

In many cases, this problem is caused by simply forgetting to free a previously allocated block of memory when a pointer is reassigned. For example, the leak in the example code can be corrected as follows

```
10: b = (char *)malloc(10);
11: free(b);
12: b = a;
```

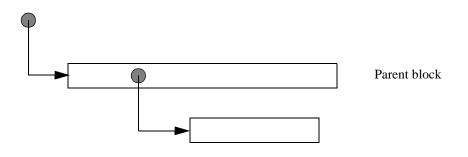
Some applications may be unable to free memory blocks and may not need to worry about their permanent loss. To suppress these error messages, add the option

insure++.suppress LEAK_ASSIGN

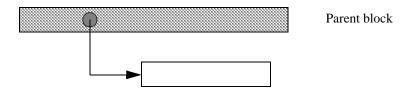
to your .psrc file.

LEAK_FREE Memory leaked freeing block

This problem can occur when a block of memory contains a pointer to another dynamically allocated block, as indicated in the following figure.

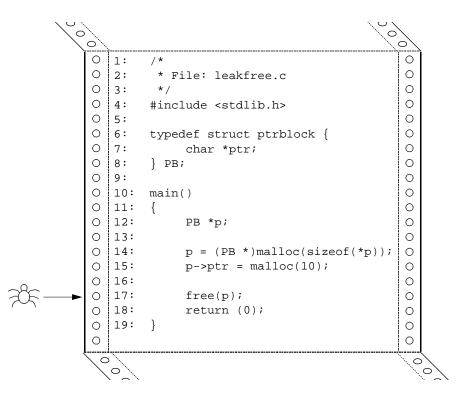


If the main memory block is freed its memory becomes invalid, which means that the included pointer can no longer be used to free the second block. This causes a permanent memory leak.




Problem

This code defines PB to be a data structure that contains a pointer to another block of memory.



We first create a single PB and then allocate a block of memory for it to point to. The call to free on the PB then causes a permanent memory leak, since it frees the memory containing the only pointer to the second allocated block. This latter block can no longer be freed.



Repair

In many cases, this problem is caused by forgetting to free the enclosed blocks when freeing their container. This can be corrected by adding a suitable call to free the memory before freeing the parent block. Caution must be used when doing this, however, to ensure that the memory blocks are freed in the correct order. Changing the example in the following manner, for example, would still generate the same error:

```
free(p);
free(p->ptr);
```

because the blocks are freed in the wrong order. The contained blocks must be freed before their parents, because the memory becomes invalid as soon as it is freed. Thus, the second call to free in the above code fragment might fail, because the value p->ptr is no longer valid. It is quite legal, for example, for the first call to free to have set to zero or otherwise destroyed the contents of its memory block.¹

Some applications may be unable to free memory blocks and may not need to worry about their permanent loss. To suppress these error messages in this case add the option

insure++.suppress LEAK_FREE

to your .psrc file.

^{1.} Many systems allow the out of order behavior, although it is becoming less portable as more and more systems move to dynamically re-allocated (moveable) memory blocks.

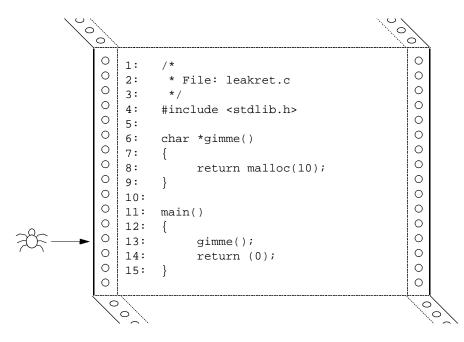
LEAK_RETURN

Memory leaked by ignoring returned value

This error is generated whenever a function returns a pointer to a block of memory which is then ignored by the calling routine. In this case, the allocated memory block is permanently lost and can never be freed.

Problem

This code calls the function gimme, which returns a memory block that is subsequently ignored by the main routine.



```
[leakret.c:8] **LEAK_RETURN**
>> gimme();
Memory leaked ignoring return value: <return>
Lost block: 0x000173e8 thru 0x000173f1 (10 bytes)
block allocated at:
malloc() (interface)
gimme() leakret.c, 8
main() leakret.c, 13
Stack trace where the error occurred:
main() leakret.c, 13
```

- Source line at which the problem was detected.
- Description of the problem and the block that is to be lost.
- Description of the block of memory that is about to be lost, including its size and the line number at which it was allocated.

Repair

This problem usually results from an oversight on the part of the programmer, or a misunderstanding of the nature of the pointer returned by a routine. In particular, it is someTimes New Roman unclear whether the value returned points to a static block of memory, which will not need to be freed, or a dynamically allocated one, which should be. Some applications may be unable to free memory blocks and may not need to worry about their permanent loss. To suppress these error messages in this case add the option

insure++.suppress LEAK_RETURN

to your .psrc file.

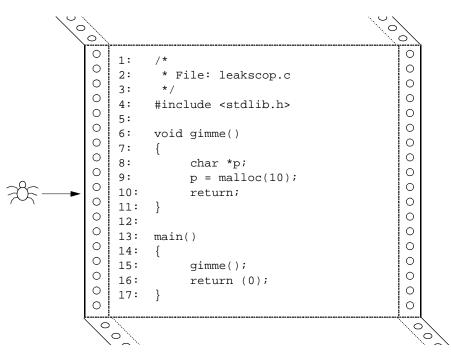
LEAK_SCOPE

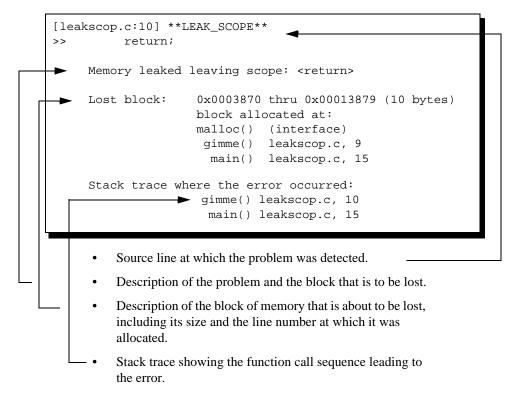
Memory leaked leaving scope

This error is generated whenever a function allocates memory for its own use and then returns without freeing it or saving a pointer to the block in an external variable. The allocated block can never be freed.

Problem

This code calls the function gimme, which allocates a memory block that is never freed.





Repair

This problem usually results from an oversight on the part of the programmer and is cured by simply freeing a block before returning from a routine. In the current example, a call to free(p) before line 10 would cure the problem.

A particularly easy way to generate this error is to return from the middle of a routine, possibly due to an error condition arising, without freeing previously allocated data. This bug is easy to introduce when modifying existing code.

Some applications may be unable to free memory blocks and may not need to worry about their permanent loss. To suppress these error messages in this case add the option

insure++.suppress LEAK_SCOPE

to your .psrc file.

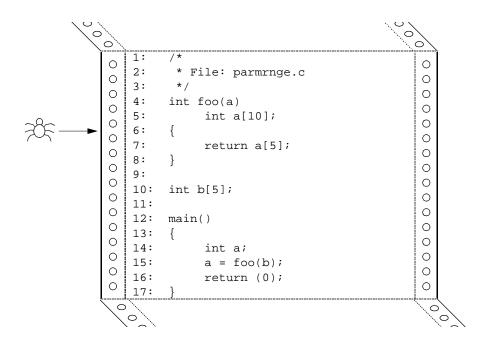
PARM_BAD_RANGE

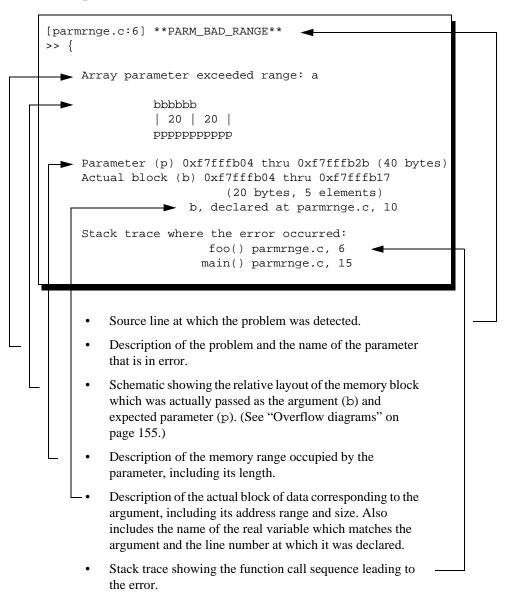
Array parameter exceeded range

This error is generated whenever a function parameter is declared as an array, but has more elements than the actual argument which was passed.

Problem

The following code fragment shows an array declared with one size in the main routine and then used with another in a function.





Repair

This error is normally straightforward to correct based on the information presented in the diagnostic output.

The simplest solution is to change the definition of the array in the called routine to indicate an array of unknown size, i.e., replace line 5 with

```
parmrnge.c, 5 int a[];
```

This declaration will match any array argument and is the recommended approach whenever the called routine will accept arrays of variable size.

An alternative is to change the declaration of the array in the calling routine to match that expected. In this case, line 10 could be changed to

```
parmrnge.c, 10 int b[10];
```

which now matches the argument declaration.

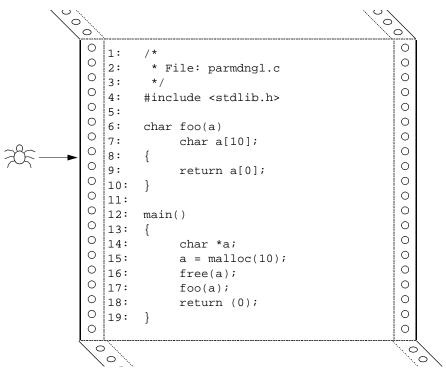
PARM_DANGLING

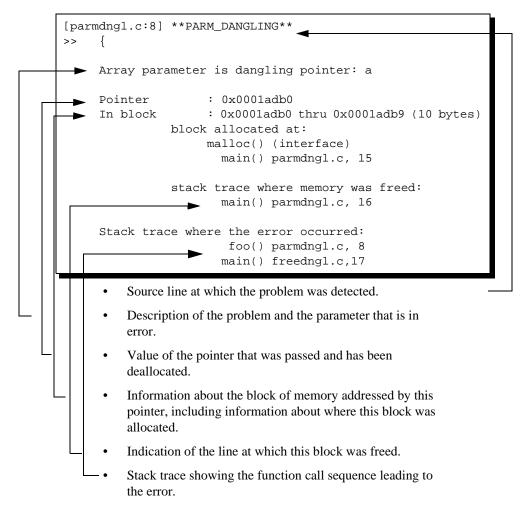
Array parameter is dangling pointer

This error is generated whenever a parameter declared as an array is actually passed a pointer to a block of memory that has been freed.

Problem

The following code frees its memory block before passing it to foo.





Repair

This error is normally caused by freeing a piece of memory too soon.

A good strategy is to examine the line of code indicated by the diagnostic message which shows where the memory block was freed and check that it should indeed have been de-allocated.

A second check is to verify that the correct parameter was passed to the subroutine.

A third strategy which is someTimes New Roman useful is to NULL pointers that have been freed and then check in the called subroutine for this case. Code similar to the following is often useful

```
#include <stdlib.h>
char foo(a)
     char *a;
{
     if(a) return a[0];
     return '!';
}
main()
{
     char *a;
     a = (char *)malloc(10);
     free(a);
     a = NULL;
     foo(a);
     return (0);
}
```

The combination of resetting the pointer to NULL after freeing it and the check in the called subroutine prevents misuse of dangling pointers.

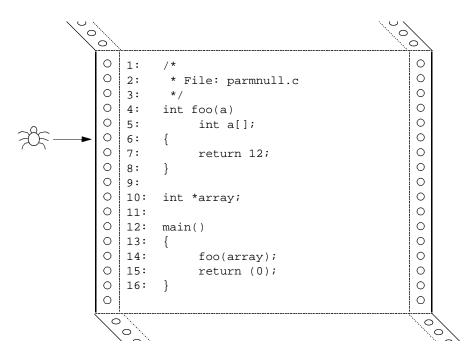
PARM_NULL

Array parameter is NULL

This error is generated whenever a parameter declared as an array is actually passed a NULL pointer.

Problem

The following code fragment shows a function which is declared as having an array parameter, but which is invoked with a NULL pointer. The value of array is NULL because it is a global variable, initialized to zero by default.



```
[parmnull:6] **PARM_NULL**
>> {
    Array parameter is null: a
    Stack trace where the error occurred:
        foo() parmnull.c, 6
        main() parmnull.c, 14
```

- Source line at which the problem was detected.
- Description of the problem and the name of the parameter that is in error.
- Stack trace showing the function call sequence leading to the error.

Repair

A common cause of this error is the one given in this example, a global pointer which is initialized to zero by the compiler and then never reassigned. The correction for this case is to include code to initialize the pointer, possibly by allocating dynamic memory or by assigning it to some other array object.

For example, we could change the main routine of the example to

```
main()
{
    int local[10];
    array = local;
    foo(array);
}
```

This problem can also occur when a pointer is set to NULL by the code (perhaps to indicate a freed block of memory) and then passed to a routine that expects an array as an argument.

In this case, *Insight* distinguishes between functions whose arguments are declared as arrays

```
int foo(a)
                                   int a[];
{
```

and those with pointer arguments

The latter type will not generate an error if passed a NULL argument, while the former will.

A final common problem is caused when one of the dynamic memory allocation routines, malloc, calloc, or realloc, fails and returns a NULL pointer. This can happen either because your program passes bad arguments or simply because it asks for too much memory. A simple way of finding this problem with *lnsight* is to enable the RETURN_FAILURE error code (see page 300) via your .insight file and run the program again. It will then issue diagnostic messages every time a system call fails, including the memory allocation routines.

If your application cannot avoid passing a NULL pointer to a routine, you should either change the declaration of its argument to the second style or suppress these error messages by adding the option

insure++.suppress PARM_NULL

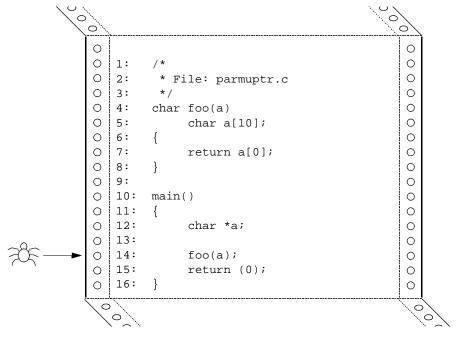
to your .psrc file.

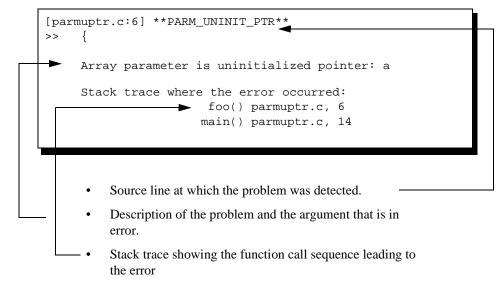
PARM_UNINIT_PTR Array parameter is uninitialized pointer

This error is generated whenever an uninitialized pointer is passed as an argument to a function which expects an array parameter.

Problem

This code passes the uninitialized pointer a to routine foo.





Repair

This problem is usually caused by omitting an assignment or allocation statement that would initialize a pointer. The code given, for example, could be corrected by including an assignment as shown below.

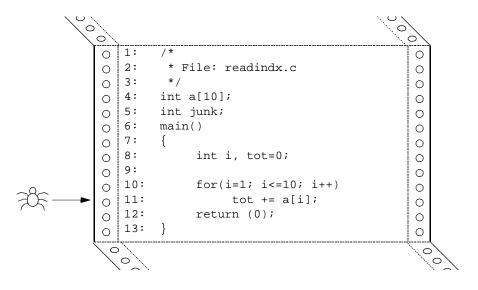
READ_BAD_INDEX Reading array out of range

This error is generated whenever an illegal value will be used to index an array. It is a particularly common error that can be very difficult to detect, especially if the out-of-range elements happen to have zero values.

If this error can be detected during compilation, an error will be issued instead of the normal runtime error.

Problem

This code attempts to access an illegal array element due to an incorrect loop range.



[readindx.c:11] **READ_BAD_INDEX** >> tot += a[i]; Reading array out of range: a[i] Index used: 10 Valid range: 0 thru 9 (inclusive) Stack trace where the error occurred: main() readindx.c, 11 • Source line at which the problem was detected. • Description of the problem and the expression that is in error. • Illegal index value used. • Valid index range for this array. • Stack trace showing the function call sequence leading to

Repair

the error.

One common source of this error is using "stretchy" arrays without telling *Insight* about them. A "stretchy" array is an array whose size is only determined at runtime. For an example as well as an explanation of how to use *Insight* with "stretchy" arrays, see page 41.

Other typical sources of this error include loops with incorrect initial or terminal conditions, as in this example, for which the corrected code is:

```
main()
{
    int i, tot=0, a[10];
    for(i=0; i<sizeof(a)/sizeof(a[0]); i++)
        tot += a[i];
    return (0);
}</pre>
```

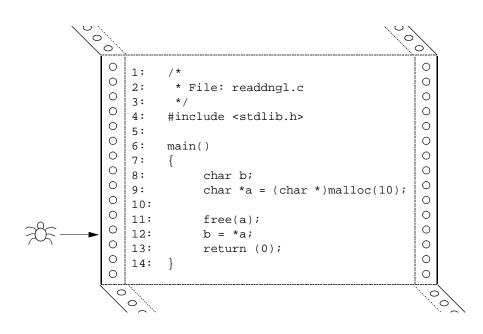
READ_DANGLING

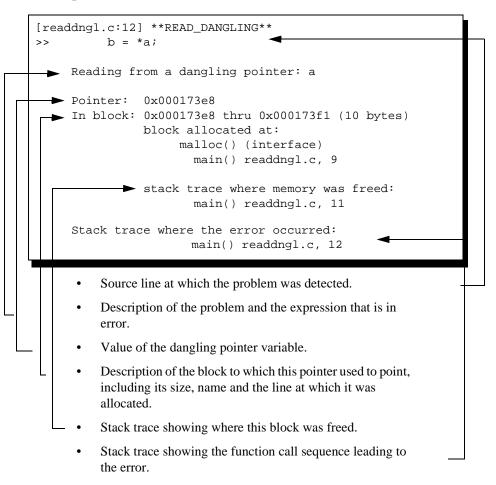
Reading from a dangling pointer

This problem occurs when an attempt is made to dereference a pointer that points to a block of memory that has been freed.

Problem

This code attempts to use a piece of dynamically allocated memory after it has already been freed.





Repair

Check that the de-allocation that occurs at the indicated location should, indeed, have taken place. Also check that the pointer you are using should really be pointing to a block allocated at the indicated place.

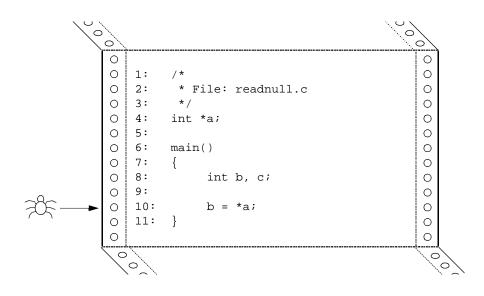
Error Codes

READ_NULL Reading NULL pointer

This error is generated whenever an attempt is made to dereference a NULL pointer.

Problem

This code attempts to use a pointer which has not been explicitly initialized. Since the variable a is global, it is initialized to zero by default, which results in dereferencing a NULL pointer in line 10.



Reading null pointer: a

Stack trace where the error occurred: main() readnull.c, 10

Memory corrupted. Program may crash!!

- Source line at which the problem was detected.
- Description of the problem and the expression that is in error.
- • Stack trace showing the function call sequence leading to the error.
 - Informational message indicating that a serious error has occurred which may cause the program to crash.

Repair

A common cause of this problem is the one shown in the example - use of a pointer that has not been assigned and which is initialized to zero. This is usually due to the omission of an assignment or allocation statement which would give the pointer a reasonable value.

The example code might, for example, be corrected as follows

5:
6: main()
7: {
8: int b, c;
9:
10: a = &c;
11: b = *a;
12: }

A second common source of this error is code which dynamically allocates memory, but then zeroes pointers as blocks are freed. In this case, the error would indicate reuse of a freed block.

A final common problem is caused when one of the dynamic memory allocation routines, malloc, calloc, or realloc, fails and returns a NULL pointer. This can happen either because your program passes bad arguments or simply because it asks for too much memory. A simple way of finding this problem with *lnsight* is to enable the RETURN_FAILURE error code (see page 300) via your .psrc file and run the program again. It will then issue diagnostic messages every time a system call fails, including the memory allocation routines.

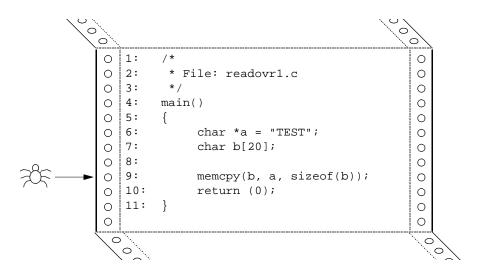
READ_OVERFLOW

Reading overflows memory

This error is generated whenever a read operation would access a piece of memory beyond the valid range for a block.

Problem #1

This code attempts to copy a string into the array b. Note that although the array is large enough, the memcpy operation will fail, since it attempts to read past the end of the string a.

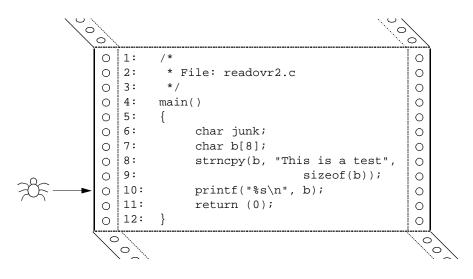


	<pre>[readovr1.c:9] **READ_OVERFLOW**</pre>				
	>>	<pre>memcpy(b, a, sizeof(b));</pre>			
	→ R	eading overflows memory: <argument 2=""></argument>			
		bbbbb 5 15 rrrrrrrrrrrr			
		eading (r): 0x00012218 thru 0x0001222b (20 bytes) rom block(b): 0x00012218 thru 0x0001221c (5 bytes) a, declared at readovr1.c, 6			
	S	<pre>tack trace where the error occurred: memcpy() (interface) main() readovr1.c, 9</pre>			
		Source line at which the problem was detected.			
		• Description of the problem and the expression that is in error.			
	-	 Schematic showing the relative layout of the actual memory block (b) and region being read (r). (See "Overflow diagrams" on page 155.) 			
	Ŀ	• Range of memory being read and description of the block from which the read is taking place, including its size and the location of its declaration.			
	•	• Stack trace showing the function call sequence leading to			

Problem #2

A second fairly common case arises when strings are not terminated properly. The code shown below copies a string using the strncpy routine, which leaves it

non-terminated since the buffer is too short. When we attempt to print this message, an error results.



```
[readovr2.c:10] **READ_OVERFLOW**
           printf("%s\n", b);
>>
      String is not null terminated within range: b
      Reading
                  : 0xf7fffb50
     From block: 0xf7fffb50 thru 0xf7fffb57 (8 bytes)
                 b, declared at readovr2.c, 7
      Stack trace where the error occurred:
                          main() readovr2.c, 10
          Source line at which the problem was detected.
          Description of the problem and the expression that is in
          error.
          Pointer being used as a string.
          Block from which the read is taking place, including its size
          and the location of its declaration.
          Stack trace showing the function call sequence leading to
          the error.
```

A slight variation on this misuse of strings occurs when the pointer, passed as a string, lies completely outside the range of its buffer. In this case, the diagnostics will appear as above except that the description line will contain the message

Alleged string does not begin within legal range

Problem #3

This code attempts to read past the end of the allocated memory block by reading the second element of the union.

0 0 0 C 0 Ο 1: /* 0 Ο 2: * File: readovr3.c 0 0 3: */ 0 Ο 4: #include <stdlib.h> 0 0 5: 0 Ο struct small { 6: 0 0 7: int x; 0 Ο 8: }; 0 0 9: 0 Ο struct big { 10: 0 Ο double y; 11: 0 0 12: }; Ο Ο 13: 0 0 14: union two 0 0 15: { 0 0 16: struct small a; \cap 0 17: struct big b; 0 0 18: }; 0 0 19: 0 Ο 20: int main() 0 0 21: { 0 0 22: struct small *var1; 0 0 23: union two *ptr; 0 0 24: double d; 0 0 25: 0 \bigcirc 26: var1 = (struct small *) Ο 0 malloc (sizeof(struct small)); 0 0 27: ptr = (union two *) var1; 0 0 28: d = ptr -> b.y;0 0 29: return (0); 0 Ο 30: } 0 Ο 0 0 0 C

```
[readovr3.c:28] **READ_OVERFLOW**
           d = ptr -> b.y;
>>
     Structure reference out of range: ptr
           bbbbb
            4 4
           rrrrrrrr
     Reading
                 (r): 0x0001fce0 thru 0x0001fce7 (8 bytes)
     From block(b): 0x0001fce0 thru 0x0001fce3 (4 bytes)
                       block allocated at:
                        malloc() (interface)
                          main() readovr3.c, 26
     Stack trace where the error occurred:
                          main() readovr3.c, 28
          Source line at which the problem was detected.
      •
          Description of the problem and the expression that is in
          error.
          Schematic showing the relative layout of the actual
          memory block (b) and region being read (r). (See
          "Overflow diagrams" on page 155.)
          Range of memory being read and description of the block
          from which the read is taking place, including its size and
          the location of its declaration.
          Stack trace showing the function call sequence leading to
          the error.
```

Problem #4

This code shows a C++ example that can occur when using inheritance and casting pointers incorrectly.



 \circ 0 0 0 0 Ο Ο 0 1: /* 0 0 2: * File: readover.C 0 Ο */ 3: 0 0 4: #include <stdlib.h> 0 0 5: 0 0 6: class small 0 Ο 7: { 0 0 8: public: 0 Ο 9: int x; 0 0 10: }; 0 0 11: Ο Ο 12: class big : public small 0 Ο 13: { 0 Ο 14: public: 0 Ο 15: double y; 0 0 16: }; Ο 0 17: Ο 0 18: int main() 0 0 19: { Ο 20: 0 small *var1; Ο 21: 0 big *var2; Ο 22: double d; 0 0 Ο 23: Ο 24: var1 = new small; Ο 0 Ο 25: var2 = (big *) var1; 0 Ο 26: d = var2 - y;0 27: 0 return (0); 0 Ο 28: } 0 0 0 0 0 0 0 0 0 0

the error.

```
[readover.C:26] **READ_OVERFLOW**
           d = var2 - y;
>>
     Structure reference out of range: var2
           bbbbb
           8
                     rrrrrr
     Reading
                 (r): 0x0001fce0 thru 0x0001fce7 (8 bytes)
     From block(b): 0x0001fce0 thru 0x0001fce3 (4 bytes)
                       var1, allocated at:
                 operator new()
                          main() readover.C, 24
     Stack trace where the error occurred:
                          main() readover.C, 26
          Source line at which the problem was detected.
      •
          Description of the problem and the expression that is in
          error.
          Schematic showing the relative layout of the actual
          memory block (b) and region being read (r). (See
          "Overflow diagrams" on page 155.)
          Range of memory being read and description of the block
          from which the read is taking place, including its size and
          the location of its declaration.
          Stack trace showing the function call sequence leading to
```

Repair

These errors often occur when reading past the end of a string or using the sizeof operator incorrectly. In most cases, the indicated source line contains a simple error.

The code for problem #1 could, for example, be corrected by changing line 9 to

```
memcpy(b, a, strlen(a)+1);
```

READ_UNINIT_MEM Reading uninitialized memory

The use of uninitialized memory is a difficult problem to isolate, since the effects of the problem may not show up till much later. This problem is complicated by the fact that quite a lot of references to uninitialized memory are harmless.

To deal with these issues, *Insight* distinguishes two sub-categories of the READ_UNINIT_MEM error class

- COPY This error code is generated whenever an application assigns a variable using an uninitialized value. In itself, this may not be a problem, since the value may be reassigned to a valid value before use or may never be used. This error category is suppressed by default.
- read This code is generated whenever an uninitialized value is used in an expression or some other context where it must be incorrect. This error category is enabled by default, but is detected only if the checking_uninit option is on. (see page 127)

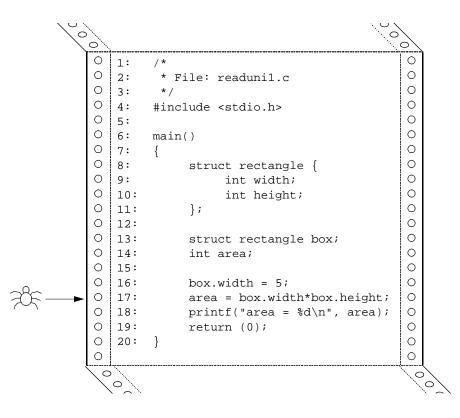
The difference between these two categories is illustrated in the following examples.

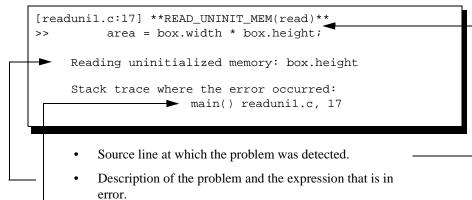


Versions of *Insight* earlier than 3.0 had full uninitialized memory checking disabled by default, due to significant performance penalties at compile time. This problem has been solved, and full checking is now on by default. It may still be disabled by setting the .psrc option "checking_uninit off" (see page 127). If full uninitialized memory checking is disabled, uninitialized pointers will still be detected, but will be reported in the READ_UNINIT_PTR category. (see page 296)

Problem #1

This code attempts to use a structure element which has never been initialized.

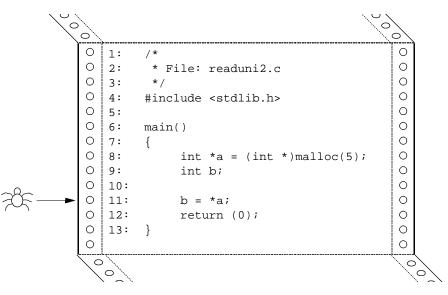




 Stack trace showing the function call sequence leading to the error.

Problem #2

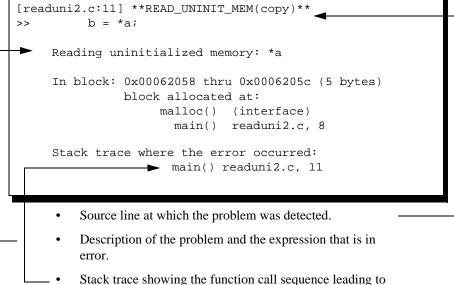
This code assigns the value b using memory returned by the malloc system call, which is uninitialized.



The code in line 11 of this example falls into the copy error sub-category, since the uninitialized value is merely used to assign another variable. If b were later used in an expression, it would then generate a READ_UNINIT_MEM(read) error.



If the ints in lines 8 and 9 of the above example were replaced by chars, the error would not be detected by default. To see the error in the new example, you would need to set the .psrc option "checking_uninit_min_size 1". For more information about this option, see page 127.



• Stack trace showing the function call sequence leading to the error.

Repair

As mentioned earlier, the READ_UNINIT_MEM(copy) error category is suppressed by default, so you will normally only see errors in the read category. In many cases, these will be errors that can be simply corrected by initializing the appropriate variables. In other cases, these values will have been assigned from other uninitialized variables, which can be detected by unsuppressing the copy sub-category and running again.

READ_UNINIT_PTR Reading from uninitialized pointer

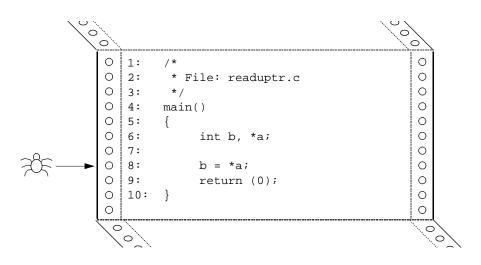
This error is generated whenever an uninitialized pointer is dereferenced.

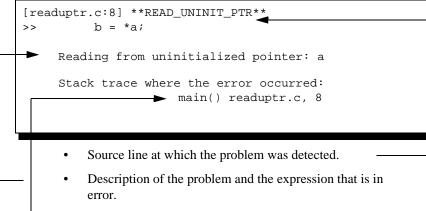


This error category will be disabled if full uninitialized memory checking is in effect (the default). In this case, errors are detected in the READ_UNINIT_MEM category instead. (see page 291)

Problem

This code attempts to use the value of the pointer a, even though it has never been initialized.





• Stack trace showing the function call sequence leading to the error.

Repair

This problem is usually caused by omitting an assignment or allocation statement that would initialize a pointer. The code given, for example, could be corrected by including an assignment as shown below.

```
/*
 * File: readuptr.c (Modified)
 */
main()
{
    int b, *a, c;
    a = &c;
    b = *a;
    return (0);
}
```

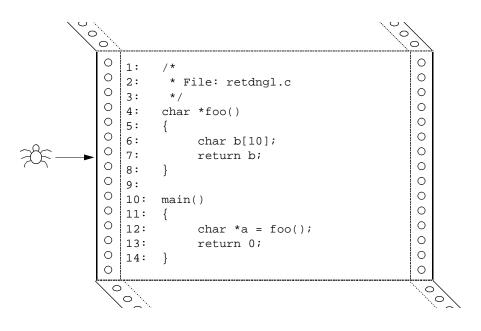
RETURN_DANGLING

Returning pointer to local variable

This error is generated whenever a function returns a pointer to a (non-static) local variable. Since the stack frame of this routine will disappear when the function returns, this pointer is never valid.

Problem

The following code shows the routine foo returning a pointer to a local variable.



Diagnosis (during compilation)

[retdngl.c:7] **RETURN_DANGLING**

```
    Returning pointer to local variable: b.
return b;
```

- Source line at which the problem was detected.
- Description of the problem and the expression that is in error.

Repair

>>

The pointer returned in this manner can be made legal in one of several ways.

• Declaring the memory block static in the called routine, i.e., line 6 would become

static char b[10];

• Allocating a block dynamically instead of on the stack and returning a pointer to it, e.g.

```
char *foo()
{
    return malloc(10);
}
```

• Making the memory block into a global variable rather than a local one.

Occasionally, the value returned from the function is never used in which case it is safest to change the declaration of the routine to indicate that no value is returned.

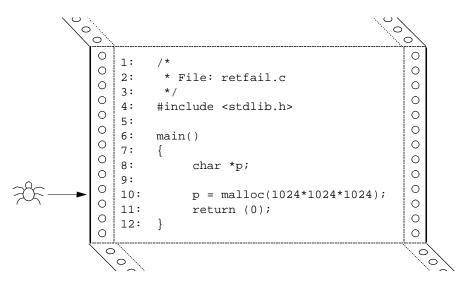
RETURN_FAILURE

Function call returned an error

A particularly difficult problem to track with conventional methods is that of incorrect return code from system functions. *Insight* is equipped with interface definitions for system libraries that enable it to check for errors when functions are called. Normally, these messages are suppressed, since applications often include their own handling for system calls that return errors. In some cases, however, it may be useful to enable these messages to track down totally unexpected behavior.

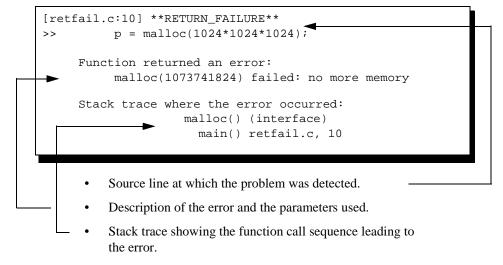
Problem

A particularly common problem occurs when applications run out of memory as in the following code.



Diagnosis

Normally, this code will run without displaying any messages. If RETURN_FAILURE messages are enabled, however, the following display will result.



Repair

These messages are normally suppressed, but can be enabled by adding the option

insure++.unsuppress RETURN_FAILURE

to your .psrc file.

RETURN_INCONSISTENT Function has inconsistent return type

Insight checks that each function returns a result consistent with its declared data type, and that a function with a declared return type actually returns an appropriate value.

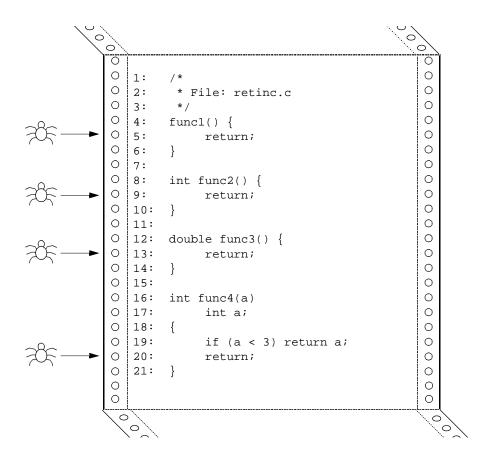
Because there are several different ways in which functions and return values can be declared, *Insight* divides up this error category into four levels or subcategories as follows:

Level 1	Function has no explicitly declared return type (and so defaults to int) and returns no value. (This error level is normally suppressed.)
Level 2	Function is explicitly declared to return type int but returns nothing.
Level 3	Function explicitly declared to return a data type other than int but returns no value.
Level 4	The function returns a value of one type at one statement and another data type at another statement.

In many applications, errors at levels 1 and 2 need to be suppressed, since older codes often include these constructs.

Problem

The following code demonstrates the four different error levels.



Diagnosis (During compilation).

```
[retinc.c:4] **RETURN_INCONSISTENT(1)**
 Function funcl has an inconsistent return type.
     Declared return type implcitly "int",
          but returns no value.
>> func1() {
[retinc.c:8] **RETURN INCONSISTENT(2)**
     Function func2 has an inconsistent return type.
     Declared return type "int", but returns no value.
>> int func2() {
[retinc.c:12] **RETURN_INCONSISTENT(3)**
     Function func2 has an inconsistent return type.
     Declared return type "double", but returns no value.
>> double func3() {
[retinc.c:20] **RETURN_INCONSISTENT(4)**
     Function func4 has an inconsistent return type.
     Returns value in one location, and not in another.
>> return;
```

- Source line at which the problem was detected.
- Description of the error and the parameters used.

Repair

As already suggested, older codes often generate errors at levels 1 and 2 which are not particularly serious. You can either correct these problems by adding suitable declarations or suppress them by adding the option

```
insure++.suppress RETURN_INCONSISTENT(1, 2)
```

to your .psrc file.

Errors at levels 3 and 4 should probably be investigated and corrected.

UNUSED_VAR Unused variables

Insight has the ability to detect unused variables in your code. Since these are not normally errors, but informative messages, this category is disabled by default.

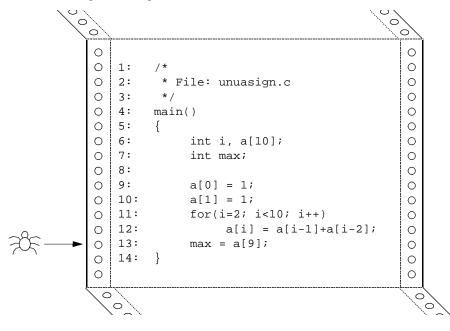
Two different sub-categories are distinguished

assigned The variable is assigned a value but never used.

unused The variable is never used.

Problem #1

The following code assigns a value to the variable max but never uses it.



Diagnosis (during compilation)

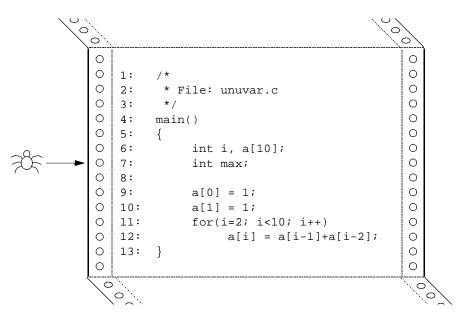
Normally this code will run without displaying any messages. If UNUSED_VAR messages are enabled, however, the following display will result.

```
[unuasign.c:7] **UNUSED_VAR(assigned)**
    Variable assigned but never used: max
        int max;
```

- Source line at which the problem was detected.
- Description of the error and the parameters used.

Problem #2

The following code never uses the variable max.



Diagnosis (during compilation)

If UNUSED_VAR messages are enabled, however, the following display will result.

```
[unuvar.c:7] **UNUSED_VAR(unused)**
Variable declared but never used: max
>> int max;
```

- Source line at which the problem was detected.
- Description of the error and the parameters used.

Repair

These messages are normally suppressed but can be enabled by adding the option

insure++.unsuppress UNUSED_VAR

to your .psrc file.

You can also enable each sub-category independently with an option such as

insure++.unsuppress UNUSED_VAR(assigned)

In most cases, the corrective action to be taken is to remove the offending statement, since it is not affecting the behavior of the application. In certain circumstances, these errors may denote logical program errors in which a variable should have been used but wasn't.

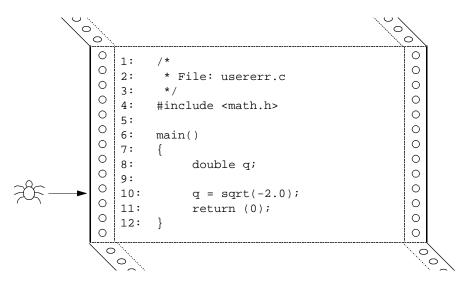
USER_ERROR

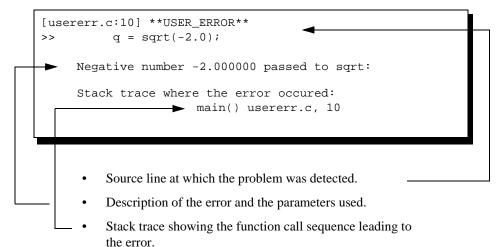
User generated error message

This error is generated when a program violates a rule specified in an interface module. These normally check that parameters passed to system level or user functions fall within legal ranges or are otherwise valid. This behavior is different from the RETURN_FAILURE error code, which normally indicates that the call to the function was made with valid data, but that it still returned an error for some, possibly anticipated, reason.

Problem

These problems fall into many different categories. A particularly simple example is shown in the following code, which calls the sqrt function and passes it a negative argument.





Repair

Each message in this category is caused by a different problem, which should be evident from the printed diagnostic. Usually, these checks revolve around the legality of various arguments to functions.

These messages can be suppressed by adding the option

insure++.suppress USER_ERROR

to your .psrc file.

VIRTUAL_BAD

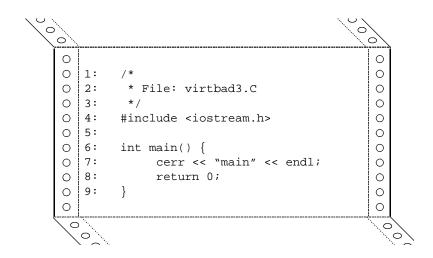
CHError in runtime initialization of virtual functions


This error is caused when a virtual function has not been initialized prior to being used by another function.

Problem

The following pieces of code illustrate this error. The virtual function func is declared in virtbad1.C in the goo class. A static variable of this class, barney, is also declared in that file. The function crash calls func through barney in line 23. In file virtbad2.C, a static variable of class foo, fred, is declared. Class foo calls crash, which then in turn ends up calling the virtual function func. A virtual function's address is not established until the program is initialized at runtime, and static functions are also initialized at runtime. This means that depending on the order of initialization, fred could be trying to find func, which does not yet have an address. The VIRTUAL_BAD error message is generated when this code is compiled with *Insight*.

	******	0	\langle
) 1:	/ *	0
C) 2:	* File: virtbad1.C	0
C	3:	*/	0
C) 4:	<pre>#include <iostream.h></iostream.h></pre>	0
C			0
C	5:	class goo {	0
C) 7:	public:	0
C) 8:	int i;	0
C) 9:	goo::goo() {	0
C) 10:	cerr << "goo is initialized."	0
C		<< endl; }	0
C) 11:	virtual int func();	0
C) 12:	<pre>virtual int func2();</pre>	0
C) 13:	};	0
C) 14:	static goo barney;	0
C) 15:	int crash() {	0
C) 16:	int ret;	0
C) 17:	cerr << "Sizeof(goo) = " <<	0
C		<pre>sizeof(goo) << endl;</pre>	0
C) 18:	cerr << "Sizeof(i) = " <<	0
C		<pre>sizeof(int) << endl;</pre>	0
C	- il -	char *cptr = (char *) &barney	0
C	11	cptr += 4;	0
C) 21:	long *lptr = (long *) cptr;	0
C		cerr << "vp = " << *lptr << endl;	0
C		<pre>ret = barney.func();</pre>	0
C	· .	cerr << "crash" << endl;	0
C		return ret;	0
C	-	}	0
C		<pre>int goo::func() {</pre>	0
		<pre>cerr << "goo.func" << endl;</pre>	0
<i>₹</i> 05		func2();	0
C		return i;	0
C		}	0
C	- <u>-</u>	<pre>int goo::func2() {</pre>	0
C	-	<pre>cerr << "goo.func2" << endl; roturn 2;</pre>	0
C	- 	return 2;	0
C	35:	}	0





Diagnosis (at runtime)

```
[virtbad1.C:29] **VIRTUAL_BAD**
            func2();
>>
►Virtual function table is invalid: func2()
  Stack trace where the error occurred:
                              goo::func()
                                               virtbad1.C, 29
                                   crash()
                                               virtbad1.C, 23
                               foo::foo()
                                               virtbad2.C, 12
    _mod_I__fred0virtbad21001_cc_000()
                                   main()
                                    main()
                                               virtbad3.C, 6
**Memory corrupted. Program may crash!!**
Abort (core dumped)
        Source line at which the problem was detected.
        Description of the problem and which virtual function
        caused the error.
        Stack trace showing the function call sequence leading to
        the error.
        Core dumps typically follow these messages, as any usage
     ٠
        of the dynamic memory functions will be unable to cope.
```

Repair

The error in the sample code could be eliminated by not making fred static. In that case, the address for func would be generated during the initialization before any requests for it existed, and there would be no problems.

EXPR_WILD Expression uses wild pointer

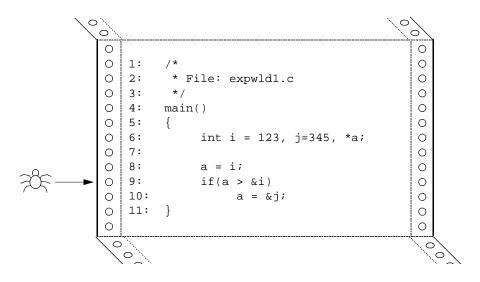
This error is generated whenever a program operates on a memory region that is unknown to *Insight*. This can come about in two ways:

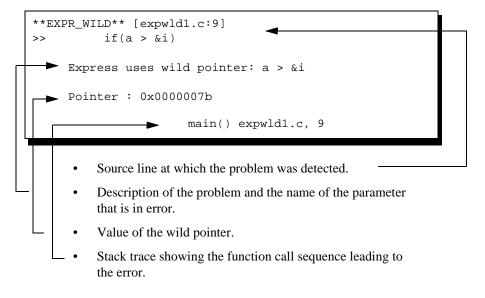
- Errors in user code that result in pointers that don't point at any known memory block.
- Compiling only *some* of the files that make up an application. This can result in *Insight* not knowing enough about memory usage to distinguish correct and erroneous behavior.



This discussion centers on the first type of problem described here. A detailed discussion of the second topic, including samples of its generation and repair can be found in "Interfaces" on page 91.

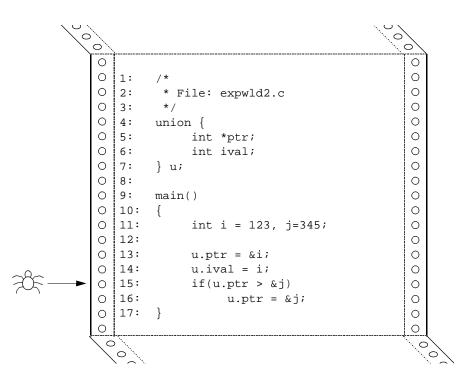
The following code attempts to use the address of a local variable but contains an error at line 8 - the address operator (&) has been omitted.





Note that most compilers will generate warning messages for this error since the assignment in line 8 uses incompatible types.

A more insidious version of the same problem can occur when using union types. The following code first assigns the pointer element of a union but then overwrites it with another element before finally attempting to use it.



Note that this code will not generate compile time errors.

EXPR_WILD [expwld2.c:15]
if(u.ptr > &j)
Expression uses wild pointer: u.ptr > &j
Pointer : 0x000007b
main() expwld2.c, 15
Source line at which the problem was detected.
Description of the problem and the name of the parameter that is in error.
Value of the bad pointer.
Stack trace showing the function call sequence leading to the error.

Repair

The simpler types of problem are most conveniently tracked in a debugger by stopping the program at the indicated source line. You should then examine the illegal value and attempt to see where it was generated. Alternatively you can stop the program at some point prior to the error and single-step it through the code leading up to the error.

"Wild pointers" can also be generated when *Insight* has only partial information about your program's structure. This issue is discussed extensively in "Interfaces" on page 91.

FREE_WILD Freeing wild pointer

This error is generated when memory is de-allocated that is unknown to Insight.

This can come about in two ways:

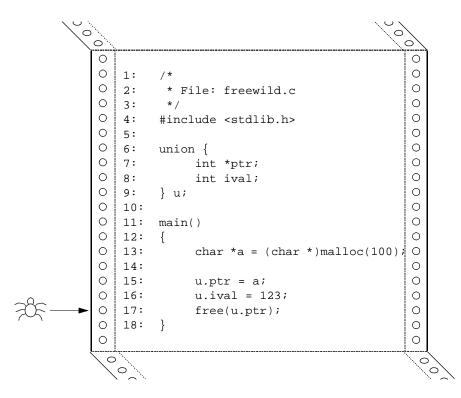
- Errors in user code that result in pointers that don't point at any known memory block.
- Compiling only *some* of the files that make up an application. This can result in *Insight* not knowing enough about memory usage to distinguish correct and erroneous behavior.

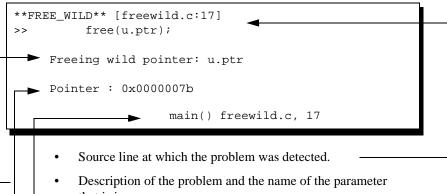


This discussion centers on the first type of problem described here. A detailed discussion of the second topic, including samples of its generation and repair can be found in "Interfaces" on page 91.

Problem

A particularly unpleasant problem can occur when using union types. The following code first assigns the pointer element of a union but then overwrites it with another element before finally attempting to free the initial memory block.





- that is in error.
- Value of the bad pointer.
- Stack trace showing the function call sequence leading to the error.

Repair

This problem is most conveniently tracked in a debugger by stopping the program at the indicated source line. You should then examine the illegal value and attempt to see where it was generated. Alternatively you can stop the program at some point prior to the error and single-step through the code leading up to the problem.

"Wild pointers" can also be generated when *Insight* has only partial information about your program's structure. This issue is discussed extensively in "Interfaces" on page 91.

FUNC_WILD Function pointer is wild

This error is generated when a call is made via a function pointer that is unknown to *Insight*.

This can come about in two ways:

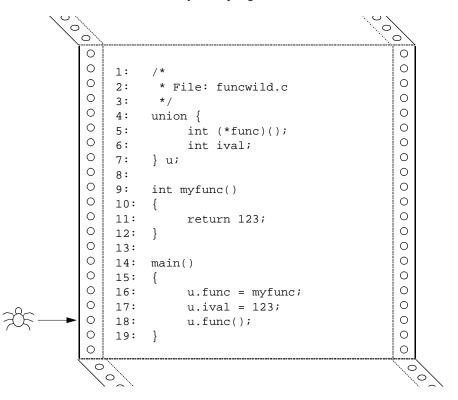
- Errors in user code that result in pointers that don't point at any known function.
- Compiling only *some* of the files that make up an application. This can result in *lnsight* not knowing enough about memory usage to distinguish correct and erroneous behavior.

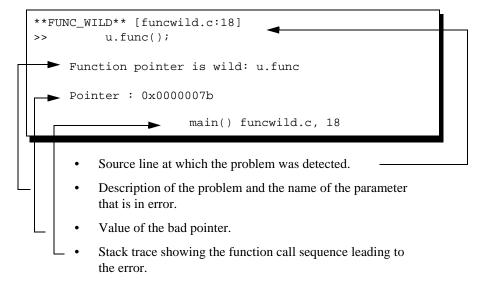


This discussion centers on the first type of problem described here. A detailed discussion of the second topic, including samples of its generation and repair can be found in "Interfaces" on page 91.

Problem

A particularly unpleasant problem can occur when using union types. The following code first assigns the pointer element of a union but then overwrites it with another element before finally attempting the function call at line 18.





Repair

This problem is most conveniently tracked in a debugger by stopping the program at the indicated source line. You should then examine the illegal value and attempt to see where it was generated. Alternatively you can stop the program at some point prior to the error and single-step through the code leading up to the problem.

Note that wild pointers can also be generated when *Insight* has only partial information about your program's structure. This issue is discussed extensively in "Interfaces" on page 91.

PARM_WILD

Array parameter is wild

This error is generated whenever a parameter is declared as an array but the actual value passed when the function is called points to no known memory block.

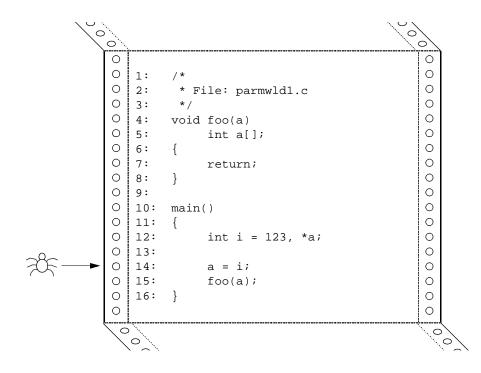
This can come about in several ways:

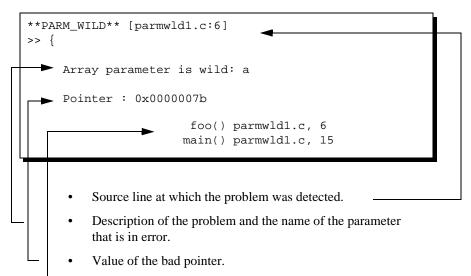
- Errors in user code that result in pointers that don't point at any known memory block.
- Compiling only *some* of the files that make up an application. This can result in *Insight* not knowing enough about memory usage to distinguish correct and erroneous behavior.



This discussion centers on the first type of problem described here. A detailed discussion of the second topic, including samples of its generation and repair can be found in "Interfaces" on page 91.

The following code attempts to pass the address of a local variable to the routine $f \circ o$ but contains an error at line 14 - the address operator (&) has been omitted.

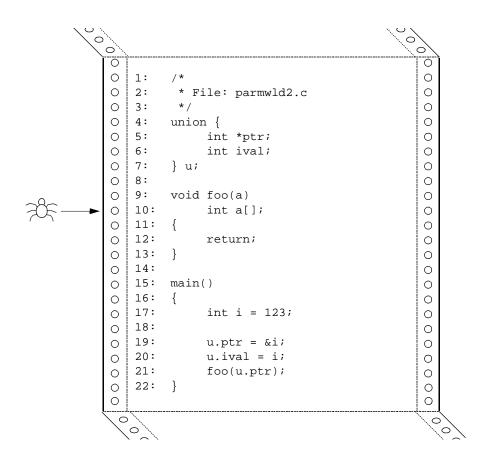




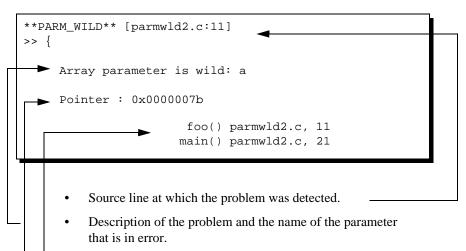
- • Stack trace showing the function call sequence leading to the error.

Note that most compilers will generate warning messages for this error since the assignment uses incompatible types.

A more insidious version of the same problem can occur when using union types. The following code first assigns the pointer element of a union but then overwrites it with another element before finally passing it to a function.



Note that this code will not generate compile time errors.



- Value of the bad pointer.
- Stack trace showing the function call sequence leading to the error.

Repair

This problem is most conveniently tracked in a debugger by stopping the program at the indicated source line. You should then examine the illegal value and attempt to see where it was generated. Alternatively you can stop the program at some point prior to the error and single-step through the code leading up to the problem

Note that wild pointers can also be generated when *Insight* has only partial information about your program's structure. This issue is discussed extensively in "Interfaces" on page 91.

READ_WILD Reading wild pointer

This problem occurs when an attempt is made to dereference a pointer whose value is invalid or which *Insight* did not see allocated.

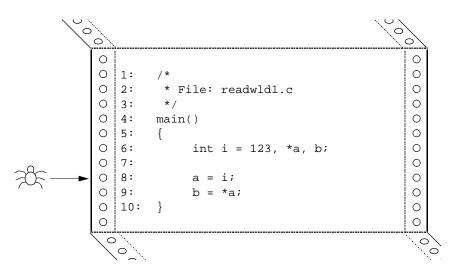
This can come about in several ways:

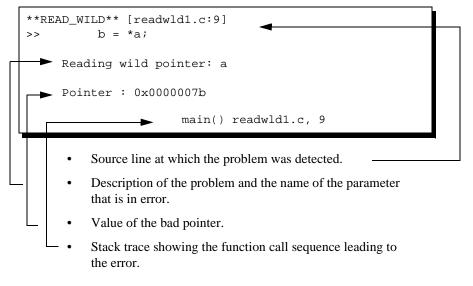
- Errors in user code that result in pointers that don't point at any known memory block.
- Compiling only *some* of the files that make up an application. This can result in *lnsight* not knowing enough about memory usage to distinguish correct and erroneous behavior.



This discussion centers on the first type of problem described here. A detailed discussion of the second topic, including samples of its generation and repair can be found in "Interfaces" on page 91.

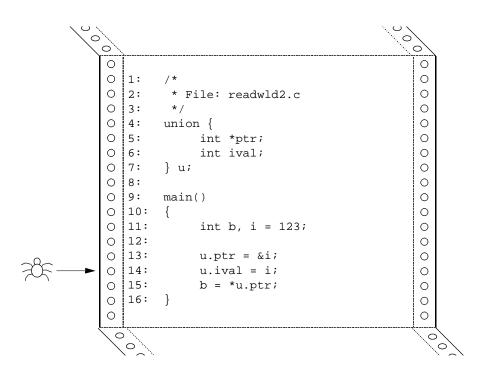
The following code attempts to use the address of a variable but contains an error at line 8 - the address operator (&) has been omitted.



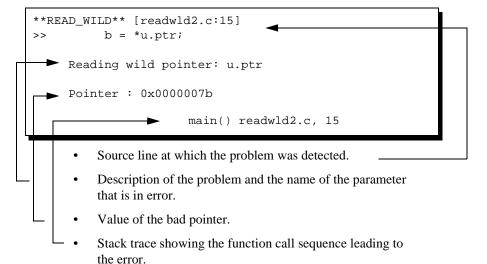


Note that most compilers will generate warning messages for this error since the assignment uses incompatible types.

A more insidious version of the same problem can occur when using union types. The following code first assigns the pointer element of a union but then overwrites it with another element before using it.



Note that this code will not generate compile time errors.



Repair

The simpler types of problem are most conveniently tracked in a debugger by stopping the program at the indicated source line. You should then examine the illegal value and attempt to see where it was generated. Alternatively you can stop the program at some point shortly before the error and single-step through the code leading up to the problem.

Note that wild pointers can also be generated when *Insight* has only partial information about your program's structure. This issue is discussed extensively in "Interfaces" on page 91.

WRITE_WILD

Writing to a wild pointer

This problem occurs when an attempt is made to dereference a pointer whose value is invalid or which *Insight* did not see allocated.

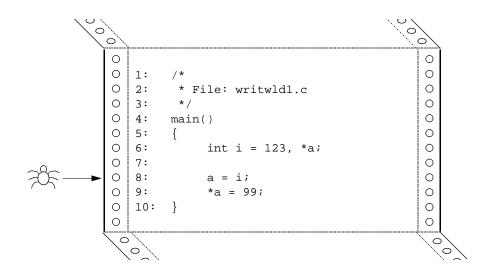
This can come about in several ways:

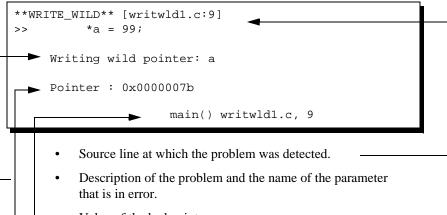
- Errors in user code that result in pointers that don't point at any known memory block.
- Compiling only *some* of the files that make up an application. This can result in *Insight* not knowing enough about memory usage to distinguish correct and erroneous behavior.



This discussion centers on the first type of problem described here. A detailed discussion of the second topic, including samples of its generation and repair can be found in "Interfaces" on page 91.

The following code attempts to use the address of a variable but contains an error at line 8 - the address operator (&) has been omitted.

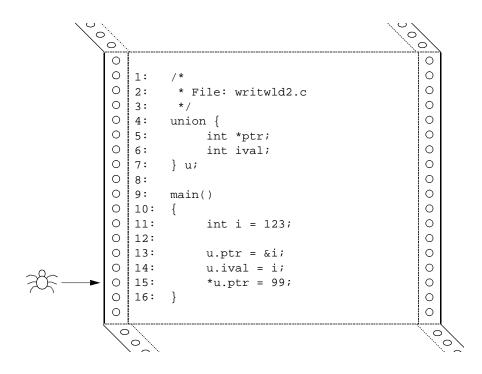




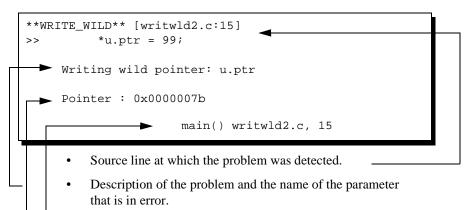
- Value of the bad pointer.
- • Stack trace showing the function call sequence leading to the error.

Note that most compilers will generate warning messages for this error since the assignment in line 8 uses incompatible types.

A more insidious version of the same problem can occur when using union types. The following code first assigns the pointer element of a union but then overwrites it with another element before using it.



Note that this code will not generate compile time errors.



- Value of the bad pointer.
- Stack trace showing the function call sequence leading to the error.

Repair

The simpler types of problem are most conveniently tracked in a debugger by stopping the program at the indicated source line. You should then examine the illegal value and attempt to see where it was generated. Alternatively you can stop the program at some point shortly before the error and single-step through the code leading up to the problem.

Note that wild pointers can also be generated when *Insight* has only partial information about your program's structure. This issue is discussed extensively in "Interfaces" on page 91.

WRITE_BAD_INDEX

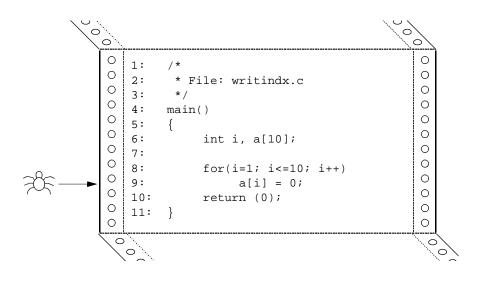
Writing array out of range

This error is generated whenever an illegal value will be used to index an array which is being written.

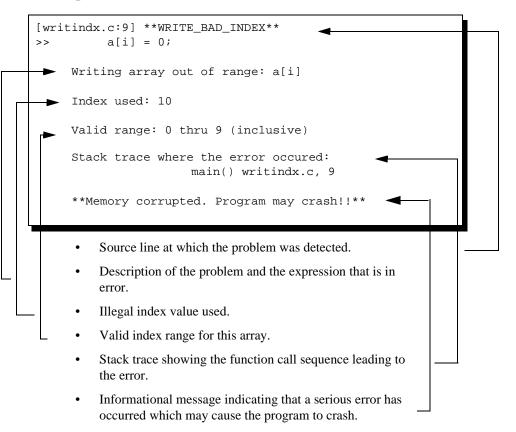
If this error can be detected during compilation, a compilation error will be issued instead of the normal runtime error.

Problem

This code attempts to access an illegal array element due to an incorrect loop range.



Diagnosis (at runtime)



Repair

This is normally a fatal error and is often introduced algorithmically.

One common source of this error is using "stretchy" arrays without telling *Insight* about them. A "stretchy" array is an array whose size is only determined at runtime. For an example as well as an explanation of how to use *Insight* with "stretchy" arrays, see page 41.

Other typical sources include loops with incorrect initial or terminal conditions, as in this example, for which the corrected code is:

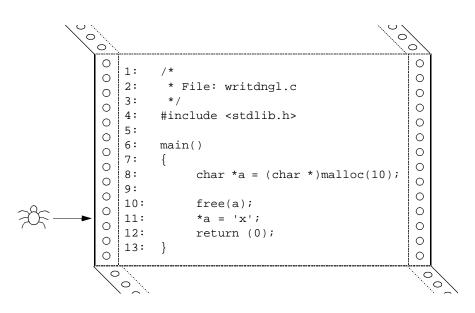
WRITE_DANGLING

Writing to a dangling pointer


This problem occurs when an attempt is made to dereference a pointer that points to a block of memory that has been freed.

Problem

This code attempts to use a piece of dynamically allocated memory after it has already been freed.



Diagnosis (at runtime)



Repair

Check that the de-allocation that occurs at the indicated location should, indeed, have taken place. Also check that the pointer you are using should really be pointing to a block allocated at the indicated place.

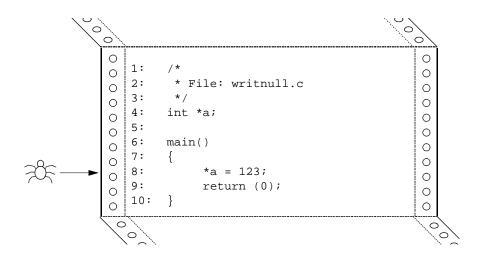
WRITE_NULL

Writing to a NULL pointer

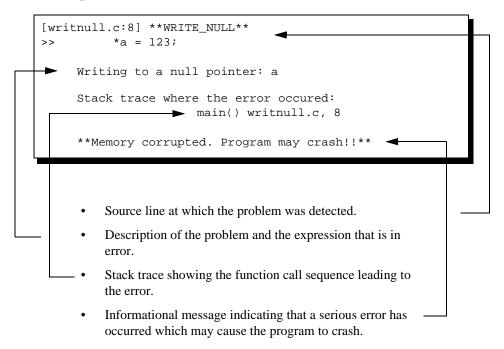
This error is generated whenever an attempt is made to dereference a NULL pointer.

Problem

This code attempts to use a pointer which has not been explicitly assigned. Since the variable a is global, it is initialized to zero by default, which results in dereferencing a NULL pointer in line 8.



Diagnosis (at runtime)



Repair

A common cause of this problem is the one shown in the example - use of a pointer that has not been explicitly assigned and which is initialized to zero. This is usually due to the omission of an assignment or allocation statement which would give the pointer a reasonable value.

The example code might, for example, be corrected as follows

```
1:
       /*
        * File: writnull.c (Modified)
2:
3:
        * /
4:
       int *a;
5:
6:
      main()
7:
       {
8:
            int b;
9:
10:
            a = \&b;
11:
            *a = 123;
12:
            return (0);
13:
       }
```

A second common source of this error is code which dynamically allocates memory but then zeroes pointers as blocks are freed. In this case, the error would indicate reuse of a freed block.

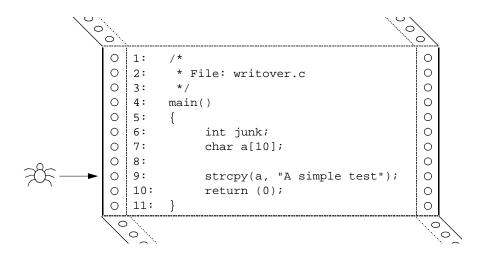
A final common problem is caused when one of the dynamic memory allocation routines, malloc, calloc, or realloc, fails and returns a NULL pointer. This can happen either because your program passes bad arguments or simply because it asks for too much memory. A simple way of finding this problem with *lnsight* is to enable the RETURN_FAILURE error code (see page 300) via your .psrc file and run the program again. It will then issue diagnostic messages every time a system call fails, including the memory allocation routines.

WRITE_OVERFLOW Writing overflows memory

This error is generated whenever a block of memory indicated by a pointer will be written outside its valid range.

Problem

This code attempts to copy a string into the array a, which is not large enough.



Diagnosis (at runtime)

	[writover.c:9] **WRITE_OVERFLOW**		
	>> strcpy(a, "A simple test");		
	► Writing overflows memory: a		
	bbbbbbbbb		
	<pre>Writing (w): 0xf7fffafc thru 0xf7fffb09 (14 bytes) To block(b): 0xf7fffafc thru 0xf7fffb05 (10 bytes)</pre>		
	Stack trace where the error occured: strcpy () (interface) main() writover.c, 9		
	Source line at which the problem was detected.		
_	• Description of the problem and the incorrect expression.		
	 Schematic showing the relative layout of the actual memory block (b) and region being written (w). (See "Overflow diagrams" on page 155.) 		
	• Range of memory being written and description of the block to which write is taking place, including its size and the location of its declaration.		
	• Stack trace showing the call sequence leading to the error.		

Repair

This error often occurs when working with strings.

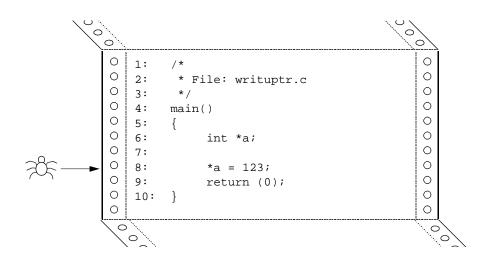
In most cases, a simple fix is to increase the size of the destination object.

WRITE_UNINIT_PTR Writing to an uninitialized pointer

This error is generated whenever an uninitialized pointer is dereferenced.

Problem

This code attempts to use the value of the pointer a, even though it has not been initialized.



Diagnosis (at runtime)

Repair

This problem is usually caused by omitting an assignment or allocation statement that would initialize a pointer. The code given, for example, could be corrected by including an assignment as shown below.

occurred which may cause the program to crash.

```
/*
 * File: writuptr.c (Modified)
 */
main()
{
    int *a, b;
    a = &b;
    *a = 123;
}
```

Error Codes

Programming Insight

This section lists the *lnsight* functions that can be called from either an application program or a high level debugger.

If you are inserting these routines into your source code, you may want to use the pre-processor symbol ___INSIGHT___ so that they will only be called when compiling with the appropriate tools, e.g.,

```
/*
 * Code being checked with Insight
*/
      . . .
/*
* Disable runtime memory checking
* /
#ifdef __INSIGHT__
      _Insight_set_option("runtime", "off");
#endif
           . . .
/*
 * Block of code without runtime checking ...
* /
           . . .
/*
 * Re-enable runtime checking
 * /
#ifdef INSIGHT
      Insight set option("runtime", "on");
#endif
```

In this way you can use the same source code when compiling with or without *Insight*.

You will also need to add prototypes for these functions to your code, particularly if you are calling these C functions from C++ code.

Control routines

These routines affect the behavior of *Insight* and are normally called from within your source code.

- void _Insight_cleanup(void); Causes the *Insight* runtime to close any open files properly.
- void _Insight_printf(char *fmt,[,arg...]); Causes *Insight* to add the given character string to its output.
- void _Insight_set_option(char *option, char *value);

Used to override at runtime options which are set in .psrc files. The first argument is the option name and the second is the option argument that might be found in the .psrc file, e.g.

_Insight_set_option("summarize", "bugs");

Memory block description routines

These functions can be called either from a program or from the debugger as described in "Interacting with Debuggers" on page 69.

• long _Insight_list_allocated_memory(void); Prints a list of all allocated memory blocks and their sizes. Returns the total number of bytes allocated.

```
    void _Insight_mem_info(void *ptr);
Displays all information known about the memory block whose
address is ptr. For example, the following code
```

```
#include <stdlib.h>
main()
{
    char *p, buf[128];
    p = malloc(100);
#ifdef __INSIGHT_____Insight_mem_info(buf);
    __Insight_mem_info(p);
#endif
    ...
```

might generate the following output

Pointer:	0xf7fff74c (stack)
Offset:	0 bytes
In block:	0xf7fff74c thru 0xf7fff7cb (128 bytes)
	buf, declared at foo.4, 4
Pointer:	0x00024b98 (heap)
Offset:	0 bytes
In block:	0x00024b98 thru 0x00024bfb (100 bytes)
	p, allocated at foo.c, 6

Programming Insight

 void _Insight_ptr_info(void **ptr); Displays all information about the pointer whose address is passed. For example, the code

```
#include <stdlib.h>
main()
{
    char *p, buf[128];
    p = malloc(100);
#ifdef __INSIGHT__
    _Insight_ptr_info(&p);
#endif
    ...
```

might generate the following output

Interface Functions

This section lists the *Insight* specific functions that can be called from *Insight* interface files. The use of these functions is described in the section "Interfaces" on page 91. This description gives only a brief summary of the purpose and arguments of the various functions. Probably the best way to see their purpose is to look at the source code for the interfaces shipped with *LynxInsure++*, which can be found in subdirectories of the main *LynxInsure++* installation directory with names such as src.lynx_x86/gcc, src.lynx_ppc/gcc, etc.



Note that these functions, despite appearances, are not C functions that you can insert into your C code. They can *only* be used in *Insight* interface files to be compiled with *iic*.

Memory Block Declaration Routines

These functions are used to indicate the usage of memory blocks. They do not actually allocate or free memory.

- void iic_alloc(void *ptr, unsigned long size); Declares a block of uninitialized heap memory of the given size. (See page 100.)
- void iic_alloca(void *ptr, unsigned long size); Declares a block of data on the stack.
- void iic_alloci(void *ptr, unsigned long size); Declares a block of initialized heap memory of the given size.(Without the second argument, declares a block the length of the first argument treated as a character string, including the terminating NULL.) (See page 104.)
- void iic_allocs(void *ptr, unsigned long size); Declares a pointer to a block of static memory. (Without the second argument, declares a block the length of the first

argument treated as a character string, including the terminating NULL.) (See page 104.)

void iic_realloc(void *old, void *new,

unsigned long new_size);

Indicates that the indicated block has been re-allocated and that the contents of the old block should be copied to the new one.

- void iic_save(void *ptr); Specifies that the indicated block should never be reported to have "leaked". Normally, this is used when the system will keep track of a memory block, even after all user pointers have gone.
- void iic_unalloc(void *ptr); Deallocates a block of memory. (See page 104.)
- void iic_unallocs(void *ptr);

Undoes the effect of an iic_allocs. No error checking is performed on the pointer - the block is simply forgotten.

Memory Checking Routines

These functions report the appropriate *Insight* error message if the check fails.

void iic_copy(void *to, void *from,

unsigned long size);

Checks for write and read access to the given number of bytes and indicates that the from block will be copied onto the to block. (See page 100.)

- void iic_copyattr(void *to, void *from) Copies the attribute properties (e.g., opaque, uninitialized, etc.) from one pointer to another.
- void iic_dest(void *ptr, unsigned long size); Checks for write access to the ptr for size number of bytes. (See page 104.)
- void iic_freeable(void *ptr); Checks that the indicated pointer indicates a dynamically allocated block of memory that could be freed.
- void iic_justcopy(void *to, void *from, unsigned long size);

Indicates that the from block will be copied onto the to block without performing the other iic_copy checks.

- void iic_pointer(void *ptr); Checks that the indicated pointer is valid, without checking anything about the size of the block it points to.
- void iic_resize(void *ptr, unsigned long newsize); Indicates that the block of memory has changed size.
- void iic_source(void *ptr, unsigned long size); Checks for read access to ptr for size bytes. (See page 104.) Does no checks for initialization of the block.
- void iic_sourcei(void *ptr, unsigned long size); Checks for read access to ptr for size bytes, and also that the memory is initialized. (See page 104.)
- int iic_string(char *ptr, unsigned long size); Checks that the pointer indicates a NULL terminated string. (See page 104.) If the optional second argument is supplied, the check terminates after at most that number of characters. In either case, the string length is returned, or -1 if some error prevented the string length from being computed.

Function Pointer Checks

- void iic_declfunc(void (*f)()); Declares that the indicated pointer is a function regardless of appearance or other information.
- void iic_func(void (*f)());

Checks that the indicated pointer is actually a function.

Opaque Types

- void iic_opaque(void *ptr); Declares that the pointer should never be checked.
- void iic_opaque_type(<typename>); Declares that the indicated structure or union type is opaque and should not be checked. (See page 41.)
- void iic_opaque_subtype(<typename>, <typetag>); Declares that the indicated element of a structure or union type is opaque and should not be checked. (See page 41.)

Printf/scanf Checking

- void iic_input_format(char *format_string); Indicates that the indicated string and the arguments following it should be checked as though they were a scanf style format string. This function should be called from the interface before activating the function being checked.
- void iic_output_format(char *format_string); Indicates that the indicated string and the arguments following it should be checked as though they were a printf style format string.
- void iic_post_input_format(int ntokens);
 This function can be called after an iic_input_format check and a call to an input function to check that the indicated number of tokens did not corrupt memory when read. If the argument is omitted, all the tokens from the iic_input_format string are checked.
- int iic_strlenf(char *format_string, ...); Returns the length of the string after substitution of the subsequent arguments, which are interpreted as a printf style format string.
- int iic_vstrlenf(char *format_string, va_list ap); Returns the length of the string after substitution of the argument, which must be the standard type for a variable

argument list. The format_string argument is interpreted in the normal printf style.

Utility Functions

- char *iic_c_string(char *string); Converts a string to a format consistent with the C language conventions. Useful for printing error messages.

Generates a message with the indicated error code (either USER_ERROR or RETURN_FAILURE). (See page 105.)

 void iic_expand_subtype(<typename>, <typetag>); Indicates that the structure or union named typename contains an element name typetag whose size varies at runtime. Normally used for "stretchy" arrays. (See page 41.) For example, if you have the following code, and a is a stretchy array,

```
struct test {
    char a[1];
};
```

then the appropriate function call would be:

iic_expand_subtype(struct test, a);

- int iic_numargs(void); Returns the number of arguments actually passed to the function.
- void iic_warning(char *string); Prints the indicated string at compile-time.

Callbacks

• iic_body

Keyword used in function declarations to indicate that the

function for which the interface is being specified will be used as a callback. (See "Using iic_body" on page 113.)

- void iic_callback(void (*f)(),void (*template)()); Specifies that the function f will be used as a callback, and that whenever it is called its invocation is to be processed as indicated by the previously declared (static) function template. (See "Using iic_callback" on page 112.)
- void iic_opaque_callback(void (*f)()); Specifies that the function f will be used as a callback, and that all of its arguments should be treated as opaque whenever it is invoked. (See "Which to use: iic_callback or iic_body?" on page 114.)

Variable Arguments

• __dots__

Placeholder for variable arguments ("...") in an argument list. (See page 109.)

Initialization

void iic_startup(void)

Function that can be declared in any interface file and which contains calls to be made before any function in the interface is executed. (See page 109.)

Termination

void iic_exit(void)

Indicates that the function specified by the interface is going to exit. This allows *Insight* to close its files and perform any necessary cleanup activity before the program terminates.

Manual Pages

The following pages contain UNIX-style manual pages for *LynxInsure++*. They are divided into two sections, as is conventional

- Commands which are invoked from the shell.
- System calls that are called from source code.

iic

- Insight interface compiler

SYNOPSIS

```
iic [-compiler name] [-Dsymbol[=value]]
[-Idirectory] [-p] [-t] [-v] files
```

DESCRIPTION

This command is used to compile *Insight* interface files. Each source file is compiled into a similarly named file with the suffix .tqs that can be passed to the insight command. These files indicate the runtime behavior of routines whose source code was not processed by *Insight*, and can also provide additional user level parameter checks.

OPTIONS

```
-compiler name
```

	Indicates that the named compiler will be used to process the source code when insight is run, overriding the default or any value found in a .psrc file. This switch can affect the default directories searched for header files and pre-defined preprocessor symbols.
-Dsymbol=value	Defines preprocessor symbols in the conventional C manner.
-Idirectory	Add a directory to the path searched for header files.
-р	If a prototype for a function exists (possibly in a header file), use its definition to override type mismatches in a function declaration.
-t	Process the file as usual and generate (on stdout) a table summarizing the behavior of the routines defined.
-v	Enable verbose mode. iic prints commands as it executes them.

EXAMPLES

iic mylib.c

Compiles the interface code in mylib.c and generates mylib.tqs.

iic -compiler gcc my_gnu_lib.c

Compiles the interface code in my_gnu_lib.c using the GNU C compiler gcc.

SEE ALSO

iiinfo, iiwhich, insight

iiinfo - Display information about an *Insight* interface file

SYNOPSIS

iiinfo [-e|m] [-s] [-v] tqsfile1 tqsfile2

...

DESCRIPTION

This command reads the specified *Insight* interface file and displays information about the contents. With no switches, iiinfo displays the names of the objects described in the interface file in the format

KeyLetter Name

where KeyLetter describes the type of object being named and is one of

F	Function
f	Function with linkable interface
Т	Data type
V	Variable

OPTIONS

-е	Demangle C++ function names with extended attributes.
-m	Leave C++ function names mangled.
-S	Gives a summary of the contents of the named file. Indicates the amount of space given to each type of object.
-v	Adds the size of each object to its description.
tqsfile1	All other arguments name <i>Insight</i> interface files to be processed.

EXAMPLES

iiinfo foo.tqs

Displays the list of contents of the interface file foo.tqs.

SEE ALSO

iic, iiwhich

iiusers - Display all LynxInsure++ licenses currently in use

SYNOPSIS

iiusers

DESCRIPTION

This command is used to display the *LynxInsure++* licenses that are currently in use. The information displayed includes the total number of licenses available, the total number of licenses in use, the userids of all users with licenses, and the time when each user's license will expire and become available for another user.

OPTIONS

none

EXAMPLES

iiusers

Display the current licenses in use. The output will look something like this:

This example shows that user insrel currently has the single available license, which will become available for another user in 15 minutes.

SEE ALSO

psrcdump, pslic

iiwhich - Search for and display an Insight interface description

SYNOPSIS

```
iiwhich [-compiler <compiler_name>] [-1]
    [-v] [library_files] funcname
```

DESCRIPTION

This command searches a set of *Insight* interface files for definitions of the named routines. For each routine, the corresponding definition is displayed. If the interface is a linkable one, *iiwhich* will not be able to display the actions taken by the interface, but it will indicate the prototype for the function.

If any of the names on the command line have the suffix ".tqs" or ".tqi", they are taken to be *Insight* interface modules and added to the list from which to search.

OPTIONS

-compiler name	Use compiler name for option lookup.
-1	Displays the list of .tqs/.tqi files in the order that they will be processed. Useful for resolving conflicts between multiple interface specifications.
- V	Displays each .psrc file name as it is traversed, preceded by a # character.
library_files	Any files whose names end in the suffix ".tqs" or ".tqi" are taken to be <i>Insight</i> interface files and are added to the default list of interface modules in which names will be searched.
funcname	All other arguments are treated as function names and are searched for in the standard interface modules (and any others given as command line arguments or in .psrc files). If a matching definition is found, its source file and definition are displayed.

EXAMPLES

iiwhich malloc

Searches for the definition of the C library function malloc.

iiwhich mylib.tqs myfunc1 myfunc2

Searches for definitions of functions myfuncl and myfunc2 in both the standard library interface modules and also the interface file mylib.tqs.

SEE ALSO

iic, insight, psrcdump

SYNOPSIS

imangle function_name filename

DESCRIPTION

This command searches the given file (and any headers and #includes) for functions matching function_name. For each match, the *LynxInsure++* mangled name will be displayed along with a filename and line number.

The mangled name is often useful to get *LynxInsure++* to distinguish between different versions of an overloaded function.

This can be used in conjunction with the function_ignore .psrc option (see the "Configuration Files" section of the *LynxInsure++ User's Guide* for more details about this option) to do no checking on certain functions.

EXAMPLE

imangle func file.C

Displays the mangled name of function func in file file.C.

SEE ALSO

insight

ins_ld - Link programs with *Insight*

SYNOPSIS

```
ins_ld [-Zlh] [-Zoi "option"]
    [-Zop option_file] [-Zsl] [-Zvm]
    [library_files] <linker_arguments>
```

DESCRIPTION

This command takes the place of your normal link command if you are using *lnsight* (typically the linker is called ld). This should only be used if you are linking your program explicitly. If you are using the compiler command to link your program, you should use the insight command.

OPTIONS

-Zlh	Specify where on the command line the additional <i>Insight</i> libraries should be placed - the -Zlh flag ("link here") is replaced with the names of the <i>Insight</i> libraries. This is only necessary if the default location is incorrect.	
-Zoi "option"	Treat option as a .psrc option. Multiple -Zop files and -Zoi options will be processed in order from left to right before any source files are processed.	
-Zop option file		
	Process the named file as though it were an additional .psrc file. This allows options to be supplied on the command line that override those of the other .psrc files. Multiple -Zop files and -Zoi options will be processed in order from left to right before any source files are processed.	
-Zsl	Perform a "safe link". Normally, <i>Insight</i> forces every object file and library to be linked into the executable, without exception. This can occasionally cause conflicts if symbols are defined multiple Times New Roman in different libraries. This option performs a	

	slower link that avoids such problems by only linking files that are actually required. This option is tried automatically if fault recovery is turned on (the default).	
– Zvm	Enable verbose mode. Displays each command as it is executed.	
library_files	Any files whose names end in the suffix .tqs are taken to be <i>Insight</i> interface files and are processed in conjunction with the source files on the command line.	
<linker_arguments></linker_arguments>		
	All other arguments are passed directly to your normal	
	linker (or the one specified in a .psrc file using a	
	linker directive).	

EXAMPLES

```
insight -c hello.c
ins_ld -e start -o hello \
    /usr/lib/crt0.o hello.o -lc
```

Compile and link the C source file hello.c.

SEE ALSO

insight, .psrc (lists configuration options)

insight - Compile and link programs with Insight

SYNOPSIS

```
insight [-Zlh] [-Zoi "option"]
    [-Zop option_file] [-Zsl] [-Zvm]
    [library_files] <compiler_arguments>
```

DESCRIPTION

This command takes the place of your normal compiler. In addition to compiling and linking your program, insight will insert code to monitor memory accesses and check for runtime bugs.

If errors can be detected at compile time, an appropriate message will be printed. Otherwise, all checks are done at runtime.

The pre-processor symbol __INSIGHT__ is automatically defined whenever you are using insight, so you may use this to conditionally include or exclude program fragments.

OPTIONS

-Zlh		Specify where on the command line the additional <i>lnsight</i> libraries should be placed - the -Zlh flag ("link here") is replaced with the names of the <i>lnsight</i> libraries. This is only necessary if the default location is incorrect.
-Zoi	"option"	Treat option as a .psrc option. Multiple -Zop files and -Zoi options will be processed in order from left to right before any source files are processed.
-Zop	option_fil	Process the named file as though it were an additional .psrc file. This allows options to be supplied on the command line that override those of the other .psrc files. Multiple -Zop files and -Zoi options will be processed in order from left to right before any source files are processed.

-Zsl	Perform a "safe link". Normally, <i>Insight</i> forces every object file and library to be linked into the executable, without exception. This can occasionally cause conflicts if symbols are defined multiple Times New Roman in different libraries. This option performs a slower link that avoids such problems by only linking files that are actually required. This option is tried automatically if fault recovery is turned on (the default).	
-Zvm	Enable verbose mode. Displays each command as it is executed.	
library_files	Any files whose names end in the suffix .tqs are taken to be <i>lnsight</i> interface files and are processed in conjunction with the source files on the command line.	
<compiler arguments=""></compiler>		
	All other arguments are passed directly to your normal compiler (or the one specified in a .psrc file using a compiler directive).	

EXAMPLES

insight -o hello hello.c

Compile and link the C source file hello.c.

insight mylib.tqs -c file1.c
insight mylib.tqs -c file2.c
insight -o myprog file1.o file2.o

These commands compile the files file1.c and file2.c, including checks from the *lnsight* interface file mylib.tqs. The resulting object files are linked together into a program called myprog.

```
insight -Zoi "compiler gcc" -o foo foo.c
insight -o foo foo.c -Zoi "compiler gcc"
```

These commands are completely equivalent and build the program foo with the compiler gcc.

SEE ALSO

iic, ins_ld, .psrc (lists configuration options).

SYNOPSIS

DESCRIPTION

LeakTool is a filter for Insight's leak messages and summary reports. *LeakTool* sorts leak messages (LEAK_SCOPE, LEAK_ASSIGN, etc.) in descending order according to the size of the lost memory blocks. The sorted leak messages are placed ahead of all other messages, which are passed through unchanged. *LeakTool* also sorts the memory leak summary, if present.

LeakTool sorts a leak summary not by the size of individual memory blocks, but instead by the total amount of memory allocated on each source line. This allows the quick identification of the most severe leaks in a program, even in a large program containing many leaks.

LeakTool reads from the file specified by input_file. It can read either the text output generated directly by *Insight* or the binary report files created by *Insra*, which have the default extension rpt. If input_file is '-', *LeakTool* reads text from the standard input.

By default, *LeakTool* writes text to the standard output. If the -0 option is used, *LeakTool* instead creates a new *Insra* report file containing the processed messages. This means that *LeakTool* can also be used to convert *Insra* files to and from text (see the examples below).

OPTIONS

-f filter_file Filter any leak messages which resulted, either directly
 or indirectly, from calling the functions listed in
 filter_file. The given file must consist of a
 whitespace-delimited list of function names.

-o output_file Send the processed output to a new *Insra* report file, instead of the standard output. If output_file already exists, it is completely overwritten.

EXAMPLES

foo >& foo.txt
leaktool foo.txt

Processes the previously captured output file foo.txt.

foo |& leaktool -

Pipes data directly to *LeakTool*. The above two commands would result in the same output from *LeakTool*.

leaktool -o sorted.rpt foo.rpt

Processes an *Insra* report file, placing the result in a new, sorted *Insra* report file.

```
echo "red white blue" > filter.txt
foo >& leaktool -f filter.txt -
```

In the above example, any message which contains any of the function names "red", "white", or "blue" in its stack trace would be filtered from *LeakTool*'s output.

leaktool -o foo.rpt foo.txt

Converts a text *Insight* output file to an *Insra* report file.

leaktool foo.rpt > foo.txt

Converts an Insra report file to text.

WARNING

Insight output customized using the error_format .psrc option may not be recognized by *LeakTool*.

NOTES

When processing an *Insra* report file, *LeakTool* separates messages from different programs, but merges messages from different runs of the same program.

SEE ALSO

.psrc (lists configuration options)

These commands are completely equivalent and build the program foo with the compiler gcc.

SEE ALSO

iic, ins_ld, .psrc (lists configuration options)

pslic - LynxInsure++ license manager

SYNOPSIS

pslic

DESCRIPTION

This command is used to add or delete licenses for all *LynxInsure++* tools. You will need to have write permission for the .psrc file in the main *LynxInsure++* installation directory before running this program. If you need to call *LynxInsure++* for a password, you should be prepared to run this command on the machine which will be running the software.

OPTIONS

none

EXAMPLES

pslic

Modify the current licenses. The output will look something like this:

ParaSoft License Manager Version 1.0 (1/8/96) Copyright (C) 1996 by ParaSoft Corporation

This program enables you to examine or alter the licenses for your ParaSoft tools.

Machine id: LYNX-72769549 Network id: LYNX-80c03756

You have the following tools installed:

Insure++ 4.0

Choose one:

Option (S) displays the *LynxInsure++* host ids for the current machine and network. The output should look something like the following:

Machine id: LYNX-23003555 Network id: LYNX-80c03756

SEE ALSO

psrcdump

psrcdump - Search for and display all currently active .psrc options

SYNOPSIS

psrcdump [-a] [-t tool] [-v]

DESCRIPTION

This command can be used to print out all .psrc options that are active in the current directory when running a *LynxInsure++* or other related tools.

OPTIONS

-a	Displays all options from the various .psrc files.
-t tool	Specifies which tool's options you would like to display.
-v	Displays each .psrc file name and path as it is traversed, preceded by a '#' character.

EXAMPLES

psrcdump -t codewizard

Searches all .psrc files and prints all options which apply to *CodeWizard*.

SEE ALSO

codewizard, insight

tqsmerge - Merge *Insight* interface descriptions

SYNOPSIS

```
tqsmerge [-d] tqsfile1 tqsfile2 ...
[-o tqsout]
```

DESCRIPTION

This command merges a set of *Insight* interface files into a single output.

OPTIONS

-d	Report any duplicate interfaces which are discarded as a result of the merge (interfaces appearing in later files will override those found earlier).
-o tqsout	Names the output file.
tqsfile1 …	Names of individual <i>Insight</i> interface files that will be combined.

EXAMPLES

tqsmerge foo.tqs bar.tqs -o mylib.tqs

Combines the two files foo.tqs and bar.tqs into the single file mylib.tqs.

SEE ALSO

iic, iiinfo

SYNOPSIS

```
<type> iic_body <name>(<arguments>) { ... }
void iic_callback(void (*f)(),
void (*template)());
void iic opaque callback(void (*f)());
```

WARNING

These functions may only be called from *Insight* interface modules which are compiled with the special *iic* compiler. They may not be inserted into regular code.

DESCRIPTION

These functions provide two ways of telling *lnsight* that a function will be used as a callback - being invoked from within some code which is not compiled with *lnsight*. Typical examples include code invoked from utility functions such as qsort and scandir, signal handlers, and callback functions in the X Window System and other graphical user interfaces.

It is important to note that *Insight* does not require that you specify the behavior of callback functions. These routines are provided only to enhance the error checking performed at callback invocations by adding user-level checks.

The two methods described on this manual page are mutually exclusive for each callback - you should either use the *iic_body* method or the *iic_callback* method, but not both.

The iic_body keyword may be inserted in the definition of any function to indicate that it will be used in a callback role. Note that you *must* provide interface specifications with the iic_body specifier, even if the source code for the indicated function will be compiled with

Insight, and that you must provide interfaces for every function that will be used as a callback.

iic_callback is used when specifying interfaces to functions which install callbacks. It connects the user-supplied callback function pointer with a "template" which is a statically declared interface function that indicates the type and number of arguments expected by the callback, and also any appropriate error checking that should be performed on these arguments before invoking the callback.

In the simple (and common) case, in which you wish to simply make the arguments to the called function opaque before invoking the callback, the simpler interface iic_opaque_callback is provided.

In this case, you need to specify the callback behavior *only* for the functions which register the callbacks - you need take no action for the functions which will actually be invoked as callback.

EXAMPLES

Assume that the function myfuncl is to be used as a callback function. It has two arguments, both strings, and returns an integer result.

A suitable callback interface would be

Note that the interface makes both pointers opaque before invoking the callback. This prevents *Insight* from generating spurious messages in the case that the runtime system passes pointers to the callback which are not known to *Insight*.

Note that this method requires that you make a separate interface for every function in your application which will be used as a callback.

The alternative to this approach is to make an interface to the routine

which registers the callback, using the iic_callback routine. Assuming that the function install_callback is responsible for this process we could, instead, make the following interfaces.

This interface first declares a (static) template which shows how the callback function will be invoked and also indicates the checks and/or actions that should be performed on its arguments before its invocation. It then uses the *iic_callback* function to connect the user-supplied function pointer argument and the callback template.

Since the template merely renders the arguments opaque before making the callback call, this interface could be re-coded more simply as

```
int install_callback(void (*func)())
{
     iic_func(func);
     iic_opaque_callback(func);
     return install_callback(func);
}
```

This approach requires that you make interfaces only for those functions which register callback procedures.

WARNING

The iic_callback function can only be used when the connection between the function pointer and the callback template will be used "immediately" and then dropped. For an explanation of what constitutes immediate use, consult the section "Which to use: iic_callback or iic_body?" on page 114 of the LynxInsure++ User's Guide.

The iic_opaque_callback routine and iic_body keywords do not suffer from the same problems and can always be used.

SEE ALSO

iic_exit

- Specify that a *Insight* interface routine will not return.

SYNOPSIS

void iic_exit(void);

WARNING

This function may only be called from *Insight* interface modules which are compiled with the special *iic* compiler. It may not be inserted into regular code.

DESCRIPTION

Calling this function from an *Insight* interface function description indicates to the system that the function will terminate. This allows *Insight* to take any necessary precautions, such as closing open files and making summaries.

EXAMPLES

Execute the command iiwhich exit to see an example of the use of this function.

SEE ALSO

iic_declfunc, iic_func - Insight interface routines to manipulate function pointers

SYNOPSIS

```
void iic_declfunc(void (*func)());
void iic_func(void (*func)());
```

WARNING

These functions may only be called from *Insight* interface modules which are compiled with the special *iic* compiler. They may not be inserted into regular code.

DESCRIPTION

iic_declfunc is used to tell *Insight* that the argument is a pointer to a function.

iic_func is used in interface modules to check that the supplied argument is a pointer to a function.

EXAMPLES

Both of these functions are used in the interface to the UNIX signal function. Initially, iic_func is used to check that the user-supplied argument is a function pointer. The value returned by signal is then declared to be a function pointer with the iic_declfunc routine.

This is done so that when the user overrides the system's default signal handler with a custom one, the value returned will henceforth be recognized to be a function pointer by *Insight*, even if its source code was not compiled with the insight command.

SEE ALSO

SYNOPSIS

void iic copy(void *to, void *from, unsigned long nbytes); void iic copyattr(void *to, void *from); void iic_dest(void *to, unsigned long nbytes); void iic freeable(void *ptr); void iic justcopy(void *to, void *from, unsigned long nbytes); void iic source(void *from, unsigned long nbytes); void iic sourcei(void *from, unsigned long nbytes); void iic pointer(void *ptr); void iic resize(void *ptr, unsigned long newsize); int iic string(char *str); int iic string(char *str, int nbytes);

WARNING

These functions may only be called from *Insight* interface modules which are compiled with the special *iic* compiler. They may not be inserted into regular code.

DESCRIPTION

These routines are used to check that memory blocks are large enough to perform various operations.

iic_source and iic_dest simply check that the indicated block of memory is large enough to read or write the indicated number of bytes, respectively. iic_sourcei is equivalent to iic_source, but performs an additional check that the block of memory is completely initialized.

iic_justcopy indicates to the system that the indicated number of bytes will be copied between the two buffers. No checking is performed on the two memory regions. This routine is mostly used to tell *Invision* about the copy so that it can update its internal record of data values.

iic_copy essentially combines the actions of iic_source, iic_dest, and iic_justcopy to move data from one buffer to another, checking both.

iic_copyattr copies the attribute properties (e.g., opaque, uninitialized, out of range) from one pointer to another. It is used to ensure that a return value from a function has the same properties as another pointer. For an example, see the interface to strcpy.

iic_resize is used to indicate to *Insight* that the memory block indicated by the first argument has changed size.

The iic_string routine exists in two forms. With only one argument, it checks to see that the supplied pointer points to a valid, NULL terminated string. With a second argument, it checks at most that number of characters before giving up. In either case, the number of characters in the string is returned, or -1 if some error prevents the string from being checked successfully.

iic_pointer simply checks that the argument is a valid pointer.

iic_freeable checks that the pointer argument indicates a block of dynamically allocated memory that could be freed. No other properties of the block are checked.

EXAMPLES

These functions form the basis for most of the library checking performed by *Insight* and can be found in many of the interface modules.

The use of the iic_string functions is most clearly demonstrated in the interfaces for functions such as strcpy, strncpy and strlen.

SEE ALSO

SYNOPSIS

WARNING

These functions may only be called from *Insight* interface modules which are compiled with the special *iic* compiler. They may not be inserted into regular code.

DESCRIPTION

These routines are used to indicate that routines allocate and/or free areas of memory. The first four routines each indicate that their first argument

is a pointer to size bytes of memory of various types, as follows:

iic_alloc	Uninitialized heap memory, such as that returned from the standard malloc routine.
iic_alloca	Stack memory, such as that allocated with $\verb+alloca.$
iic_alloci	Initialized heap memory, such as that obtained from the calloc function, or which has been initialized by the called routine itself.
iic_allocs	Static memory. The pointer points to a region of statically allocated (probably global) memory.

iic_realloc is used to indicate that a block has changed size and (possibly) location.

iic_save is used to prevent *Insight* from diagnosing memory leaks on a block of memory. In certain situations (for example, the callbacks to functions in windowing systems) a pointer is passed to a library routine which memorizes it internally. This is indicated with the iic_save call.

iic_unalloc indicates that the associated block has been freed.

iic_unallocs undoes the effect of a call to iic_allocs. No checking is performed on the indicated block - it simply disappears.

EXAMPLES

The interfaces to standard routines such as malloc, calloc, and free use these routines.

SEE ALSO

SYNOPSIS

WARNING

These functions may only be called from *Insight* interface modules which are compiled with the special *iic* compiler. They may not be inserted into regular code.

DESCRIPTION

iic_opaque can be used in any interface function to indicate that the pointer should never be checked for errors.

iic_opaque_type and iic_opaque_subtype may be called from the iic_startup routine in an interface file to indicate that the indicated structure type or subtype should never be checked.

SEE ALSO

SYNOPSIS

```
void iic_input_format(char *format);
void iic_output_format(char *format);
void iic_post_input_format(int ntokens);
int iic_strlenf(char *format, ...);
int iic_vstrlenf(char *format, va_list v);
```

WARNING

These functions may only be called from *Insight* interface modules which are compiled with the special *iic* compiler. They may not be inserted into regular code.

DESCRIPTION

iic_input_format checks that the indicated string and the arguments following it can be used as in a call to scanf. It should be called before invoking the actual routine being checked to determine if the argument types are valid. After calling the function, the routine iic_post_input_format can be called to check that none of the arguments corrupted memory. Only ntokens arguments will be checked, unless no argument is passed to iic_post_input_format, in which case all arguments are checked

iic_output_format checks that the indicated string and the arguments following it can be used as in a call to printf.

iic_strlenf and iic_vstrlenf return the length of a string after

substitution of arguments according to the printf conventions.

EXAMPLES

iic_input_format is used in the interface to scanf.

iic_output_format is used in the interface to printf.

iic_strlenf is used in the interface to sprintf.

iic_vstrlenf is used in the interface to vsprintf.

SEE ALSO

iic_startup - Initialization module for *Insight* interfaces

SYNOPSIS

void iic_startup(void);

DESCRIPTION

A function with this name may be placed in any *Insight* interface file. It contains calls which initialize important properties of the functions and data structures in that module. Any calls in this function will be executed prior to any interface code.

EXAMPLES

Executing the command

iiwhich iic_startup

lists all the interface files which contain iic_startup routines, and their contents.

SEE ALSO

iic

NAME

SYNOPSIS

```
char *iic_c_string(char *string);
void iic_error(int code, char *fmt, ...);
void iic_expand_subtype(<typename>,
```

```
<typetag>);
void iic_numargs(void);
void iic_warning(char *string);
```

WARNING

These functions may only be called from *Insight* interface modules which are compiled with the special *iic* compiler. They may not be inserted into regular code.

DESCRIPTION

iic_c_string converts a string into a format consistent with the C language quoting conventions. It is useful for formatting error messages.

iic_error generates a standard format *Insight* error message with the indicated error code (either USER_ERROR or RETURN_FAILURE).

iic_expand_subtype is used to implement "stretchy arrays". The two arguments specify a structure tag and subtype and tell *Insight* that the indicated structure element can change at runtime.

iic_numargs returns the number of arguments with which a function has been called.

Calling iic_warning from an interface causes the indicated string to be displayed every time the function is called. This string appears during compilation with the interface, not at runtime. It can be used to print messages informing the user that some feature is not fully checked.

EXAMPLES

iic_c_string and iic_error are used in many of the supplied interface functions. For one example, see the interface to fopen.

iic_numargs is used in the interface to scanf.

iic_warning is used in the interface to the UNIX ioctl function to indicate that the second and third arguments (which have widely varying

data types) will not be checked.

SEE ALSO

__dots__

- Placeholder for a variable argument list in interface files.

SYNOPSIS

__dots__

WARNING

This value may only be used in *Insight* interface modules which are compiled with the special iic compiler. It may not be inserted into regular code.

DESCRIPTION

This pseudo-variable is used to indicate where in a function argument list the variable arguments indicated by the " \dots " notation should be inserted.

EXAMPLES

Execute the command iiwhich printf to see an example of the use of this function.

SEE ALSO

Index

character 120 %a, filename macro 122 %c, error category macro 133 %c, filename macro 122 %d, date macro 133 %D, filename macro 123 %d. filename macro 123 %f, filename macro 133 %F, full pathname macro 133 %h. hostname macro 133 \$1. line number macro 133 %n, filename macro 123 %p. filename macro 123 %p, process ID macro 133 %R, filename macro 122 %r, filename macro 122 %T, filename macro 122 %t, filename macro 122 %t, time macro 133 %V, filename macro 123 %v, filename macro 123 .ins_orig file extension 138 .insight files 119 .insight options checking_uninit 19 summarize 13 .psrc options assert_ok 41 auto_expand 42 compile and runtime 124 compile qualifier 124 compile time 126–142 compiled-in 125 demangle_method 143 exename 144 coverage_switches 51, 52, 149 error_format 32, 33, 34, 49

exit_on_error 35 expand 42 free trace 36 Insra 153-154 port 66 visual 64 interface_library 88,102 leak_sort 47 leak trace 47 malloc_trace 36,47 no qualifier 124 rename_files 71 report_banner 30 report_file 30, 31, 50, 60, 61, 62 report_limit 34 report overwrite 30 runtime 142-152 runtime qualifier 124 signal_catch 83 signal_ignore 83 source_path 37 stack_internal 35,77,79 stack limit 36 summarize 44, 46, 48, 51, 57 suppress 37, 38, 39, 115 suppress_output 40 suppress_warning 40 symbol_table 35 trace 77,79 trace_banner 78 trace_file 78 unsuppress 39, 40, 41, 249 .tgi file extension 371 .tqs file extension 88, 101, 366, 371 .tqs version (%T), in filenames 122 .tqs version (%t), in filenames 122

<argument #>157 <return>157 x escape sequence 131 ___dots___110 __INSIGHT__ pre-processor macro 53, 82 _Insight_cleanup 82 _Insight_list_allocated_memo ry 70,74 _Insight_mem_info 69,73 _Insight_ptr_info 69,73 _Insight_set_option 120 _Insight_trap_error 71,81 16-bit machines 20 32-bit machines 20 64-bit machines 20

A

%a, filename macro 122 adjacent memory blocks 8 alias (error sub-category) 24, 183 Alpha, DEC 20 anonymous structures/unions 43 ANSI compilers 23 API _Insight_cleanup 82 _Insight_list_allocated_m emory 70, 74 _Insight_mem_info 69,73 _Insight_ptr_info 69,73 _Insight_trap_error 71 appending to report file 30 architecture (%a), in filenames 122 architectures 103, 120 <argument #>157 arguments checking ranges 26 type checking 23-26 arrays expandable 41, 126 assert_ok, .psrc option 41 auto_expand 42

B

badcast.c 165, 167, 197, 200 baddecl1.c170 baddecl2.c170 badform1.c174 badform2.c176 badform3.c177 badform4.c180 badint.c181 badparm1.c184 badparm2.c186 badparm3.c188 badparm4.c190 badparm5.c192 bag.C94 bag.h94 bag_i.C95 bagi.C94 bbbbbbbbb 156 big-endian 20 bounds overflow 7, 155 breakpoints 81 bugsfunc.c70 building interfaces 96 built-in functions 130 types 130 variables 130 Bus error 81 byte swapping 20

C

%c, error category macro 133
%c, filename macro 122
call stack
 memory allocation context 147
calloc 16, 105
case sensitivity 120
CC 143
checking_uninit, .insight
 option 19
chunks, memory 46
client-server programming 31, 33

command line switches iic 366 iiinfo 368 iiwhich 371 ins 1d 374 insight 376 leaktool 379 psrcdump 384 tgsmerge 385 comments, in configuration files 120 compatible (error sub-category) 24, 173, 183 compilation time (%d), in filenames 123 compile qualifier, .psrc options 124 compile time warnings C++25compiler 127, 128, 367 using multiple 103 compiler (%c), in filenames 122 compiler built-in functions 130 types 130 variables 130 compiler switches, insight 376 compilers using multiple 120 complex data types 107 configuration files insight 29 old(.insight)119 contacting Technical Support 3 context based error suppression 38 contributing interface modules 116 control-C 82 conventions 2 copy, READ_UNINIT_MEM sub-category 17 copywild.c194 Courier font 2 coverage_switches 51, 52, 149 cross compiling 139 ctime 105 CTRL-C 82 customer sites 28 customer support 3, 106

D

%d. date macro 133 %D, filename macro 123 %d, filename macro 123 dangerous bend icon 2 dangling pointers 15-16, 204 data representations 20 date (%d), in error report banners 133 date and time, on error reports 33 debuggers using Insight with 69 DEC Alpha 20 defaults report style 29 diagrams, memory overflow 155 directories names 120 searching for source code 36 disabling runtime checks 148 distributed programs 33 dots 110 dynamic memory common bugs 15 pointers to blocks 10 using Insight's library 137

E

EINTR 27 emacs, customizing error reports for 32 enabling error codes 40 endian-ness 20 environment variables in filenames 103, 121, 123 error category (%c), in error report banners 133 error codes 157-340 disabled 25, 158 enabled 158 enabling 40 first occurrence 34 sub-categories 38 suppressing messages 37 suppressing messages by context 38 error report format date (%d macro) 133 error category (%c macro) 133 filename (%f macro) 133 hostname (%h macro)f 133 line number (%1 macro) 133 pathname (%F macro)f 133 process ID (%p macro) 133 time (%t macro) 133 error summaries 43 error format 32, 33, 34, 49 errors exiting after 35 in system calls 26 suppressing by context 38 examples badcast.c 165, 167, 197, 200 baddecl1.c170 baddecl2.c170 badform1.c174 badform2.c176 badform3.c177 badform4.c180 badint.c181 badparml.c184 badparm2.c186 badparm3.c188 badparm4.c190 badparm5.c192 bag.C94 "bugs" summary 45 bugsfunc.c70 copywild.c194 "coverage" summary 51 expdangl.c205 expnull.c 207 exprange.c202 expucmp.c 213 expudiff.c216 expuptr.c210 expwld1.c316 expwld2.c318 freebody.c219 freednql.c221 freeglob.c224 freelocl.c227

freenull.c230 freeuptr.c233 freewild.c321 funcbad.c235 funcnull.c237 funcuptr.c240 funcwild.c324 heapbad.c 243 hello.c5 hello2.c8 hello3.c10 hello4.c15 interfaces C 92 C ++ 94leakasgn.c250 leakfree.c254 leakret.c257 "leaks" summary 47 leakscop.c260 LeakTool 49 mymal.c93 mymal i.c 92 mymaluse.c92 parmdngl.c266 parmnull.c269 parmrnge.c263 parmuptr.c272 parmwldl.c327 parmwld2.c329 readdngl.c277 readindx.c274 readnull.c279 readover.C288 readovr1.c282 readovr2.c284 readovr3.c286 readuni1.c292 readuni2.c294 readuptr.c296 readwld1.c332 readwld2.c334 retdngl.c298 retfail.c300 retinc.c303 stretch2.c43

trace.C79 unuasign.c305 unuvar.c306 usererr.c308 virtbad1.C311 virtbad2.C313 virtbad3.C312 warn.c 247,248 writdngl.c344 writindx.c341 writnull.c346 writover.c349 writuptr.c351 writwld1.c337 writwld2.c339 exception handlers 81, 110 executable directory (%V), in filenames 123 executable name (%y), in filenames 123 execution time (%D), in filenames 123 exit, after errors 35 exit_on_error 35 expand 42 expandable arrays 41, 126 expdangl.c205 expnull.c 207 EXPR NULL 172 exprange.c 202 expucmp.c 213 expudiff.c216 expuptr.c210 expwld1.c316 expwld2.c318 extensions. see file extensions

F

%F, full pathname macro 133
%f, filename macro 133
file extensions
 .ins_orig 138
 .tqi 371
 .tqs 88, 101, 366, 371
file permissions 27
filename (%f), in error report banners 133

filenames 120 .tqs version (%T macro) 122 .tqs version (%t macro) 122 architecture (%a macro) 122 compilation time (%d macro) 123 compiled with (%c macro) 122 executable directory (%V macro) 123 executable name (%v macro) 123 execution time (%D macro) 123 expanding macros in 103, 121 Insure++ version (%R macro) 122 Insure++ version (%r macro) 122 process ID (%p macro) 123 reports 30 unique numeric extension (%n macro) 123 using environment variables 123 files limit on open 27 non-existent 27 first error 34 flexible arrays 41, 126, 134 fonts (in manual) 2 fork 31, 33 fprintf, see printf free 16, 75, 105 free trace 36 freebody.c219 freednql.c221 freeglob.c224 freeing memory 15 freeing memory twice 15 freeing static memory 16 freelocl.c227 freenull.c230 freeuptr.c233 freewild.c321 fscanf, see scanf fseek 26 funcbad.c 235 funcnull.c 237 function prototypes 23 function call stack memory allocation context 147 function prototypes, used as interfaces 98

Index

functions mismatched arguments 23–26 pointers to 8 return types, inconsistent 302 suppressing errors in individual 38 funcuptr.c 240 funcwild.c 324

G

g++ 128 gcc 127, 143, 367 getenv 105 gets checking 22 global variables 7 GNU emacs, customizing error reports for 32

Η

%h, hostname macro 133
handlers, signal 81
heapbad.c 243
hello.c 5
hello2.c 8
hello3.c 10
hello4.c 15
help 3
hostname 33
hostname (%h), in error report banners 133

I

I/O 21, 27, 81 ignoring return value 12 iic 88, 101, 359 -compiler switch 366 -t switch 366 iic_alloc 101, 104 iic_alloci 105 iic_allocs 105 iic_copy 101, 104

iic_dest 104 iic error 87,104 iic_input_format 110 iic_output_format 110 iic source 104 iic sourcei 104 iic_startup 109 iic_string 105 iic strlenf 110 iic_unalloc 105 iic_warning 247 iiinfo103 iiwhich 98-101, 103, 105 incompatible (error sub-category) 24, 173, 183 incompatible declarations 21 inconsistent return types 302 .ins_orig file extension 138 __INSIGHT__ pre-processor macro 82, 53 insight at customer sites 28 number of error messages 14 report file 30 runtime functions 69 using interface files 88 -Zoi switch 119, 125, 374, 376 -Zop switch 119, 125 .insight files 119 .insight options checking_uninit 19 summarize 13 _Insight_cleanup 82 _Insight_list_allocated_memo ry 70, 74 _Insight_mem_info 69,73 _Insight_ptr_info 69,73 _Insight_set_option 120 _Insight_trap_error 71 Insra 30, 51, 139, 148 .psrc options 153-154 port 66 visual 64 insra 139,148 insra 139,148 Insure++ version (%R), in filenames 122

Insure++ version (%r), in filenames 122 int vs. long 132 interface_library 88,102 for multiple platforms 103, 121 PARASOFT variable 121 interfaces 91-116 contributing 116 examples C 92 C + + 94getting started with iiproto 98 getting started with iiwhich 100 interface functions 359-364 linkable 371 strategy for creating 96 writing 100 intermittent errors 17 interrupted system calls 27 interrupts 82

K

keyboard interrupt 82 keywords, in configuration files 120

L

```
$1. line number macro 133
LEAK ASSIGN 12
leak_combine 46
LEAK_FREE 12
LEAK RETURN 12
LEAK SCOPE 12
leak_sort 47
leak trace 47
leakasqn.c250
leakfree.c254
leakret.c257
leaks, memory 10-14
leaks, summarize keyword 46,48
leakscop.c260
LeakTool 48
leaktool 50.51
libraries
```

checking arguments to 26 licenses 370, 382 line number (%1), in error report banners 133 linkable interfaces 371 linker switches, ins_ld 374 linking with *Insight* 374, 377 little-endian 20 local variables 7 location suppression errors at a specific 38 long vs. int 132 LynuxWorks, contacting 3

Μ

machine id 383 machine name 33 macros, pre-defined 53 malloc 7, 10, 16, 27, 105 using Insight's 137 malloc_trace 36,47 manual conventions 2 memcpy 282 memory adjacent blocks 8 allocation 15 blocks containing pointers 12 chunks 46 corruption 5, 155 dynamically allocated 10 leaks 10-14 leaks, summary of 46 overflow 23, 155 running out of 14 shared 27 usage summary 46 using uninitialized 17 merging report files 30 mismatched arguments 23-26 multiple return types 302 multiprocessing 33 mymal.c93 mymal_i.c92

mymaluse.c92

N

%n, filename macro 123
network id 383
no qualifier, .psrc options 124
non-existent files 27
number of error messages 14

0

opaque data types 142 opaque pointers 41 open file limit 27 orphaned memory 10–14 other (error sub-category) 173, 183 out of memory 14 outstanding, summarize keyword 46, 47, 48 overflow bounds of object 7 diagrams 155 memory 23, 155 overwriting memory 7

P

permissions, file 27 personal computers 20 pointer (error sub-category) 183, 192 pointer reassignment 10 pointers 8 dangling 15-16, 204 function 8 not equivalent to integers 20 NULL 8 reusing free'd blocks 15 uninitialized 8 unrelated 8 wild 320 port, Insra .psrc option 66 portability 165, 167, 196, 199 porting 103, 120 # character 120 ррррррррр 156 pre-defined macros __INSIGHT__ 53,82 pre-processor symbols 53 printf 87, 105, 110, 173-180, 362 printf checking 21 process ID 33 process ID (%p), in error report banners 133 process ID (%p), in filenames 123 production code 106 prototypes 23 prototypes, function, used as interfaces 98 .psrc options assert_ok 41 auto_expand 42 compile and runtime 124 compile qualifier 124 compile time 126–142 compiled-in 125 demangle_method 143 exename 144 coverage_switches 51, 52, 149 error format 32, 33, 34, 49 exit_on_error 35 expand 42 free trace 36 Insra 153-154 port 66

visual 64 interface_library 88,102 leak_sort 47 leak_trace 47 malloc trace 36,47 no qualifier 124 rename_files 71 report_banner 30 report_file 30, 31, 50, 60, 61, 62 report_limit 34 report overwrite 30 runtime 142-152 runtime qualifier 124 signal_catch 83 signal_ignore 83 source_path 37 stack internal 35, 77, 79 stack limit 36 summarize 44, 46, 48, 51, 57 suppress 37, 38, 39, 115 suppress_output 40 suppress_warning 40 symbol_table 35 trace 77, 79 trace banner 78 trace file78 unsuppress 39, 40, 41, 249

Q

qsort 111

R

%R, filename macro 122
%r, filename macro 122
read, READ_UNINIT_MEM
 sub-category 18
READ_OVERFLOW
 overflow diagrams 155
READ_UNINIT_MEM
 comparison with
 READ_UNINIT_PTR 19

copy sub-category 17 read sub-category 18 READ_UNINIT_PTR comparison with READ UNINIT MEM 19 readdngl.c277 readindx.c274 readnull.c279 readover.C 288 readovr1.c282 readovr2.c284 readovr3.c286 readuni1.c292 readuni2.c294 readuptr.c296 readwld1.c332 readwld2.c334 realloc 16 rename_files 71 repeated errors 34 replacing malloc 137 report summaries 43 report_banner 30 report_file 30, 31, 50, 60, 61, 62 report_limit 34 report_overwrite 30 reports appending to file 30 default behavior 29 directing to a file 30 filename generation 30 retdngl.c298 retfail.c300 retinc.c303 <return> 157 return values checking automatically 26 ignoring 12 RETURN FAILURE 16, 26-27, 106, 209, 232, 271, 363 rrrrrrrr 156 running out of memory 14 runtime checking 148 runtime qualifier, .psrc options 124

S

safe link 374, 377 scandir 111 scanf 173-180,362 scanf checking 21 search for source code 36 shared memory 7, 27 sign (error sub-category) 24, 173, 183 signal 110 signal handlers 81, 110 signal_catch 83 signal_ignore 83 Signals 81–?? 16-bit machines 20 64-bit machines 20 sizeof operator 132 sorting leak summaries 48 source directories 36 source_path 37 speed 148 sprintf, see printf sgrt 308 sscanf, see scanf stack backtrace memory allocation context 147 stack trace 29.35 stack internal 35,77,79 stack limit 36 static variables 7 stderr 29,30 stretch2.c43 stretchy arrays 41, 126, 134 strings declaring in interfaces 359 errors using 17, 285 strncpy 17, 283 structure, variable length 41, 126 structures, anonymous 43 sub-categories 38 suffixes, see file extensions summaries 43 sorting 48 summarize 57 bugs 44

coverage 51 leaks 13, 46, 48 support 3 suppress 37, 38, 39, 115 suppress_output 40 suppress_warning 40 suppressing C++ warnings 40 error messages 37 warnings 40 suppressing error messages by context 38 switches iic 366 iiinfo368 iiwhich 371 ins 1d374 insight 376 leaktool 379 psrcdump 384 tqsmerge 385 symbol_table 35 system calls 26, 27 system name 33

Т

%T, filename macro 122 %t, filename macro 122 %t, time macro 133 technical support 3 termination on errors 35 32-bit machines 20 time (%t), in error report banners 133 time and date, on error reports 33 Total Quality Software 27 .tgi file extension 371 .tqs file extension 366, 371, 88, 101 trace 77,79 trace.C79 trace banner 78 trace file 78 tracing 77-?? output to a file 78 turning on 77

Index

typical output 77 type promotion 132 type-checking, via interfaces 98 typedef checking 24, 183, 187 typefaces 2 typewriter font 2

U

uninitialized memory 17 options in detection of 19 unintialized pointers 19 union (error sub-category) 183 unions, anonymous 43 unrepeatable errors 17 unsuppress 39, 40, 41, 249 unuasign.c 305 unused variables 19 unuvar.c 306 USER_ERROR 363 usererr.c 308 using interfaces 86

V

%V, filename macro 123
%v, filename macro 123
variable arguments 110, 363, 364
variable declarations
 incompatible 21
variable length structures 41, 126
variables
 uninitialized 17
 unused 19
verbose 375, 377
vfprintf 363
virtbad1.C 311
virtbad2.C 313
virtbad3.C 312
visual, *Insra*.psrc option 64

W

warn.c 247,248 warnings compile time 25 suppressing 40 wild pointers 320 wild-cards 37 writdngl.c344 WRITE_OVERFLOW overflow diagrams 155 writindx.c341 writing interfaces 96 writnull.c346 writover.c349 writuptr.c351 writwld1.c337 writwld2.c339 wwwwwwww 156

X

\x escape sequence 131 X Window System 110, 111 XtAddCallback 113

Z

-Zlh, ins_ld switch 374 -Zlh, insight switch 376 -Zoi, ins_ld switch 374 -Zoi, insight switch 119, 125, 376 -Zop, ins_ld switch 374 -Zop, insight switch 374 -Zsl, ins_ld switch 374 -Zsl, insight switch 377 -Zvm, ins_ld switch 375 -Zvm, insight switch 377

Index