ACTIVATION KEY DO NOT DISCARD

Technical support for this product is available from your SCO reseller. For information or additional assistance contact The Santa Cruz Operation directly at 1-800-347-4381 or 1-408-425-7822.

LEE SANDIERS. .

15 Addition of the sector

IMPORTANT INSTALLATION INFORMATION:

SCO XENIX V Operating System 386GT

To install the enclosed SCD software product, it is necessary to use the following activation key as described in the accompanying Release and Installation Notes. During the installation procedure you will be asked to enter the Serial Number and Activation Key printed below.

Serial Number: sco009443

Activation Key: ojfjvobb

V F F F

THIS

AR

Date: 02/14/91

Unauthorized use or disclosure of this information is prohibited.

192, 179.100, 1899

16 USER. 3.204.2 ODT3 2AF 800133 ykzrzgdł

ACTIVATION KEY DO NOT DISCARD CANNOT INSTALL SYSTEM WITHOUT THIS DOCUMENT

NEEDED FOR INSTALLATION OF

SCO TCP/IP Development System

To install the enclosed SCO software product, it is necessary to use the following activation key as described in the accompanying Release and Installation Notes. During the installation procedure you will be asked to enter the Serial Number and Activation Key printed below.

Serial Number: sco001513

Activation Key: hhyhhhpg

Date: 05/16/90

Unauthorized use or disclosure of this information \neg is prohibited.

TCP/IP DEV

500 ØY 15 13 HHYHHHPG

DET

ACH

T

m

RE

x

-

m

-0

TH

S

-0

.D

H

ACTIVATION KEY DO NOT DISCARD CANNOT INSTALL SYSTEM WITHOUT THIS DOCUMENT

NEEDED FOR INSTALLATION OF

Open Desktop Development System

To install the enclosed SCO software product, it is necessary to use the following activation key as described in the accompanying Release and Installation Notes. During the installation procedure you will be asked to enter the Serial Number and Activation Key printed below.

Serial Number: eap000271

Activation Key: rcxpljcv

Date: Fri Feb 23 18:39 57 PST 1998

Unauthorized use or disclosure of this information is prohibited.

027-090-000

ACTIVATION KEY DO NOT DISCARD

Technical support for this product is available from your SCO reseller. For information or additional assistance contact The Santa Cruz Operation directly at 1-800-347-4381 or 1-408-425-7222.

AC

T

HERE

入

Ē

D

T

S

PAR

XENIX 386GT

iss

IMPORTANT INSTALLATION INFORMATION:

SCO XENIX V Operating System 386GT

To install the enclosed SCD software product, it is necessary to use the following activation key as described in the accompanying Release and Installation Notes. During the installation procedure you will be asked to enter the Serial Number and Activation Key printed below.

Serial Number: sco011392

Activation Key: erjljvib.

Date: 05/13/91

Unauthorized use or disclosure of this information is prohibited.

010 000 F/A

SCORTI392 ERJLJVEB

ACTIVATION KEY DO NOT DISCARD

NEEDED FOR INSTALLATION OF

SCO XENIX 386 Operating System


To install the enclosed SCO software product, it is necessary to use the following activation key as described in the accompanying Release and Installation Notes. During the installation procedure you will be asked to enter the Serial Number and Activation Key printed below.

Serial Number: sco029454

Activation Key: svoxplgt

Date: Thu Nov 3 14:06:40 PST 1988

Unauthorized use or disclosure of this information is prohibited.



ACTIVATION KEY DO NOT DISCARD CANNOT INSTALL SYSTEM WITHOUT THIS DOCUMENT

510

NEEDED FOR INSTALLATION OF

ETACH

I

ERE

x

m

m

T

-

H

S

PA

D

SCO FoxBASE

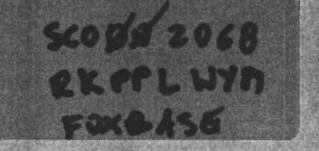
To install the enclosed SCD software product, it is necessary to use the following activation key as described in the accompanying Release and Installation Notes. During the installation procedure you will be asked to enter the Serial Number and Activation Key printed below.

Serial Number: sco002068

Activation Key: rkpplwym

Date: Fri Eeb 16 16:04:46 PST 1990

Unauthorized use or disclosure of this information is prohibited.



ACTIVATION KEY DO NOT DISCARD CANNOT INSTALL SYSTEM WITHOUT THIS DOCUMENT

NEEDED FOR INSTALLATION OF

SCO CGI (Computer Graphics Interface)


To install the enclosed SCO software product, it is necessary to use the following activation key as described in the accompanying Release and Installation Notes. During the installation procedure you will be asked to enter the Serial Number and Activation Key printed below.

Serial Number: sco@34097

Activation Key: aciplwjb

Date: Fri Feb 23 18:12:55 PST 1992

Unauthorized use or disclosure of this information is prohibited.



ACTIVATION KEY DO NOT DISCARD

Technical support for this product is available from your SCO reseller. For information or additional assistance contact The Santa Cruz Operation directly at 1-800-347-4381 or 1-408-425-7222. For support in Canada, please call 1-800-567-4357.

CH

HERE

入

T

П

U

Ξ

S

PA

: 30

575V/386

DEV

ACTIVATION KEY DO NOT DISCARD

Technical support for this product is available from your SCO reseller. For information or additional assistance contact The Santa Cruz Operation directly at 1-800-347-4381 or 1-406-425-7222. For support in Canada, please call 1-800 567-4357.

H

П

THIS

IMPORTANT INSTALLATION INFORMATION:

SCO UNIX System V/386 Dev. Sys.

To install the enclosed SCO software product, it is necessary to use the following activation key as described in the accompanying Release and Installation Notes. During the installation procedure you will be asked to enter the Serial Number and Activation Key printed below.

Serial Number: sco008748

Activation Key: sbqljikm

Date: 03/23/92

Unauthorized use or disclosure of this information is prohibited.

SCO \$\$ 8748 SBQLJSKM

IMPORTANT INSTALLATION INFORMATION

SCO UNIX System V Operating System

To install the enclosed SCO software product, it is necessary to use the following activation key as described in the accompanying Release and Installation Notes. During the installation procedure you will be asked to enter the Serial Number and Activation Key printed below.

Serial Number: sco034854

Activation Key: iKaxplkp

Date: 03/20/92

Unauthorized use or disclosure of this Information: is prohibited.

560 034 854	SYS V
IKAXPLKP	05

014-090-900

ACTIVATION KEY DO NOT DISCARD

Technical support for this product is available from your SCO reseller. For information or additional assistance contact The Santa Cruz Operation directly at 1-800-347-4381 or 1-408-425-7222

IMPORTANT INSTALLATION INFORMATION

SCO UNIX System V Operating Systems

In district the enclosed Consoftware product. It is necessary its use the followine calls and the decempanying release and the decompanying release and the de

ន៍លើ 🗘 នយោវនេះ 🙃 😡 រ ស្រីនិធីរ សេចក្រសួម 💎 ស្រីន

500739370 SYS V JAIDRINA 05

5\$00039370

OAIBRZNA

Detating system sprivary are you u Detating system V386

we many peripheral devices are connected

CET When 8038

A LE DE CELO DUDIO DE LA SU RECENTATION

INTEREST MADE

F mier 80286

wher Secal Number

near dy't i frense an slei son 174 fresen fan dream dare 1 fre grazz meine Electe so

SAN DECORATE OF A DESCRIPTION

an an an the second s

La Constanti de la Constanti Maria de la Constanti de la Constanti La Constanti de la Constanti de la Constanti La Constanti de la Constanti de

Horizovani (n. 1. znička) (SPO Koliva) (1. položiv) (1. p

DO NOT DISCARD

Technical support for this product is available from your SCD reseller. For information or additional assistance contact The Santa Cruz Operation directly at 1-800-347-4381 or 1-408-425-7222.

m

ACH

HE

BE

KE

ΗP

THIS

-0

ART

SYSU

IMPORTANT INSTALLATION INFORMATION:

SCO UNIX System V Operating System

To install the enclosed SCO software product, it is necessary to use the following activation key as described in the accompanying Release and Installation Notes. During the installation procedure you will be asked to enter the Serial Number and Activation Key printed below.

Serial' Number: sco006640

Activation Key: mmorzqcc

Date: 07/13/90

Unauthorized use or disclosure of this information is prohibited.

SLO ØN 6640 MMORZQCC

012-090-900

ACTIVATION KEY DO NOT DISCARD CANNOT INSTALL SYSTEM WITHOUT THIS DOCUMENT

NEEDED FOR INSTALLATION OF

SCO TCP/IP Runtime System


To install the enclosed SCO software product, it is necessary to use the following activation key as described in the accompanying Release and Installation Notes. During the installation procedure you will be asked to enter the Serial Number and Activation Key printed below.

> Serial Number: Sco004849 Activation Key: upwjvogw

Date: 05/30/90

Unauthorized use or disclosure of this information is prohibited.

128-090-000





Required for Software Installation and Future Upgrades

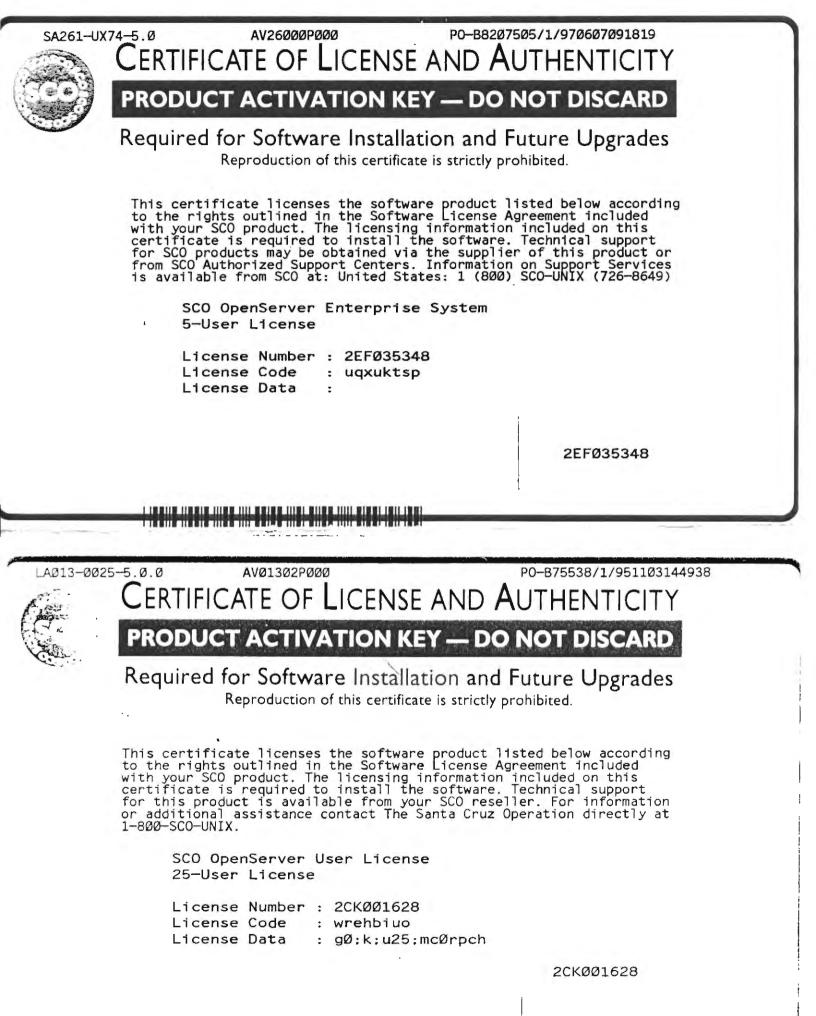
Reproduction of this certificate is strictly prohibited.

This certificate licenses the software product listed below according to the rights outlined in the Software License Agreement included with your SCO product. The licensing information included on this certificate is required to install the software. *For more information on Network User Licenses refer to www.sco.com/licensing. Technical support for SCO products may be obtained via the supplier of this product or from SCO Authorized Support Centers. Information on Support Services is available from SCO at: United States: 1 (800) SCO-UNIX (726-8649) Europe, Middle East. India and Africa: +44 (0) 1923 816344

> SCO OpenServer User License 25-User License

License Number : 2FI048816 License Code : ixupfkxn License Data : g0;k;u25;maesfs8

2FI048816







Required for Software Installation and Future Upgrades

Reproduction of this certificate is strictly prohibited.

This certificate is valid for the copy of SCO VisionFS supplied as part of SCO OpenServer 5.0.4. You may load and use SCO VisionFS on one server computer on which SCO OpenServer 5.0.4 is installed; the number of permitted users is the same as that for the SCO OpenServer. and will increase automatically should you apply additional user licenses to the SCO OpenServer.

SCO VisionFS

Serial Number : 2EF036141 License Number : 05143-73867-97968-54902

2EFØ36141

2CJ000104



CERTIFICATE OF LICENSE AND AUTHENTICITY

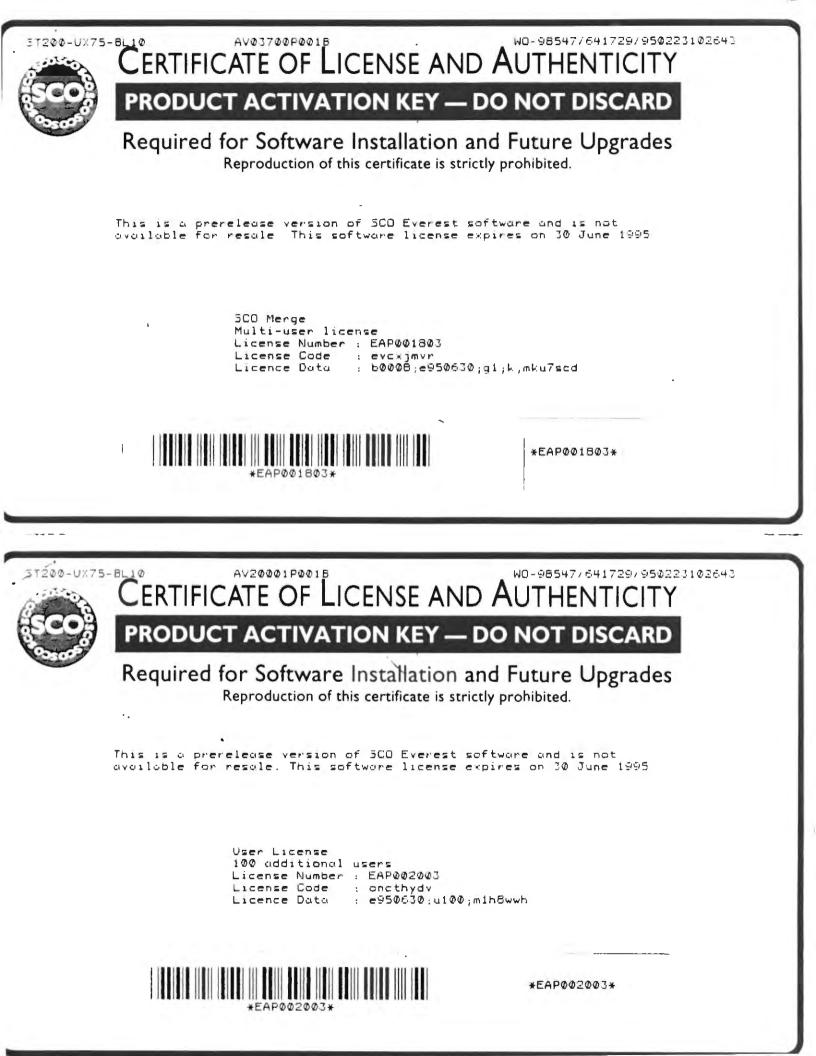
PRODUCT ACTIVATION KEY — DO NOT DISCARD

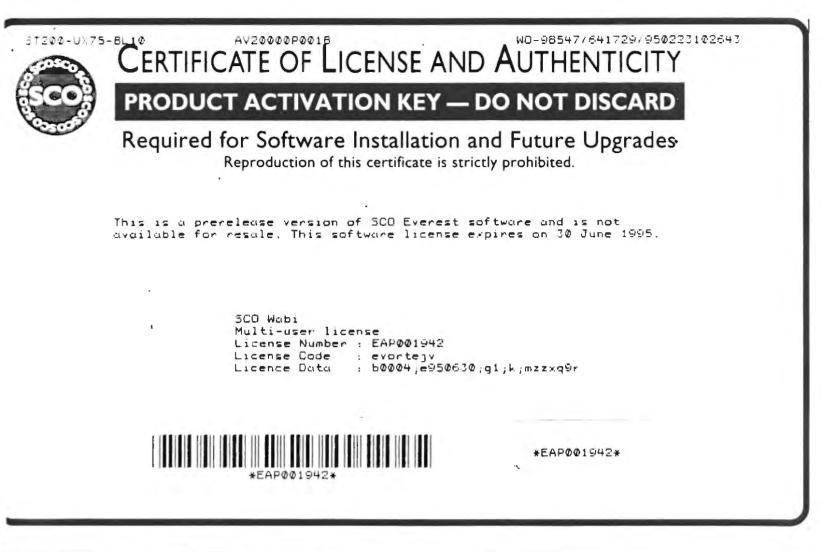
Required for Software Installation and Future Upgrades Reproduction of this certificate is strictly prohibited.

This certificate licenses the software product listed below according to the rights outlined in the Software License Agreement included with your SCO product. The licensing information included on this certificate is required to install the software. Technical support for this product is available from your SCO reseller. For information or additional assistance contact The Santa Cruz Operation directly at 1-800-SCO-UNIX.

SCO OpenServer Development System

License Number : 2CJ000104 License Code : rzzdzhmv License Data : d0:k:mohxrnw







CERTIFICATE OF LICENSE AND AUTHENTICITY

PRODUCT ACTIVATION KEY - DO NOT DISCARD


Required for Software Installation and Future Upgrades Reproduction of this certificate is strictly prohibited.

This is a prerelease version of SCO Everest software and is not available for resale. This software license expires on 30 June 1995.

> Enterprise System 5 user, 2 CPU License License Number : EAP001830 License Code : scdnrdze Licence Data : e950630;mezugwm



EAP001830



Required for Software Installation and Future Upgrades Reproduction of this certificate is strictly prohibited.

This certificate licenses the software product listed below according to the rights outlined in the Software License Agreement included with your SCO product. The licensing information included on this certificate is required to install the software. Technical support for SCO products may be obtained via the supplier of this product or from SCO Authorized Support Centers. Information on Support Services is available from SCO at: United States: 1 (800) SCO-UNIX (726-8649) Europe, Middle East, India and Africa: +44 (0) 1923 816344

SCO OpenServer User License 10-User License

License Number : 2EJØ22408 License Code : oncthyeu License Data : gØ;k;u10;mjwmnur

2EJØ224Ø8





Required for Software Installation and Future Upgrades Reproduction of this certificate is strictly prohibited.

This certificate licenses the software product listed below according to the rights outlined in the Software License Agreement included with your SCO product. The licensing information included on this certificate is required to install the software. Technical support for this product is available from your SCO reseller. For information or additional assistance contact The Santa Cruz Operation directly at 1-800-SCO-UNIX.

SCO Merge Server System License License Number : 20K001339 License Code : chinrdls License Data : 50008;g0;k;m76hab8

2CK001339



SCO OpenServer Enterprise System 5-User License

License Number : 2CLØØ3234 License Code : kybwynvg License Data :

2CLØØ3234





Required for Software Installation and Future Upgrades

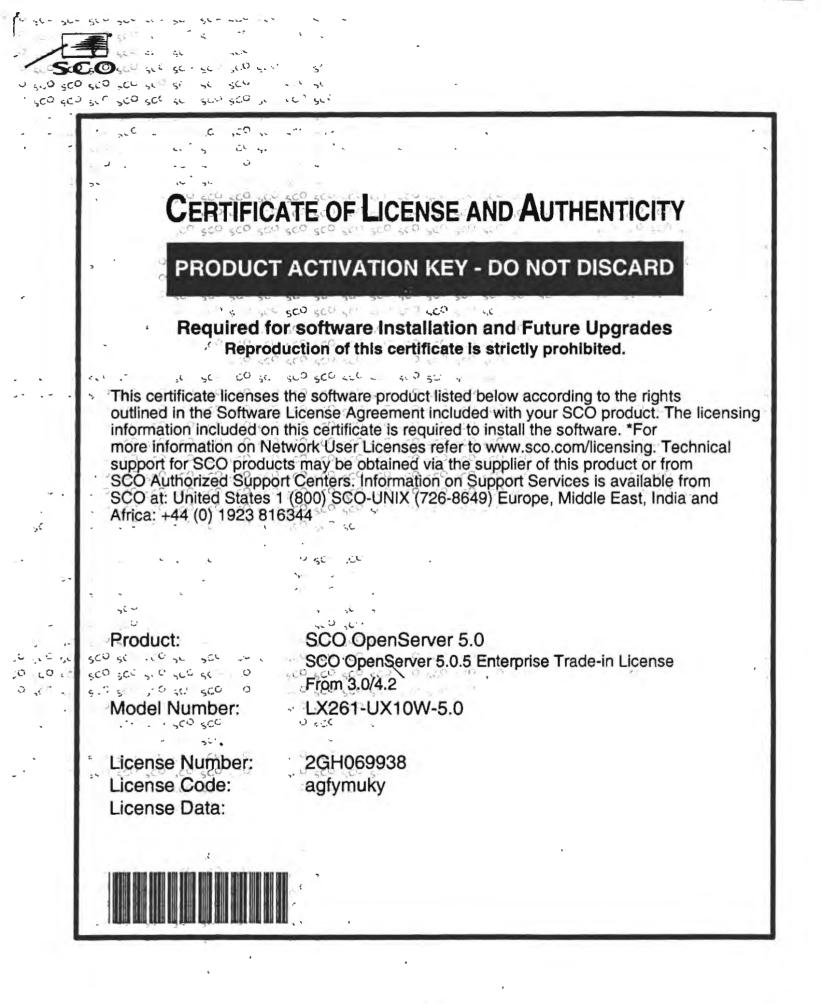
Reproduction of this certificate is strictly prohibited.

This certificate licenses the software product listed below according to the rights outlined in the Software License Agreement included with your SCO product. The licensing information included on this certificate is required to install the software. Technical support for SCO products may be obtained via the supplier of this product or from SCO Authorized Support Centers. Information on Support Services is available from SCO at: United States: 1 (800) SCO-UNIX (726-8649)

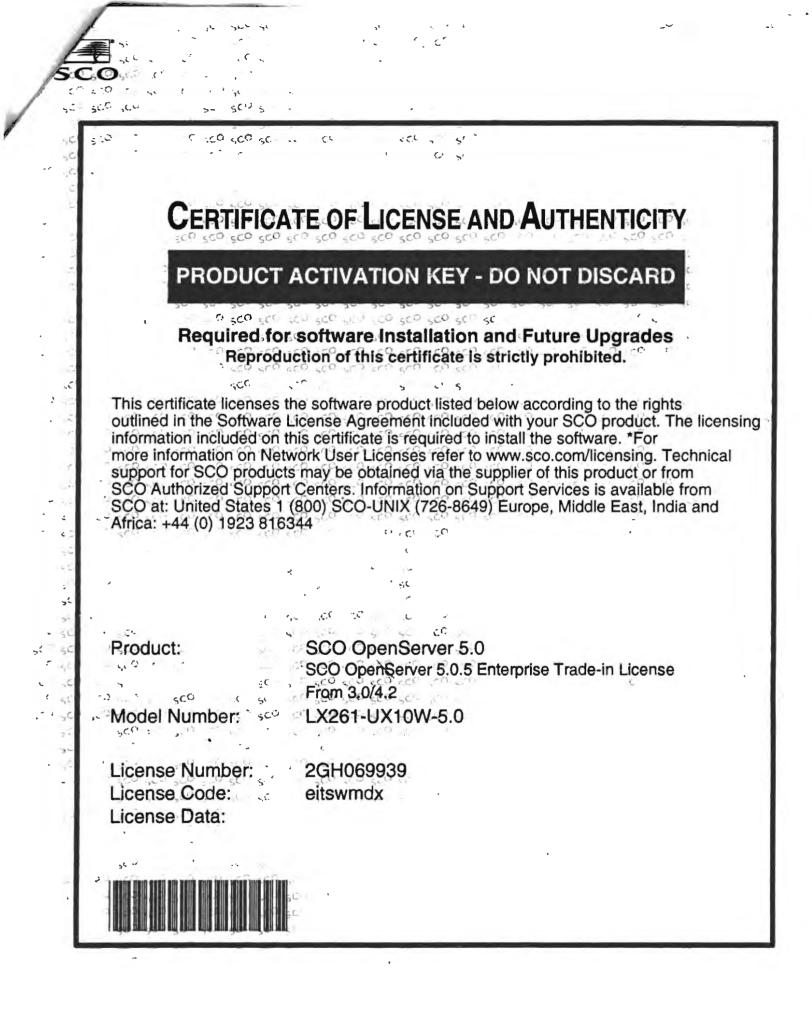
SCO OpenServer Development System

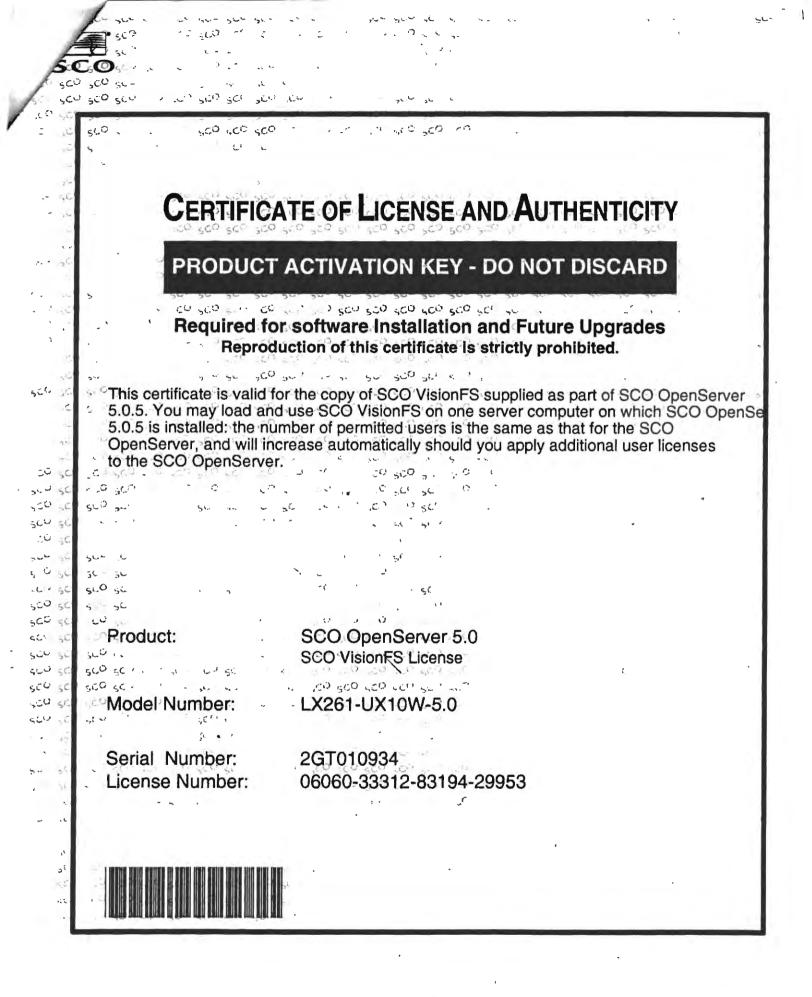
License Number : 2EFØ3633Ø License Code : ftjvvsxv License Data : gØ;k;mp88y5p

2EFØ3633Ø



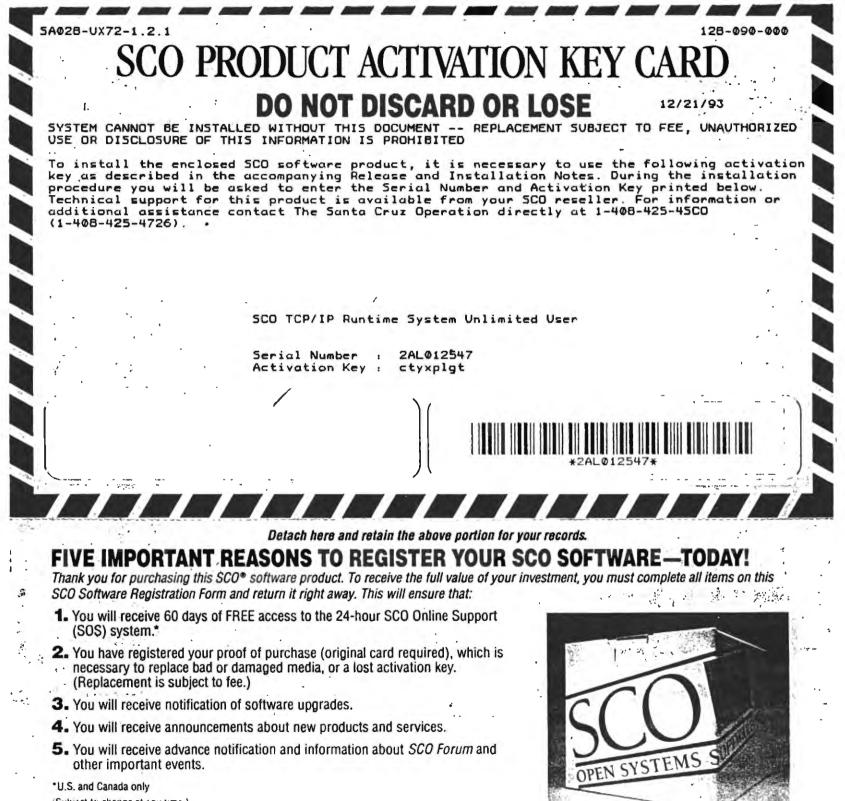
500 500 . .0 SL. ,51 FICATE OF LICENSE AND AUTHENTICITY **PRODUCT ACTIVATION KEY - DO NOT DISCARD Required for software Installation and Future Upgrades** Reproduction of this certificate is strictly prohibited. set geo set on the set of a sec se This certificate is valid for the copy of SCO VisionFS supplied as part of SCO OpenServer 5.0.5. You may load and use SCO VisionFS on one server computer on which SCO OpenSe 5.0.5 is installed: the number of permitted users is the same as that for the SCO OpenServer, and will increase automatically should you apply additional user licenses to the SCO OpenServer. 50 35.9 SCC .3 - 5 6 í. ۰., 3 .. 46 Nº G ٤.,-SCL ı۳. c (1 SCO OpenServer 5.0 Product: 300 30 SCO VisionFS License 10 6.5 40 20 300 500 500 964 50 30 56 you you LX261-UX10W-5.0 Model Number: 35 ارا Serial Number: 2GT010935 06258-51570-41326-26797 License Number: ۍو 30 5 55





Please return the completed Registration Form, in the accompanying envelope, to the SCO office serving your country. The envelope is located in the "Read This First" folder.





(Subject to change at any time)

Aug 13 08:45 1990 /vdx/lib/notes/vendor/sco.n Page 1

	Santa Cruz Ope	
serial no key	- sco013479, activat - 8663 (duplicate ke	
sales - support -	,	425-7222
	brian asked about 2.2 and the os is due out 2/ a month later. No de	unify's compatability. '15 - 3/1 and cc is due out about esign changes in cc, but bug fixs. ; need to be updated.

Serial-Number/Key

Package	Version	Owner	Serial-No.	Кеу
RTS-386	2.2	TC	sco017844	idszdfwx
DEV-386	2.2	IC	sco010265 *	genbrzdk
TEXT-386	2.2	TC	sco003095	gqszdfjk
MAN-386	1.0	TC	sco003171	kmrjvosk
CGI-286	1.0	TC	sco014703	gsqtnktf
UNX-386	3.2	VDX	sco004966	uggftnrk
DEV-UNX	3.2	VDX	sco002918	wdeftnmp
CGI-UNX	3.2	VDX	sco349848	cqczdfep
0TD-386	1.0	TÇ	sco002205	eahvbezt

1

with subse atta

- J'L ---- Alay

- The state of the

		Post If Fax Note 7871	1020/ mant
COLUMNADE		Ca/Dept Phone 0	Ca Phurta B
SOFTWARE	LICENSE	Fau. 0	

ISSUED TO CONFIRM THE PURCHASE BY:

BENEFICIAL DESIGNS



VERITAS VIP

PRODUCT ACKUP EXEC FOR INT/2000, SINGLE SRV TO SRV FAMILY UPG + 1 YR MAINT ADV COMBO

NUMBER OF LICENSES: 1 VERITAS VIP SKU: BEENTICOB1860 PRODUCT ACTIVATION No. 09-7352-9972-009604 VERITAS VIP AGREEMENT No. 0000036167 VERITAS VIP AGREEMENT No. 0000036167 VERITAS VIP CUSTOMER No.: 84989 VERITAS VIP ORDER NO.: 84989

MAINTENANCE ADVANTAGE EXPIRATION DATE: 09/30/2002 (MMM/DD/YYYY)

VERITAS

à

FAGE

DESIGNS

TAL

7757838823

13:13

10/02/2001

ubler: Tear sleft for enge sented at ser the software-paragramsig as sen facts arits Learner Conference as againstip constituened agains pour Asseptions: of the WENS Software Journa Againment, Paraman and de constant state of this Lineau officient: In sequence & 199 00118 1990 1



BENTC061860 01270695





Project Nonteray

S. St.



Home > Products > SCO Vision2K



3 10.905

SCO VisionFS 3.1 on SCO OpenServer Release 5.0.4+

SCO VisionFS 3.1 is provided in media image format on SCO OpenServer Release 5.0.4+.

Installation

- 1. Download the VisionFS tar file, to a temporary directory on your UNIX host, for example /tmp.
- 2. Log in as root on the UNIX host.
- 3. Change to the temporary directory.
- 4. Untar the media images, by typing:

tar xf vfsos5.tar

- Use the Software Manager to install VisionFS from the media images. For information on installing software in the Software Manager, refer to SCOhelp.
- 6. Follow the instructions on your screen.
- 7. When Setup is complete, you can remove all files from your temporary directory.

After installation, make sure you read any README files installed in the /usr/vision/docs directory.

8. If you accepted the default installation options, then VisionFS will not be started by the install. You must start VisionFS from the UNIX command line:

/usr/vision/bin/visionfs start

Copyright © 1995-2000 The Santa Cruz Operation, Inc. All Rights Reserved. Privacy statement. SCO Server Software is a division of The Santa Cruz Operation, Inc.

/usu/vision/fin/visionfs *password* start -- WIZavd

2GTØ10934



Activation Key Do Not Discard

Sel You To install your Century Software Product, you will need the following information: North Real

Product	Version	Serial Number	Activation Key	Users
TinyTERM Plus Edition	4.10	WPL673534EM	pjdhcpjn	5

' Registering your new Century Software product provides specific benefits such as technicalsupport and information about updates and upgrades to this, and other Century Software products. You can register by filling out this card and dropping it in the mail or by fax. 44.

Register on-line at

www.centurysoftware.com

sel - 801-268-3088

fax - 801-268-2772

·** 71	Warmer,					
Froduct	Ve	rsion	Serial Number		vation Key	Users
TinyTERM Plus	Edition	4.10 W	IPL673534EM	pjd	lhcpjn	5
Contact Name:			Mail Address:_			
Company Name:						
City:						
Phone:	Fax:	•	\	Da	te Of Pu	rchase:
1. From whom did you pure						
 Are you happy with you How would you rate our 		Yes No Excellent	Very Good	Good	Fair	A State of the second second second

Tel: (831) 726-1330 Fax: (831) 726-1334 Email: camflor@aol.com

2364 Riverside Road Watsonville, CA 95076



leceive A Free Quick Reference Guide

Registration Complete



SCO Web Registration

SCO PRODUCT REGISTRATION CONFIRMATION

PRINT THIS PAGE - Retain for Reference

Issue Date: 26-MAY-99

Send To: Mr. Tim Gieseler **Orion Telescope & Binocular Center** Box 1815 SANTA CRUZ CA, California 95061 United States Telephone: 831-763-7000 831-763-7017 Fax:

Would you like e-mail verification sent to you?

O Yes O No

If Yes, e-mail verification will be sent to the e-mail address below; please modify if incorrect.

jeffl@oriontel.com

Install the Registration Keys as described in the "SCO Software Registration" booklet.

You will need to type in your Registration Keys exactly as shown below.

SCO System ID: zbwogtbogo License/Serial Number **Registration Key** Product Family 2EF036330 SCO OpenServer rrtzwswwgx

As you type your Registration Keys, check the following:

· Make sure each key is typed correctly.

- · Make sure there are no leading or trailing spaces, or extra characters.
- Make sure that you type the "l" (el) character rather than the "1" (one) character.
 Make sure that you type the "o" (oh) character rather than the "0" (zero) character.

Legal Notice -

The information contained herein should only be used for a single installation, on one computer, in accordance with the Software License Agreement provided with your SCO software. This document should be kept in a secure place for future reference. If you have any questions concerning this document, or the information it contains, please contact the SCO Registration Center.

Frequently Asked Questions

Finish

Copyright © 1996-1999 The Santa Cruz Operation, Inc.

Internet FastStart

All Rights Reserved. **Privacy Statement**

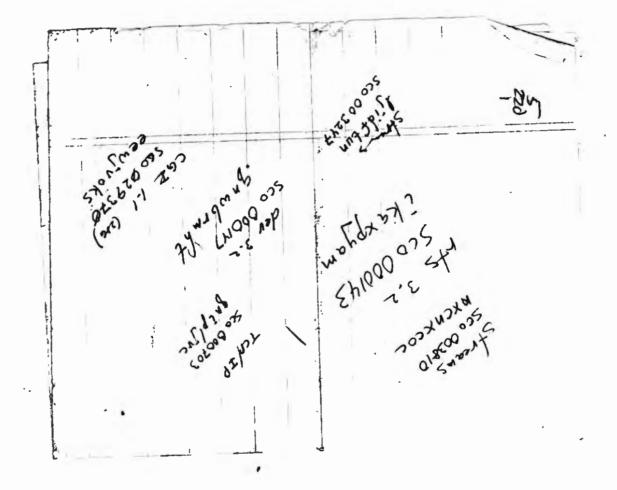
11 INTOXICATI MAXTOR 71626A 1-66B o dive lla 3158 cyl 16 Hos 05 3.2.4 Sa/Teic 63 500 \$28289 custaksg Uni 005892 khrplwel UNIX DOV SYS A BREATH OF FRESH Sco @15691 ctmjvoac UNS-LAND 96/ 3041 ITFYX 1-26E Juice Lond V2-SVOM Etterdaddonn 2A TCP 19 1.2.1 280016632 ijgbrepy 16.50 00 2 CUITH TCP/IP 1.2.1 ODWALLA 2ALØ12547 J ctyx 3.204.2 WMA 233007569 gugakupu 3500 COAST HWY 1, DRAWER O, DAVENPORT, + 1.2.1 Topp 24K006877 nnxliinnk OUNCAN 68Y 5392 sco 000788 chshhurr Xeny 7c1 27 1244 TEP IP (sport) 500 \$\$7180 kxalj vfe Tophus 2.1.1

This is what you have to enter for a Hayes 2400 baud modem for Xenix. Each command is followed by a $<\!cr\!>.$

AT&F	Load factory default settings
ATT	Tone Dialing
ATL1	Low Volume
AT&D2	On Hook when DTR drops
AT&C1	Carrier Detect tracks Carrier
ATS0=1	Auto-answer on first ring
ATEO	Dont echo commands
ATQ1	Quit mode. Don't echo OK.
AT&W	Store above in CMOS RAM

carcare

500 044111 Scwubkpg



Le Lense Sco 000 143 3.2.0 ika zpyam 50 045789 gocljuly dev · SCO 000147 Acet # 220903 gnwbraht . 1....... VOU 20-OSR3 Net serial gobfghqe Customer Q 1636 SCO DU1634 hlx cqwco 2CK011539 number bsp991002, bgrhutph Curt Cronin 5,204.2 2CB00064 agyjvaka actkey is bsp991002 Media Sco 012867 rts ghunxcem 103) 876gi Sco 026896 kvenxpgx 5050 der 500 026 505 +11. 101 nez fillho 22082 500 010473 han 0454 wsh rzdzs 40,0695 theybent 5 tet Sco 010969 15 aakubebu scoop 3788 reghthas #1069 TC //P 001200 600 soczdfli ~

.

DRIVE TYPE=19 =19

	• •	
/	467 cyl 16 HOS	FRANK TURNER
1/2	16 HÓS	638-3869
'X	32 SEC/THK	

`

Novit 2.2.2 Xervit 030492 50 Jubrzan ylwbrzan

SAT 2PM ' 125 MB THRE ARUE EGA MONO CARD S/N LIST UTIL THPES (120 AB) SPARE TAPES

INTOXICAT MAXTOR 7/626A 1-66B o dwella 3158 cyl 16 HOS 63 SE/TRIC os 3.2.4 SCO \$28289 custaksg Uni 005892 khrplws/ UNIX DOV SYS BREATH OF FRESH Sco @18691 etmjvoac ITFYXy D-26 UNS- BEE PEESEY Landv2-Svom Sterdered AD Snnn TCP 19 1.2.1 28001632 ijg Grapy ZEWITH < TCP/IP 1.2.1 ODWALLA 2ALØ12547 ctyx 3.204.2 WMA 20007569 gugakwpu DAVENPORT, 3500 COAST HWY 1, DRAWER O, 1-2.1- Tepip 24K006877 nnxliinnk. Olincha CEY 5392 TEP IP (sport 500 \$\$7150 kxalj v fe Kong Tel EP sco 000788 chshhurr Lophus 2.1-1 11ALL